Application: Lamad Academy Charter School

Gretchen Liga - gliga@csbm.com 2020-2021 Annual Report

Entry 1 School Info and Cover Page

Completed Aug 4 2021

Instructions

Required of ALL Charter Schools

Each Annual Report begins with a completed School Information and Cover Page. The information is collected in a survey format within Annual Report portal. When entering information in the portal, some of the following items may not appear, depending on your authorizer and/or your responses to related items.

Entry 1 School Information and Cover Page

(New schools that were not open for instruction for the 2020-2021 school year are not required to complete or submit an annual report this year).

Please be advised that you will need to complete this cover page (including signatures) <u>before</u> all of the other tasks assigned to you by your school's authorizer are visible on your task page. While completing this cover page task, please ensure that you select the correct authorizer (as of June 30, 2021) or you may not be assigned the correct tasks.

BASIC INFORMATION

a. SCHOOL NAME

(Select name from the drop down menu)

LAMAD ACADEMY CHARTER SCHOOL 331800861168

a1. Popular School Name
(No response)
b. CHARTER AUTHORIZER (As of June 30th, 2021)
Please select the correct authorizer as of June 30, 2021 or you may not be assigned the correct tasks.
SUNY BOARD OF TRUSTEES
c. DISTRICT / CSD OF LOCATION
CSD #18 - BROOKLYN
d. DATE OF INITIAL CHARTER
10/2018
e. DATE FIRST OPENED FOR INSTRUCTION
8/2020
h. SCHOOL WEB ADDRESS (URL)
www.lamadacademy.org/

program enrollment)						
125						
j. TOTAL STUDENT ENROLLMENT ON JUNE 30, 20	21 (exclude Pre-K program enrollment)					
69						
k. GRADES SERVED IN SCHOOL YEAR 2020-2021	(exclude Pre-K program students)					
Check all that apply						
Grades Served	6					
I1. DOES THE SCHOOL CONTRACT WITH A CHART ORGANIZATION?	TER OR EDUCATIONAL MANAGEMENT					
No						
FACILITIES INFORMATION						
m. FACILITIES						
Will the school maintain or operate multiple sites in 2021-2022?						
	No, just one site.					

i. TOTAL MAX APPROVED ENROLLMENT FOR THE 2020-2021 SCHOOL YEAR (exclude Pre-K

School Site 1 (Primary)

m1. SCHOOL SITES

Please provide information on Site 1 for the upcoming school year.

	Physical Address	Phone Number	District/CSD	Grades to be Served at Site for coming year (K-5, 6-9, etc.)	Receives Rental Assistance for Which Grades (If yes, enter the appropriate grades. If no, enter No).
Site 1	1060 Clarkson Ave, 4th Floor, Brooklyn, NY 11212	833-465-2623	NYC CSD 18	6-7	No

m1a. Please provide the contact information for Site 1.

	Name	Work Phone	Alternate Phone	Email Address
School Leader	Alfred Cockfield			
Operational Leader	Paschal Ikeji			
Compliance Contact	Alfred Cockfield			
Complaint Contact	Frederick Underwood			
DASA Coordinator	Frederick Underwood			
Phone Contact for After Hours Emergencies	Paschal Ikeji			

m1b. Is site 1 in public (co-located) space or in private space?

Co-located Space

m1c. Please list the terms of your current co-location.

Date school will leave current co- location	Is school working with NYCDOE to expand into current space?	If so, list year expansion will occur.	Is school working with NYCDOE to move to separate space?	If so, list the proposed space and year planned for move	School at Full Capacity at Site
Site 1	Yes	2022	No		No

IF LOCATED IN PRIVATE SPACE IN NYC OR IN DISTRICTS OUTSIDE NYC

m1d. Upload a current Certificate of Occupancy (COO) and the annual Fire Inspection Report for school site 1 if located in private space in NYC or located outside of NYC.

Certificate of Occupancy and Fire Inspection. Provide a copy of a current and non-expired certificate of occupancy (if outside NYC or in private space in NYC). For schools that are not in district space (NYC co-locations), provide a copy of a current and non-expired certificate of occupancy, and a copy of the current annual fire inspection results, which should be dated on or after July 1, 2021.

Site 1 Certificate of Occupancy (COO)

Site 1 Fire Inspection Report

CHARTER REVISIONS DURING THE 2020-2021 SCHOOL YEAR

n1. Were there any revisions to the school's charter during the 2020-2021 school year? (Please include approved or pending material and non-material charter revisions).

No

o. Has your school's Board of Trustee's approved a budget for the 2020-2021 FY?

Yes

ATTESTATIONS

p. Individual Primarily Responsible for Submitting the Annual Report.

Name	Alfred Cockfield
Position	Head of School
Phone/Extension	833-465-2623
Email	Al@lamadacademy.org

p. Our signatures (Executive Director/School Leader/Head of School and Board President) below attest that our school has reviewed, understands and will comply with the employee clearance and fingerprint requirements as outlined in Entry 10 and found in the NYSED CSO Fingerprint Clearance Oct 2019 Memo. Click YES to agree.

Responses Selected:


Yes

q. Our signatures (Executive Director/School Leader/Head of School and Board President) below attest that all of the information contained herein is truthful and accurate and that this charter school is in compliance with all aspects of its charter, and with all pertinent Federal, State, and local laws, regulations, and rules. We understand that if any information in any part of this report is found to have been deliberately misrepresented, that will constitute grounds for the revocation of our charter. Click YES to agree and then use the mouse on your PC or the stylus on your mobile device to sign your name).


Responses Selected:

Yes

Signature, Head of Charter School



Signature, President of the Board of Trustees



Date

Jul 29 2021



Entry 3 Accountability Plan Progress Reports

Completed Aug 16 2021

Instructions

SUNY-Authorized Charter Schools ONLY

SUNY-authorized charter schools must download an Accountability Plan Progress Report template at <u>Accountability Plan Progress Report template</u>. After completing, schools must upload the document into the SUNY Epicenter system by **August 16**, **2021**.

PLEASE NOTE: This is a required task, and it is marked optional for administrative purposes only.

Lamad 2020-21 APPR FINAL

Filename: Lamad 2020 21 APPR FINAL.pdf Size: 224.6 kB

Entry 4 - Audited Financial Statements

Completed Nov 1 2021

Required of ALL Charter Schools

ALL SUNY-authorized charter schools must upload the financial statements in .pdf format into the SUNY Epicenter system no later than **November 1, 2021.** SUNY CSI will forward to NYSED CSO.

ALL Regents, NYCDOE, and Buffalo BOE authorized charter schools must upload final, audited financial statements to the <u>Annual Report Portal</u> no later than **November 1, 2021**. Upload the independent auditor's report, any advisory and/or management letter, and the internal controls report as one submission, combined into a .PDF file, ensuring that security features such as password protection are turned off.

PLEASE NOTE: This is a required task, and it is marked optional for administrative purposes only.

Lamad Academy Charter School 6-30-2021 - FS final merged

Filename: Lamad Academy Charter School 6 30 2 TWeNSSe.pdf Size: 635.4 kB

Entry 4a - Audited Financial Report Template (SUNY)

Completed Nov 1 2021

Instructions - SUNY-Authorized Charter Schools ONLY

SUNY-authorized schools must download the Excel spreadsheet entitled "Audited Financial Report Template" at http://www.newyorkcharters.org/fiscal/. After completing, schools must upload the document into the SUNY Epicenter system by **November 1**.

PLEASE NOTE: This is a required task, and it is marked optional for administrative purposes only.

LAMAD SUNY Audited-Financial-Statement FY21

Filename: LAMAD SUNY Audited Financial State nHWoXQN.xlsx Size: 174.2 kB

Entry 4c - Additional Financial Documents

Incomplete Hidden from applicant

<u>Instructions - Regents, NYCDOE and Buffalo BOE authorized schools</u> must upload financial documents in this section by November 1, 2021. The items listed below should be uploaded, with an explanation if not applicable or available. For example, a "federal Single Audit was not required because the school did not expend federal funds of more than the \$750,000 Threshold."

- 1. Advisory and/or Management letter
- 2. Federal Single Audit
- 3. CSP Agreed-Upon Procedure Report
- 4. Evidence of Required Escrow Account for each school[1]
- 5. Corrective Action Plan for Audit Findings and Management Letter Recommendations

11 Note: For BOR schools chartered or renewed after the 2017-2018 school year, the escrow account per school is \$100,000.

PLEASE NOTE: This is a required task, and it is marked optional for administrative purposes only.

Entry 4d - Financial Services Contact Information

Incomplete Hidden from applicant

<u>Instructions:</u> Please enter the contact information for school staff, firms or other entities providing financial services to the education corporation by **November 1, 2021**.

Form for "Financial Services Contact Information"

1. School Based Fiscal Contact Information

School Based Fiscal	School Based Fiscal	School Based Fiscal
Contact Name	Contact Email	Contact Phone

2. Audit Firm Contact Information

School Audit	School Audit	School Audit	Years Working With
Contact Name	Contact Email	Contact Phone	This Audit Firm

3. If applicable, please provide contact information for the school's outsourced financial services firm.

Firm Name	Contact Person	Mailing Address	Email	Phone	Years With

Entry 5 - Fiscal Year 2021-2022 Budget

Completed Aug 4 2021

<u>Instructions - Regents, NYCDOE, and Buffalo BOE authorized charter schools</u> should upload a copy of the school's FY21 Budget using the 2021-2022 <u>Projected Annual Budget template</u> in the portal or from the Annual Report website **by November 1, 2021**.

The assumptions column should be completed for all revenue and expense items unless the item is self-explanatory. Where applicable, reference the page number or section in the application narrative that indicates the assumption being made. For instance, student enrollment would reference the applicable page number in Section I, C of the application narrative.

<u>Instructions - SUNY authorized charter schools</u> should download the <u>2021-2022 Budget and</u> <u>Quarterly Report Template</u> on the SUNY website or Epicenter and upload the completed template into the portal **by November 1, 2021**.

PLEASE NOTE: This is a required task, and it is marked optional for administrative purposes only.

LAMAD 2021-22-Budget-and-Quarterly-Report-Template

Filename: LAMAD 2021 22 Budget and Quarterly 7XhMayg.xlsx Size: 511.1 kB

Entry 6 - Board of Trustees Disclosure of Financial Interest Form

Completed Aug 4 2021

Required of ALL Charter Schools by August 2

Each member of the charter school's Board of Trustees who served on a charter school education corporation governing one or more charter schools for any period during the 2020-2021 school year must complete a signed:

- Regents, NYCDOE, and Buffalo BOE Authorized Schools: Disclosure of Financial Interest Form
- SUNY- Authorized Charter Schools: <u>SUNY Trustee Financial Disclosure Form</u>

All completed forms must be collected and uploaded in .PDF format for each individual member. If a trustee is not able or available to complete the form by the deadline, the education corporation is responsible for doing so on behalf of the trustee. (Forms completed from past years will not be accepted).

Trustees serving on an education corporation that governs more than one school are not required to complete a separate disclosure for each school governed by the **education** corporation. In the Disclosure of Financial Interest Form, trustees must disclose information relevant to any of the schools served by the

governing education corporation. Note: Docusign is accepted.

N

Filename: N. Turner Disclosure Form signed.pdf Size: 1.4 MB

 \mathbf{G}

Filename: G. Mayers Disclosure Form signed.pdf Size: 449.6 kB

 \mathbf{B}

Filename: B. Cockfield Disclosure Form signed.pdf Size: 849.3 kB

 \mathbf{R}

Filename: R. Dorancy Disclosure Form signed.pdf Size: 825.1 kB

<u>K</u>

Filename: K. Halperin Disclosure Form signed.pdf Size: 2.3 MB

 $\underline{\mathbf{A}}$

Filename: A. Brijadder Disclosure Form signed.pdf Size: 767.9 kB

 $\mathbf{\underline{E}}$

Filename: E. Keller Disclosure Form signed.pdf Size: 748.3 kB

 $\mathbf{\underline{A}}$

Filename: A. Frempong Boadu Disclosure Form signed.pdf Size: 307.5 kB

<u>K</u>

Filename: K. McDavid Disclosure Form signed.pdf Size: 4.0 MB

Entry 7 BOT Membership Table

Completed Aug 6 2021

Instructions

Required of All charter schools

ALL charter schools or education corporations governing multiple schools must complete the Board of Trustees Membership Table within the online portal. Please be sure to include and identify parents who are members of the Board of Trustees and indicate whether parents are voting or non-voting members.

Entry 7 BOT Table

1. SUNY-AUTHORIZED charter schools are required to provide information for VOTING Trustees only.

2. REGENTS, NYCDOE, and BUFFALO BOE-AUTHORIZED charter schools are required to provide information for all --VOTING and NON-VOTING-- trustees.

1. 2020-2021 Board Member Information (Enter info for each BOT member)

	Trustee Name	Trustee Email Address	Position on the Board	Commit tee Affiliatio ns	Voting Member Per By- Laws (Y/N)	Number of Terms Served	Start Date of Current Term (MM/DD /YYYY)	End Date of Current Term (MM/DD /YYYY)	Board Meeting s Attende d During 2020- 2021
1	Rubain J. Dorancy		Chair	Executiv e, Finance, Policy	Yes	1	10/30/2 018	10/30/2 021	6
2	Nicole S. Turner		Trustee/ Member	Educati on	Yes	1	10/30/2 018	10/30/2 021	5 or less
3	Kwesi McDavid		Trustee/ Member	Educati on	Yes	1	10/30/2 018	10/30/2 021	5 or less
4	Kenneth J. Halperin		Secretar y	Finance, Executiv e, Policy	Yes	1	10/30/2 018	10/30/2 021	5 or less
5	Ericka Keller		Vice Chair	Executiv e	Yes	1	10/30/2 018	10/30/2 021	5 or less
	Reveren								

6	d Alfred Cockfiel d	Oth	ier	N/A	No	1	10/30/2 018	10/30/2 021	7
7	Barbara Cockfiel d		stee/ mber	Executiv e, Educati on	Yes	1	10/30/2 018	10/30/2 021	6
8	Adrian Brijadde r	Trea r	asure	Finance	Yes	1	10/30/2 018	10/30/2 021	6
9	Abenaa Frempo ng- Boadu		stee/ mber	Educati on	Yes	1	10/30/2 018	10/30/2 021	6

1a. Are there more than 9 members of the Board of Trustees?

Yes			

1b. Current Board Member Information

	Trustee	Trustee	Position	Commit	Voting	Number	Start	End	Board
	Name	Email	on the	tee	Member	of Terms	Date of	Date of	Meeting
		Address	Board	Affiliatio	Per By-	Served	Current	Current	S
				ns	Laws		Term	Term	Attende
					(Y/N)		(MM/DD	(MM/DD	d
							/YYYY)	/YYYY)	During
									2020-
									2021
10	Gregori o Mayers		Trustee/ Member	Policy, Finance, Executiv e	Yes	1	10/30/2 018	10/30/2 021	8
11									
12									
13									
14									
15									

1c. Are there more than 15 members of the Board of Trustees?

No			

2. INFORMATION ABOUT MEMBERS OF THE BOARD OF TRUSTEES

- 1. SUNY-AUTHORIZED charter schools provide response relative to VOTING Trustees only.
- 2. REGENTS, NYCDOE, and BUFFALO BOE-AUTHORIZED charter schools provide a response relative to all trustees.

a. Total Number of BOT Members on June 30, 2021	9
b.Total Number of Members Added During 2020- 2021	0
c. Total Number of Members who Departed during 2020-2021	0
d.Total Number of members, as set in Bylaws, Resolution or Minutes	15

3. Number of Board meetings held during 2020-2021

8

4. Number of Board meetings scheduled for 2021-2022

12

Thank you.

Entry 8 Board Meeting Minutes

Incomplete Hidden from applicant

Instructions - Required of Regents, NYCDOE, and Buffalo BOE Authorized Schools ONLY

Schools must upload a complete set of monthly board meeting minutes (July 2020-June 2021), which should match the number of meetings held during the 2020-2021 school year, as indicated in the above table. The minutes provided must be the final version approved by the school's Board of Trustees and may be uploaded individually or as one single combined file. Board meeting minutes must be submitted by August 2, 2021.

Entry 9 Enrollment & Retention

Completed Aug 4 2021

Instructions for submitting Enrollment and Retention Efforts

ALL charter schools must complete this section. Describe the good faith efforts the charter school has made in 2020-2021 toward meeting targets to attract and retain the enrollment of Students with Disabilities (SWDs), English Language Learners (ELLs), and students who are economically disadvantaged. In addition, describe the school's plans for meeting or making progress toward meeting its enrollment and retention targets in 2021-2022.

Entry 9 Enrollment and Retention of Special Populations

Instructions for Reporting Enrollment and Retention Strategies

Describe the efforts the charter school has made in 2020-2021 toward meeting targets to attract and retain enrollment of students with disabilities, English language learners, and students who are economically disadvantaged. In addition, describe the school's plans for meeting or making progress toward meeting its enrollment and retention targets in 2021-2022.

Recruitment/Attraction Efforts Toward Meeting Targets

Describe Recruitment Efforts in 2020-2021	Describe Recruitment Plans in 2021-2022
In 2020-21, 83.8% of our students were economically disadvantaged, as measured by eligibility for Free and Reduced Price Lunch. To recruit these students, Lamad used the following strategies: • Placed ads in local newspapers, including those targeted for Latino, West African, and	In 2021-22, Lamad will continue to focus its efforts to recruit economically disadvantaged students through similar strategies implemented in 2020-21. With our first year of operation completed, we intend to seek the support of parents, especially those from

Economically Disadvantaged	Carribean populations in CSDs 18, 17, and 23 • Placed ad on Brooklyn 1 channel • Flyers and distribute materials throughout community, including housing projects, houses of worship, public libraries • Hosted family information sessions	economically disadvantaged backgrounds, to be volunteer Ambassadors for the school. These Ambassadors will provide connections to additional community organizations and housing developments to further awareness of the school.
English Language Learners	In our first year of operation, Lamad did not have any ELL students in 2020-21. We implemented measures to recruit student applicants who are English Language Learners including translated promotional and informational materials in Spanish and Creole. We also ensured that we have Creole and Spanish-speaking translators available at all recruitment events, including family information sessions.	In 2021-22, Lamad will continue to undertake all measures to recruit ELL students and will provide translation services in Spanish and Creole for all promotional and informational materials and events. In addition, we will seek to develop partnerships with community-based organizations in our target neighborhoods that serve high populations of non-English speaking families.
Students with Disabilities	Lamad began building relationships with elementary schools that have high enrollment of students with disabilities to build awareness of our school's special education programming. In 2020-21, our SWD percentage was 28%.	In 2021-22, Lamad will continue to focus its efforts to recruit economically disadvantaged students through similar strategies implemented in 2020-21. With our first year of operation completed, we intend to seek the support of parents, especially those of students with disabilities, to be volunteer Ambassadors for the school.

Retention Efforts Toward Meeting Targets

Describe Retention Efforts in 2020-2021	Describe Retention Plans in 2021-2022

Economically Disadvantaged	To retain Economically Disadvantaged students, Lamad ensured supports including a reading specialist, small class sizes with co-teachers, a summer bridge program, daily intervention blocks, and a Saturday Academy. During the pandemic, we also ensured that all students were able to equitably access remote learning by offering devices and internet access to all families who needed them. We also fostered strong parent engagement through ongoing communication between school and home.	Given the school's high retention of Economically Disadvantaged students, the school will implement the same strategies in the 2021-22 school year. We have a process for continued program assessment that will allow us to measure the efficacy of our instructional strategies and targeted interventions.
English Language Learners	Although Lamad did not have any ELL students in 2020-21, we have intensive instructional support for ELL students when they are enrolled. We have one ESL teacher and one reading specialist. The ESL teacher will provide push-in direct instruction with sheltered intstructional techniques and pull out small group instruction.	We will continue to budget for and be operationally prepared to deliver our ELL programming. Lamad intends to provide supports to parents with translation services and multilingual staff.
Students with Disabilities	To retain Students with Disabilities, Lamad ensured direct and continual support for those students. We employ a special education teacher at each grade level, and with our co-teaching model supports a collaborative team teaching, inclusive setting. In addition to the support embedded within each gradel level, our Director of Support Services worked closely with the Committee on Special Education to coordinate support services.	We will continue to make services available to students and implement the same strategies in the 2021-22 school year. We have a process for continued program assessment that will allow us to measure the efficacy of our instructional strategies and targeted interventions.

Entry 10 - Teacher and Administrator Attrition

Completed Aug 4 2021

Form for "Entry 10 - Teacher and Administrator Attrition" Revised to Employee Fingerprint Requirements Attestation

A. TEACH System - Employee Clearance

Charter schools must ensure that all prospective employees[1] receive clearance through the NYSED Office of School Personnel Review and Accountability (OSPRA) prior to employment. This includes paraprofessionals and other school personnel that are provided or assigned by the district of location, or related/contracted service providers. After an employee has been cleared, schools are required to maintain proof of such clearance in the file of each employee. For the safety of all students, charter schools must take immediate steps to terminate the employment of individuals who have been denied clearance. Once the employees have been terminated, the school must terminate the request for clearance in the TEACH system.

In the Annual Report, charter schools are asked to confirm that all employees have been cleared through the NYSED TEACH system; and, if denied clearance, confirm that the individual or employee has been removed from the TEACH system, and is <u>not</u> employed by the school.

[1] Employees that must be cleared include, but are not limited to, teachers, administrative staff, janitors, security personnel and cafeteria workers, and other staff who are present when children are in the school building. This includes paraprofessionals and other school personnel that are provided or assigned by the district of location, as well as related/contracted service providers. See NYSED memorandum dated October 1, 2019 at

http://www.p12.nysed.gov/psc/aboutcharterschools/lawsandregs/EmployeeFingerprintOct19.pdf or visit the NYSED website at: http://www.highered.nysed.gov/tsei/ospra/fingerprintingcharts.html for more information regarding who must be fingerprinted. Also see, 8 NYCRR §87.2.

B. Emergency Conditional Clearances

Charter schools are **strongly discouraged** from using the emergency conditional clearance provisions for prospective employees. This is because the school must simultaneously request clearance through NYSED TEACH, and the school's emergency conditional clearance of the employee terminates <u>automatically</u> once the school receives notification from NYSED regarding the clearance request. Status notification is provided for all prospective employees through the NYSED TEACH portal within 48 hours after the clearance request is submitted. Therefore, at most, a school's emergency conditional clearance will be valid for only 48 hours after approval by the board.

Schools are not permitted to renew or in any way re-establish a prospective employee's emergency conditional clearance after status notification is sent by NYSED through the TEACH portal.

Schools are asked to attest that they have reviewed and understand these requirements. More information can be found in the memo at

http://www.p12.nysed.gov/psc/aboutcharterschools/lawsandregs/EmployeeFingerprintOct19.pdf.

Attestation

Responses Selected:

I hereby attest that the school has reviewed, understands, and will comply with these requirements.

Entry 11 Percent of Uncertified Teachers

Incomplete Hidden from applicant

Instructions

Required of Regents, NYCDOE, and Buffalo BOE Authorized Charter Schools ONLY

The table below reflects the information collected through the online portal for compliance with New York State Education Law 2854(3)(a-1) for teaching staff qualifications. Uncertified teachers are those not certified pursuant to the State Certification Requirements established by the NYSED Commissioner of Education.

Enter the relevant full-time equivalent (FTE) count of teachers in each column. For example, a school with 20 full-time teachers and 5 half-time teachers would have an FTE count of 22.5.

Entry 11 Uncertified Teachers

School Name:

Instructions for Reporting Percent of Uncertified Teachers

Required of Regents, NYCDOE, and Buffalo BOE Authorized Charter Schools

The table below reflects the information collected through the online portal for compliance with New York State Education Law 2854(3)(a-1) for teaching staff qualifications. Uncertified teachers are those not certified pursuant to the State Certification Requirements established by the NYSED Commissioner of Education. Enter the relevant full-time equivalent (FTE) count of teachers in each column. For example, a school with 20 full-time teachers and 5 half-time teachers would have an FTE count of 22.5.

If more than one line applies to a teacher, please include in only one FTE uncertified category. Please do not include paraprofessionals, such as teacher aides.

CATEGORY A. 30% OR 5 UNCERTIFIED TEACHERS WHICHEVER IS LESS

	FTE Count
i. FTE count of uncertified teacher with at least three years of elementary, middle or secondary classroom teaching experience (as of June 30, 2021)	
ii. FTE count of uncertified teachers who are tenured or tenure track college faculty (as of June 30, 2021)	
iii. FTE count of uncertified teachers with two years of Teach for America experience (as of June 30, 2021)	
iv. FTE count of uncertified teachers with exceptional business, professional, artistic, athletic, or military experience (as June 30, 2021)	
Total Category A: 5 or 30% whichever is less	0

CATEGORY B. PLUS FIVE UNCERTIFIED TEACHERS IN MATHEMATICS, SCIENCE, COMPUTER SCIENCE, TECHNOLOGY OR CAREER AND TECHNICAL EDUCATION.

	FTE Count
i. FTE count of uncertified teacher with at least three years of elementary, middle or secondary classroom teaching experience (as of June 30, 2021)	
ii. FTE count of uncertified teachers who are tenured or tenure track college faculty (as of June 30, 2021)	
iii. FTE count of uncertified teachers with two years of Teach for America experience (as of June 30, 2021)	
iv. FTE count of uncertified teachers with exceptional business, professional, artistic, athletic, or military experience (as June 30, 2021)	
Total Category B: not to exceed 5	0

CATEGORY C: PLUS 5 ADDITIONAL UNCERTIFIED TEACHERS

	FTE Count
i. FTE count of uncertified teacher with at least three years of elementary, middle or secondary classroom teaching experience (as of June 30, 2021)	
ii. FTE count of uncertified teachers who are tenured or tenure track college faculty (as of June 30, 2021)	
iii. FTE count of uncertified teachers with two years of Teach for America experience (as of June 30, 2021)	
iv. FTE count of uncertified teachers with exceptional business, professional, artistic, athletic, or military experience (as June 30, 2021)	
Total Category C: not to exceed 5	0

CATEGORY D: TOTAL FTE COUNT OF **UNCATEGORIZED**, **UNCERTIFIED** TEACHERS

(Include teachers who do not fit in one of these categories or if did fit would exceed the numerical limits for that category)

	FTE Count
Total Category D	

CATEGORY E: TOTAL FTE COUNT OF <u>CERTIFIED</u> TEACHERS

	FTE Count
Total Category E	

CATEGORY F: TOTAL FTE COUNT OF ALL TEACHERS

Please do not include paraprofessionals, such as teacher aides.

	FTE Count
Total Category F	



Thank you.

Entry 12 Organization Chart

Incomplete Hidden from applicant

Instructions

Required of Regents, NYCDOE, and Buffalo BOE Authorized Charter Schools ONLY

Upload the 2020-2021 **Organization Chart.** The organization chart should include position titles and reporting relationships. Employee names should not appear on the chart

Entry 13 School Calendar

Completed Aug 4 2021

Instructions for submitting School Calendar

Required of ALL Charter Schools

Given these uncertain and changing times, charter schools may or may not have a school calendar ready to upload by the submission deadline this year of August 2, 2021. If the charter school has a tentative calendar based on available information and guidance at the time, please submit with the August 2nd submission. Charter schools will be able to upload an updated school calendar into the portal at any time but no later than **September 15, 2021**.

School calendars must meet the <u>minimum instructional requirements</u> as required of other public schools "... unless the school's charter requires more instructional time than is required under the regulations."

Board of Regents-authorized charter schools are required to submit school calendars that clearly indicate the start and end date of the instructional year AND the number of instructional hours and/or instructional days for each month.

PLEASE NOTE: This is a required task, and it is marked optional for administrative purposes only.

2021 LACS Calendar

Filename: 2021 LACS Calendar.pdf Size: 622.1 kB

Entry 14 Links to Critical Documents on School Website

Completed Aug 6 2021

Instructions

Required of Regents, NYCDOE, and Buffalo BOE Authorized Charter Schools ONLY

By law, each charter school is required to maintain certain notices and policies listed on its website. Please insert the link from the school's website for each of the items:

- 1. Most recently filed Annual Report (i.e., 2019-2020 Annual Report);
- 2. Most recent board meeting notice, documents to be discussed at the meeting (if any), and webcast of Board meetings (if held virtually per Governor's Executive Order);
- 3. Link to New York State School Report Card;
- 4. Lottery Notice announcing date of lottery;
- 5. Authorizer-approved DASA Policy;
- 6. District-wide safety plan and Authorizer-approved Discipline Policy (as per August 29, 2019 Emergency Response Plan Memo);
- 7. Authorizer-approved FOIL Policy; and
- 8. Subject matter list of FOIL records.
- 9. Link to School Reopening Plan

Form for Entry 14 Links to Critical Documents on School Website

School Name: Lamad Academy Charter School

Required of ALL Charter Schools noting that SUNY-authorized charter schools are not required to submit item 5: Authorizer-approved DASA policy

By law, each charter school is required to maintain certain notices and policies listed on its website. Please insert the link from the school's website for each of the items:

	Link to Documents
1. Most Recent Annual Report (i.e., 2019-20)	https://www.lamadacademy.org/
2. Most recent board meeting notice, documents to be discussed at the meeting (if any)	https://www.lamadacademy.org/ourteam
2a. Webcast of Board Meetings (per Governor's Executive Order)	https://www.lamadacademy.org/ourteam
3. Link to NYS School Report Card	https://www.lamadacademy.org/
4. Lottery Notice announcing date of lottery	https://www.lamadacademy.org/events/lamad- school-lottery
5. Authorizer-approved DASA Policy (For Regents, NYCDOE, and Buffalo BOE Authorized Charter Schools ONLY);	
6. District-wide Safety Plan	https://e4107acc-b31f-41c3-86a1- 6b9c7358a673.filesusr.com/ugd/59e263 3932f90c 4fdf45dda5b57e0b036ce25f.pdf
6a. Authorizer-Approved Discipline Policy (as per August 29, 2019 Emergency Response Plan Memo)	https://83b71054-8b98-4f96-b53a- 7a43a3c2fefa.usrfiles.com/ugd/83b710 3edf7ccd6 46b4fd88f0a4c1696da70de.pdf
7. Authorizer-Approved FOIL Policy	https://www.lamadacademy.org/foil
8. Subject matter list of FOIL records	https://e4107acc-b31f-41c3-86a1- 6b9c7358a673.filesusr.com/ugd/7a3d0c_e8a18c00 af534ea8b833c81ca7fe72f6.pdf



Thank you.

Entry 15 Staff Roster

Incomplete Hidden from applicant

INSTRUCTIONS

Required of Regents-Authorized Charter Schools ONLY

Please click on the MS Excel Staff Roster Template and provide the following information for ANY and ALL instructional and non-instructional employees.

- •Full name for any and all employees
- •TEACH IDs for any and all employees
- •Using the drop down menu, select a role/position (or the best fit) for each employee in the charter school. (Please provide additional information to the Notes Section of the Staff Roster Template as necessary)
- •Date of hire and employment start dates
- Number of years each employee has had in their respective professions
- •Number of years each employee has had in their current role in the charter school
- Using the drop down menu, select the correct explanation as to why a teacher is teaching outside of their certification area.



Transmittal Form Annual Financial Statement Audit Report

for SUNY Authorized Charter Schools

Charter School Name:	Lamad Academy Charter School	,		
Audit Period:	Planning Year + 2020-21	•		
Prior Period:	N/A			
Report Due Date:	Monday, November 1, 2021			
School Fiscal Contact Name:	Alfred Cockfield			
School Fiscal Contact Email:				
School Fiscal Contact Phone:				
School Audit Firm Name:	NCheng LLP			
School Audit Contact Name:	Miaoling Lin			
School Audit Contact Email:				
School Audit Contact Phone:				

SUNY CHARTER SCHOOLS INSTITUTE - Reporting Requirements:

Online Portal: https://my.epicenternow.org/

Required 8 Items:

- 1) The independent auditor's report on financial statements and notes;
- 2) Excel template file with appropriate sheets completed: Financial Position, Statement of Activities, Cash Flow and Functional Expenses worksheets; and
- 3) Reports on internal controls over financial reporting and on compliance.

And, if applicable:

The additional items listed below should be included if applicable. Please explain the reason(s) if the items are not included. Examples might include: a written management letter was not issued; the school did not expend federal funds in excess of the Single Audit Threshold of \$750,000; the management letter response will be submitted by the following date (should be no later than 30 days from the submission of the report); etc. If not applicable enter "N/A."

20		If not included, state the reason(s) below. Or, if not applicable fill in "N/A"):
4)	Management Letter	
5)	Management Letter Response	N/A
6)	Form 990; or Extension Form 8868	Attached
7)	Federal Single Audit/ Uniform Guidance in 2 CFR Part 200, Subpart F	N/A
8)	Corrective Action Plan	N/A

LAMAD ACADEMY CHARTER SCHOOL Statement of Financial Position as of June 30, 2021

<u>ASSETS</u>		Planning Year + 2020-21	N/A
CURRENT ASSETS Cash and cash equivalents Grants and contracts receivable Accounts receivables		\$ 226,674 79,851	\$ - - -
Prepaid expenses Contributions and other receivables	TOTAL CURRENT ASSETS	32,344 338,869	
PROPERTY, BUILDING AND EQUIPMENT, net		841,861	-
OTHER ASSETS		25,001	-
	TOTAL ASSETS	1,205,731	<u> </u>
LIABILITIES AND NET	ASSETS .		
CURRENT LIABILITIES Accounts payable and accrued expenses Accrued payroll and benefits Deferred Revenue Current maturities of long-term debt Short Term Debt - Bonds, Notes Payable Other		\$ 151,183 56,435 - - -	\$ - - - -
	TOTAL CURRENT LIABILITIES	207,618	-
LONG-TERM LIABILITIES Deferred Rent All other long-term debt and notes payable, net	current maturities TOTAL LONG-TERM LIABILITIES	569,617 569,617	- - -
	TOTAL LIABILITIES	777,235	
NET ASSETS Without Donor Restrictions		365,593	_
With Donor Ristrictions		62,903	-
	TOTAL NET ASSETS	428,496	-
	TOTAL LIABILITIES AND NET		
	ASSETS	1,205,731	<u> </u>

CK - Should be zero

Statement of Activities as of June 30, 2021

	W	Planning Year + 2020-21 Without Donor With Donor				N/A		
		estrictions		Restrictions		Total		Total
REVENUE, GAINS AND OTHER SUPPORT								
Public School District								
Resident Student Enrollment	\$	1,097,170	\$	-	\$	1,097,170	\$	
Students with disabilities	•	267,724		-		267,724	·	
Grants and Contracts		- ,				,		
State and local		8,990		-		8,990		
Federal - Title and IDEA		963,919		_		963,919		
Federal - Other		-		_		-		
Other		_		_		_		
NYC DoE Rental Assistance		_		_		_		
Food Service/Child Nutrition Program		_		_		_		
TOTAL REVENUE, GAINS AND OTHER SUPPORT		2,337,803		-		2,337,803		
EXPENSES								
Program Services								
Regular Education	\$	1,294,284	\$	-	\$	1,294,284	\$	
Special Education		555,589		-		555,589		
Other Programs		-		-		-		
Total Program Services		1,849,873		-		1,849,873		
Management and general		573,517		-		573,517		
Fundraising		5,656				5,656		
TOTAL OPERATING EXPENSES		2,429,046		-		2,429,046		
SURPLUS / (DEFICIT) FROM SCHOOL OPERATIONS		(91,243)		-		(91,243)		
SUPPORT AND OTHER REVENUE								
Contributions								
Foundations	\$	150,000	\$	345,000	\$	495,000	\$	
Individuals	-	3,355	-	-	-	3,355		
Corporations		21,349		-		21,349		
Fundraising		-		-		-		
Interest income		35		-		35		
Miscellaneous income		-		-		-		
Net assets released from restriction		282,097		(282,097)		-		
TOTAL SUPPORT AND OTHER REVENUE		456,836		62,903		519,739		
CHANGE IN NET ASSETS		365,593		62,903		428,496		
		223,333		,505		2, .23		
NET ASSETS BEGINNING OF YEAR		-		-		-		
PRIOR YEAR/PERIOD ADJUSTMENTS		-						
NET ASSETS END OF YEAR	\$	365,593	¢	62,903	ċ	428,496	\$	

LAMAD ACADEMY CHARTER SCHOOL Statement of Cash Flows as of June 30, 2021

Plannin	ng Year + 2020-21	N/A
\$	428,496	\$
•	-	
	-	-
	-	-
	164,644	-
	(79,851)	-
	-	-
	-	-
	(32,344)	-
	151,183	-
	· -	-
	56,435	-
	- -	-
	-	-
	-	-
	-	-
	-	-
	-	-
\$	688,563	\$
	(1,006,505)	-
	(25,001)	-
\$	(1,031,506)	\$ -
	-	-
	569,617	-
\$	569,617	\$ -
\$	226,674	\$ -
	-	-
\$	226,674	\$ -
	\$ \$ \$	\$ 688,563 \$ (1,006,505) (25,001) \$ (1,031,506)

LAMAD ACADEMY CHARTER SCHOOL Statement of Functional Expenses as of June 30, 2021

			Planning Year + 2020-21							
			Program	Services		Sup	porting Services			
	No of Dockland					M	anagement and			
	No. of Positions	Regular Education Sp	ecial Education	Other Education	Total	Fund-raising	General	Total	Total	
Personnel Services Costs		\$ \$		\$	\$	\$ \$	\$		\$	\$
Administrative Staff Personnel	6.00	443,746	253,853	-	697,599	3,700	250,942	254,642	952,241	-
Instructional Personnel	7.50	362,639	93,984	-	456,623	-	-	-	456,623	-
Non-Instructional Personnel	-	-	-	-	-	-	-	-	-	-
Total Salaries and Staff	13.50	806,385	347,837	-	1,154,222	3,700	250,942	254,642	1,408,864	-
Fringe Benefits & Payroll Taxes		108,874	47,200	-	156,074	524	35,553	36,077	192,151	-
Retirement		-	-	-	-	-	-	-	-	-
Management Company Fees		-	-	-	-	-	-	-	-	-
Legal Service		-	-	-	-	-	-	-	-	-
Accounting / Audit Services		-	-	-	-	-	-	-	-	-
Other Purchased / Professional / Consu	Iting Services	37,254	16,151	-	53,405	179	197,934	198,113	251,518	-
Building and Land Rent / Lease / Facility	Finance Interest	-	-	-	-	-	-	-	-	-
Repairs & Maintenance		-	-	-	-	-	-	-	-	-
Insurance		13,240	5,740	-	18,980	64	4,324	4,388	23,368	-
Utilities		2,252	976	-	3,228	11	4,375	4,386	7,614	-
Supplies / Materials		22,928	8,881	-	31,809	-	-	-	31,809	-
Equipment / Furnishings		12,349	5,354	-	17,703	59	4,033	4,092	21,795	-
Staff Development		7,196	3,120	-	10,316	35	2,350	2,385	12,701	-
Marketing / Recruitment		90,847	37,540	-	128,387	245	16,620	16,865	145,252	-
Technology		54,139	23,471	-	77,610	261	17,679	17,940	95,550	-
Food Service		- -	- -	-	- -	-	- -	- -	- -	-
Student Services		18,714	7,249	-	25,963	-	-	-	25,963	-
Office Expense		26,818	11,628	-	38,446	129	8,757	8,886	47,332	-
Depreciation		93,288	40,443	-	133,731	449	30,464	30,913	164,644	-
OTHER		-	- -	-	- -	-	486	486	486	-
Total Expenses		\$ 1,294,284 \$	555,590	\$ -	\$ 1,849,874	\$ 5,656 \$	573,517 \$	579,173	\$ 2,429,047	\$ -



GENERAL INSTRUCTIONS FOR ANNUAL BUDGET/QUARTERLY REPORT

TEMPLATE TABS

1- GRAY tab contains the Instructions

Instructions	Provides description of tabs and input requirements.
Funding by District	Charter School Tuition Rates

2- BLUE tabs require input of information

LUE tabs require input of information	
1.) Name of School	>Select school name from list.
	>Enter contact information.
2.) Enrollment	Enter enrollment information for Annual Budget (& Revisions) and Quarterly
	Actuals. Includes:
	>Enrollment by Grade
	>Enrollment by District
3.) Staffing Plan	Enter staffing plan information for Annual Budget (& Revisions) and
	Quarterly Actuals. Includes:
	>Full Time Equivalent (FTE), by Position Category, By Quarter
	>"Prior Year" column may <u>initially</u> be completed based upon preliminary
	data, and <u>subsequently</u> adjusted with Annual Audited data when the
	Quarter 2 Actuals are being submitted.
4.) Yearly Budget	Enter Yearly Budget information. Includes:
	>"Prior Year" column may <u>initially</u> be completed based upon preliminary
	data, and <u>subsequently</u> adjusted with Annual Audited data when the
	Quarter 2 Actuals are being submitted. (Note: Quarterly Revenue allocation
	may be set)
	>Budgeted Enrollment data and Per Pupil Revenue for the current year are
	populated based upon input on tab "2.) Enrollment."
	>Budgeted FTE for current year is populated based upon input on tab "3.)
	Staffing Plan."
	>All other sources of revenue
	>All expenses
	>Budget Revisions, as necessary and approved by the school's Board of
	Directors, should be submitted when submitting Quarterly Actuals.
5.) Balance Sheet	Enter Balance Sheet information for EdCorps. Separate schools merged into
	a primary EdCorp should NOT use this tab.
	>"Prior Year" column may be <u>initially</u> completed based upon preliminary
	data, and <u>subsequently</u> adjusted with Annual Audited data when the
	Quarter 2 Actuals are being submitted.
6.) Quarterly Report	Enter Actual Quarterly Report information . Includes:
	>Actual Enrollment data and Per Pupil Revenue for the current year are
	populated based upon input on tab "2.) Enrollment."
	>Actual FTE for current year is populated based upon input on tab
	"3.) Staffing Plan."
	>All other sources of revenue
	>All expenses
7.) Annual Report Requirement	Complete when submitting Actual Quarter 4.

CELL COLORS & GUIDANCE COMMENTS

= Enter information into the light BLUE shaded cells.	
= Cells labeled in ORANGE containe guidance regarding the input of information.	
= Cells containing RED triangles in the upper right corner contain "guidance comments" on that particular line item. Please	e
"mouse-over" the triangle to reveal each comment.	

Charter Funding Alphabetical By NYS School District
* (Sum of Charter School Basic Tuition and Supplemental Basic Tuition)



ANNUAL BUDGET & QUARTERLY REPORT TEMPLATE

Lamad Academy Charter School

SCHOOL

Ī	Name:	Lamad Academy Charter School
ı	Maille.	Lamad Academy Charter School

CONTACT INFORMATION

Contact Name:	Alfred Cockfield
Contact Title:	Executive Director
Contact Email:	
Contact Phone:	

REPORT PERIOD

Current Academic Year:	2021-22
Prior Academic Year:	2020-21

LAMAD ACADEMY CHARTER SCHOOL 2021-22

						ENROLL	MENT BY G	RADES					
GRADES	К	1	2	3	4	5	6	7	8	9	10	11	12
INITIAL BUDGETED ENROLLMENT							75	75					
TOTAL ENROLLMENT = 150										•			

TOTAL ENROLLMENT =	150						•		•					
							ENROLI	MENT BY D	ISTRICT					
		PRIOR YEAR			TOTAL D		L BUDGET	QUARTER			т		UARTERLY S/ENROLLMEI	NT
		ACTUAL	QUAI	RTER 1	QUA	RTER 2	QUAI	RTER 3	QUAF	RTER 4	QUARTER 1	QUARTER 2	QUARTER 3	QUARTER 4
			Original	Revised	Original	Revised	Original	Revised	Original	Revised	Actual	Actual	Actual	Actual
NUMBER OF SCHOOL D	DISTRICTS ENROLLED:	0	1	0	1	0	1	0	1	0	0	0	0	0
NUMBER OF STUDENTS	S ENROLLED:	0	150	0	150	0	150	0	150	0	0	0	0	0
					ted on tabs 2, 3	and 4.	L BUDGET	D buuget colul	mns for the affe	ecteu				
		PRIOR YEAR				ENROLLMEN'	T BY QUARTER	R			ACT	UAL ENROLLM	IENT BY QUAF	RTER
		2020-21		RTER 1		RTER 2		RTER 3		RTER 4	QUARTER 1	QUARTER 2	QUARTER 3	QUARTER 4
			Original	Revised	Original	Revised	Original	Revised	Original	Revised				
		Actual	Budgeted	Budgeted	Budgeted	Budgeted	Budgeted	Budgeted	Budgeted	Budgeted	Actual	Actual	Actual	Actual
PRIMARY/OTHER	DISTRICT NAME(S)	Enrollment	Enrollment	Enrollment	Enrollment	Enrollment	Enrollment	Enrollment	Enrollment	Enrollment	Enrollment	Enrollment	Enrollment	Enrollment
1 PRIMARY District	NYC CHANCELLOR'S OFFICE		150		150		150		150					
2 SECONDARY District	(Select from drop-down list) →													

		PRIOR YEAR
		2020-21
PRIMARY/OTHER	DISTRICT NAME(S)	Actual Enrollment

	ANNUAL BUDGET ENROLLMENT BY QUARTER												
QUAR	TER 1	QUAR	TER 2	QUAR	TER 3	QUAR	TER 4						
Original	Revised	Original	Revised	Original	Revised	Original	Revised						
Budgeted	Budgeted	Budgeted	Budgeted	Budgeted	Budgeted	Budgeted	Budgeted						
Enrollment	Enrollment	Enrollment	Enrollment	Enrollment	Enrollment	Enrollment	Enrollment						
•	·					·							

ACT	UAL ENROLLM	IENT BY QUAR	RTER
QUARTER 1	QUARTER 2	QUARTER 3	QUARTER 4
Actual Enrollment	Actual Enrollment	Actual Enrollment	Actual Enrollment

LAMAD ACADEMY CHARTER SCHOOL 2021-22

STAFFING PLAN - FULL TIME EQUIVALENT ("FTE") *NOTE: Enter the number of FTE positions *NOTE: If there are NO budget revisions at the time of quarterly submittal leave the 'REVISED' Column(s) COMPLETELY BLANK. *NOTE: Each quarter, the actual FTE should be input. *NOTE: State the assumptions that are being If budget revisions ARE made, the entire "REVISED" budget columns for the affected quarter(s) must be completed on tabs 2, 3 and 4. made for personnel FTE levels. in the "blue" cells. ADMINISTRATIVE PERSONNEL FTE PRIOR YEAR ANNUAL BUDGETED FTE **ACTUAL QUARTERLY FTE Description of Assumptions** 2020-21 Q1 Q4 Q1 Q2 Q3 Q4 Q2 Q3 ACTUAL Original Original Original Revised Revised Original Revised Revised Actual Actual Actual Actual Executive Management 1.0 1.0 1.0 1.0 Instructional Management 2.0 2.0 2.0 2.0 Deans, Directors & Coordinators 2.0 2.0 2.0 2.0 CFO / Director of Finance Operation / Business Manager 1.0 1.0 1.0 1.0 Administrative Staff 3.0 3.0 3.0 3.0 TOTAL ADMINISTRATIVE STAFF 0.0 0.0 9.0 0.0 9.0 0.0 0.0 0.0 0.0 0.0 0.0 9.0 9.0 INSTRUCTIONAL PERSONNEL FTE PRIOR YEAR ANNUAL BUDGETED FTE **ACTUAL QUARTERLY FTE Description of Assumptions** 2020-21 Q2 Q4 Q1 Q2 Q3 Q4 Q1 Q3 **ACTUAL** Original Revised Original Revised Original Revised Original Revised Actual Actual Actual Actual Teachers - Regular 10.0 10.0 10.0 10.0 Teachers - SPED 3.0 3.0 3.0 3.0 Substitute Teachers Teaching Assistants 4.0 4.0 4.0 4.0 Specialty Teachers 3.0 3.0 3.0 3.0 1.0 1.0 1.0 Aides 1.0 2.0 Therapists & Counselors 2.0 2.0 2.0 Other TOTAL INSTRUCTIONAL 0.0 23.0 0.0 23.0 0.0 23.0 0.0 23.0 0.0 0.0 0.0 0.0 0.0 NON-INSTRUCTIONAL PERSONNEL FTE PRIOR YEAR ANNUAL BUDGETED FTE **ACTUAL QUARTERLY FTE Description of Assumptions** 2020-21 Q1 Q2 Q3 Q4 **ACTUAL** Original Revised Original Revised Original Revised Original Revised Actual Actual Actual Actual Nurse Librarian Custodian Security Other TOTAL NON-INSTRUCTIONAL 0.0 0.0 0.0 0.0 0.0 0.0 0.0 0.0 0.0 0.0 0.0 0.0 0.0

0.0

32.0

0.0

0.0

0.0

0.0

0.0

TOTAL PERSONNEL SERVICE FTE

0.0

32.0

0.0

32.0

0.0

32.0

						LA		EMY CHARTI / Operating 2021-22						
Total Revenue		-	936,440	-	-	970,839	6.5	-	955,539		-	968,139		-
Total Expenses		-	776,119	-	-	950,910	-	-	896,018	-	(=	1,192,255	-	-
Net Income		-	160,322	-	-	19,929	:-	-	59,520	-	-	(224,117)	-	(-
Actual Student Enrollment		-1	150	=	= ,	150	5.7	1.5	150	-	15	150		-
		Prior Year Actual	1st Q	uarter - 7/1 -	9/30	2nd Q	uarter - 10/1 -	- 12/31	3rd (Quarter - 1/1 -	3/31	4th (Quarter - 4/1 -	6/30
		2020-21			150		150				15C)		ā 5	
		Revenue Per Pupil	Original Budget	Revised Budget	Variance	Original Budget	Revised Budget	Variance	Original Budget	Revised Budget	Variance	Original Budget	Revised Budget	Variance
REVENUE REVENUES FROM STATE SOURCES	2021-22	Allocate Per Pupil Revenue by Quarter						time of quarterly budget columns						
Per Pupil Revenue	Per Pupil Rate	PPR %/Qtr->	25.0%	25.0%		25.0%	25.0%		25.0%	25.0%	3311	25.0%	25.0%	
NYC CHANCELLOR'S OFFICE	16,844	FFK 70/QU->	631,650	23.070	-	631,650	23.070	-	631,650	23.0%	-	631,650	25.070	-
-	-		-	10.	-	-		-	-	-		-	-	-
-	- 25		-	-	-	(2)	-	12	-	-	12	-	-	-
-	-		-	1-	-	-	-		-		(=)	-	-	-
-	-		-	-	-			-	-	_	-	-	-	-
-	<u> </u>		-	-	-	-	-	1-	-	-	(=)	-	-	-
	-		-	12	-		-	-		-			-	(E)
			-	-	-	-	-		-	-	-		-	
-	_		-	-	-	-	-	-	-	-	0=0	-	-	
-			-	-	-		-		-	-	-	-	-	_
-	-		-	1-	-		-	-	-	-	(-	-	-	-
-	-		-		-		-	1.5	-	-	15.	-	-	.70
-	-		-	-	-	-	-	-	-	-	=	-	-	-
- ALL OTHER School Districts: (Weighted Avg)	-		-	-	-			-	-	-	-	-	-	-
TOTAL Per Pupil Revenue (Weighted Average Per	-			-		5.5	-	_	-		-			
Pupil Funding)	16,844		631,650	-	-	631,650	-	-	631,650	-	1-	631,650	-	-
Special Education Revenue			91,348		-	91,348			91,348		-	91,348		_
Grants														
Stimulus	80.00				-			1.5			15.			-
DYCD (Department of Youth and Community Develo	pment)				-			-			-			-
Other NYC DoE Rental Assistance					-			-			-			-
Other			-		_			-			:=			-
TOTAL REVENUE FROM STATE SOURCES		_	722,998	_		722,998	120	12	722,998	_		722,998		_
REVENUE FROM FEDERAL FUNDING			722,330	l		722,330			722,330			722,330		
IDEA Special Needs			-		-	15,300		-	-					-
Title I			7,500		-	22,500		-	22,500		1=.	22,500		-
Title Funding - Other			2,049		=	6,148		- 3	6,148			6,148		=
School Food Service (Free Lunch)			(*)		-	2		-	2		(-	-		-
Grants Charter School Program (CSP) Planning & Implement	tation					-		1			930			9500
Other	COLOT		199,558		-	199,558		-	199,558		-	199,558		
Other			-		-	-			-		-	-		
TOTAL REVENUE FROM FEDERAL SOURCES		-	209,107		-	243,505	-	-	228,205	-	-	228,205	-	-
									-					
LOCAL and OTHER REVENUE														
Contributions and Donations			-		-	-			-		15.	7.		.50
Fundraising Erate Reimbursement			4 220		-	4 220		-	4 220		-	4 220		-
Erate Reimbursement Earnings on Investments			4,320		-	4,320		-	4,320		-	4,320		-
Interest Income			15		-	15		-	15		-	15		-
Food Service (Income from meals)			-		-	-		1-	-		-	-		-
Text Book			745		-	-			-		12	12,600		-
OTHER			1-1		-	-		-	-		-	1-		-
TOTAL REVENUE FROM LOCAL and OTHER SOURCES		-	4,335	1-	-	4,335	-	-	4,335	=	-	16,935	-	-
TOTAL REVENUE		-	936,440	55		970,839	150	1.5	955,539		154	968,139		-

						LA		EMY CHART / Operating 2021-22						
Total Revenue		-	936,440	-	-	970,839		1-	955,539		1-1	968,139	-	1-
Total Expenses		-	776,119	-	-	950,910	1-	-	896,018	-	-	1,192,255	-	ı
Net Income		-	160,322	-	-	19,929	::=:	-	59,520	-	C=	(224,117)	-	1 0
Actual Student Enrollment		-	150	=	= ,	150	676		150	150	-	150	-	i e
		Prior Year Actual	1st C	uarter - 7/1 -	9/30	2nd Q	uarter - 10/1 -	- 12/31	3rd C	Quarter - 1/1 -	3/31	4th (Quarter - 4/1 -	- 6/30
		2020-21												
		Revenue Per	Original	Revised		Original	Revised		Original	Revised		Original	Revised	
		Pupil	Budget	Budget	Variance	Budget	Budget	Variance	Budget	Budget	Variance	Budget	Budget	Variance
EXPENSES	Avg. No. of													
ADMINISTRATIVE STAFF PERSONNEL COSTS	Positions													
Executive Management	1.00	*	46,250		_	46,250		-	46,250			46,250		1 .
Instructional Management	2.00		72,115		-	65,385		-	72,115		-	65,385		
Deans, Directors & Coordinators	2.00		58,750		-	58,750		-	58,750		-	58,750		
CFO / Director of Finance	-		-		-	-		-	-			-		
Operation / Business Manager	1.00		26,923		-	23,077		-	26,923		120	23,077		-
Administrative Staff	3.00		38,750		-	38,750		-	38,750		-	38,750		-
TOTAL ADMINISTRATIVE STAFF	9.00	-	242,788	-	-	232,212	-	-	242,788	·=	-	232,212	-	1
INSTRUCTIONAL PERSONNEL COSTS														
Teachers - Regular	10.00		84,808		-	197,885		-	169,615		-	282,692		-
Teachers - SPED	3.00		25,962		-	60,577			51,923			86,538		
Substitute Teachers	-		-		-	120		-	-		~	<u>=</u>		-
Teaching Assistants	4.00		18,462		-	43,077		-	36,923		-	61,538		
Specialty Teachers	3.00		20,769		=	48,461		-	41,538		-	69,231		-
Aides	1.00		6,923		-	16,154		-	13,846		-	23,077		
Therapists & Counselors Other	2.00		13,846 2,500		-	32,308 7,500		1.0	27,692 7,500		. .	46,154 7,500		-
TOTAL INSTRUCTIONAL	23.00	_	173,269	<u> </u>		405,962			349,038	2	-	576,731		
			2/0/200			1.00,002			0.10,000	35	100.0	575,752		
NON-INSTRUCTIONAL PERSONNEL COSTS														
Nurse	-				-			-						-
Librarian	-	<u>.</u>			-			-			-			-
Custodian	-				-			1.50						
Security	-				-			-			-			
Other								-						ļ
TOTAL NON-INSTRUCTIONAL		-	:-	-	-	-	-	-	-	-	-	-	-	
SUBTOTAL PERSONNEL SERVICE COSTS	32.00	-	416,058	-	-	638,173	-	-	591,827	-	-	808,942	-	
PAYROLL TAXES AND BENEFITS														
Payroll Taxes			31,637		_	48,247		-	44,701		(E)	63,223		3
Fringe / Employee Benefits			49,369		-	49,369		7-	49,369		1-1	49,369		
Retirement / Pension			8,592			8,592		-	8,592			8,592		
TOTAL PAYROLL TAXES AND BENEFITS			89,598	5.5	-	106,207	150		102,662		100	121,184	-	-
TOTAL PERSONNEL SERVICE COSTS	32.00	-	505,656	-	-	744,381	-	-	694,489			930,126	-	
CONTRACTED SERVICES														
Accounting / Audit			22,500			22,500			22,500			42,500		
Legal			120		-	201		12	-		-	-		
Management Company Fee			:=(-	-		-	-			1-0		
Nurse Services			-					1.5	-		157	-		
Food Service / School Lunch			-		=	-		-	=		120	-2		
Payroll Services			5,200		-	5,200		7-	5,200		(=)	5,200		
Special Ed Services			-		-	-		-	-		-			
Titlement Services (i.e. Title I)			22,500		-	5,000		-	-		-	3,000		
Other Purchased / Professional / Consulting			1,000		-	3,000		1-	3,000			3,000		-
TOTAL CONTRACTED SERVICES			51,200	1.5	-	35,700	-	-	30,700	-	(- .)	53,700	-	

First Firs						IA	MAD ACAD	EMY CHART	FR SCHOOL					
Cold Revenue														
Prior Year Actual 150 15							Buaget		Pian					
Triangular Common Tria								2021-22						
Method M	Total Revenue	-1	936,440	-	-	970,839	1.5	i.e.	955,539	15.		968,139	1=1	-
Method M	Total Expenses	-	776,119	=	-	950,910	-	-	896,018	-	-	1,192,255	-	-
School OPERATIONS	Net Income		20.00 CO	_	-			-		-	C#	ALL SALES CONTRACTOR OF THE SA	-	(=
Personal P	Actual Student Enrollment	-		=	-		55			150	-	And the second s	.746	-
Personal P		Duian Vaan Astual	1-+ 0		0/20	2-40		12/21	2-40		2/21	4+h C)	c /20
Revenue Per Public Budget Budget Budget Budget Budget Budget Budget Variance Budget			1st C	luarter - //I -	9/30	Zna Q	uarter - 10/1 -	- 12/31	Sra Q	uarter - 1/1 -	3/31	4tn C	luarter - 4/1 -	6/30
SCHOOL OPERATIONS SCHOOL OPERATIONS SCHOOL OPERATIONS SUBJECT 199018 & Materials S									_					
SCHOOL OPERATIONS Search Expenses -		AND SALES SELECTION FOR				C. C								
Board Expenses		Pupil	Budget	Budget	Variance	Budget	Budget	Variance	Budget	Budget	Variance	Budget	Budget	Variance
Classrom / Tenching Supplies & Materials 3,750 417 4	SCHOOL OPERATIONS													
Special of Supplies & Materials	Board Expenses				-	#.		1.5			1.5	-		
Special Ed Supplies & Materials	Classroom / Teaching Supplies & Materials		14,063		-	1,562		120	1,562		720	1,563		120
Supplies & Materials other			3,750		-	417			417			417		-
Equipment / Furniture	Textbooks / Workbooks		22,500		-	2,500		1.50	2,500		150	12,730		354
Telsphone Telsphone Telsphone Telsphone Telsphone Telsphone Telsphone Telsphone Telsphone Student Testing & Assessment Telsphone Telspho			14		-	=:		F-2	=		(2)	4		-
Technology 16,950 16,950 16,950 19,320	Equipment / Furniture		1,500		-	1,500		-	1,500		(-)	1,500		-
1,800 200 - 200 - 200 - 200 - 1,50	Telephone		2,600		-	2,600		-	2,600		-	2,600		-
Field Trips	Technology		16,950		-	16,950		-	16,950		6=6	19,320		-
Transportation (student) Student Services - other	Student Testing & Assessment		1,800		-	200		1.5	200		15	200		-
Student Services - other 28,000 - 24,000 - 24,000 - 49,000 - 000	Field Trips		500		-	1,500		12	1,500		120	1,500		-
13,125 3,1	Transportation (student)				-	-			-		(-)	:-		-
Staff Development					-						150			
Staff Recruitment 3,750 3,750 - 3,750					-			-			E			-
12,500 1					-			-			(= .)			-
1,000 3,000 - 3,000					-	-		-			-			-
Travel (Staff) Continue Con					-			-			(=)			-
Continue					-			-				-		-
Other TOTAL SCHOOL OPERATIONS			250		-	250		12	250		12	250		
TOTAL SCHOOL OPERATIONS - 134,788 - 86,354 86,354 - 123,954	52 × 500 × 5		-		-	-		-	-		-	. :-		
FACILITY OPERATION & MAINTENANCE Insurance	Other													
Insurance 10,790 - 10,790	TOTAL SCHOOL OPERATIONS	-	134,788		-	86,354			86,354	-		123,954	□ .	-
Janitorial	FACILITY OPERATION & MAINTENANCE													
Janitorial	Insurance		10,790			10,790	i	1.5	10,790			10,790		-
Building and Land Rent / Lease / Facility Finance Interest Repairs & Maintenance Equipment / Furniture Security Utilities TOTAL EXPENSES Logical Part of the facility Finance Interest			-		-	20		-	=		-	<u>=</u>		-
Equipment / Furniture Security Utilities TOTAL FACILITY OPERATION & MAINTENANCE DEPRECIATION & AMORTIZATION COVID-19 / CONTINGENCY DEFERED RENT TOTAL EXPENSES - 776,119 950,910 896,018			-		-)		-	-		-	-		-
Equipment / Furniture Security Utilities TOTAL FACILITY OPERATION & MAINTENANCE DEPRECIATION & AMORTIZATION COVID-19 / CONTINGENCY DEFERED RENT TOTAL EXPENSES - 776,119 950,910 896,018	Repairs & Maintenance		2,500		-	2,500		-	2,500		-	2,500		-
Security	Equipment / Furniture		-		-	-		-	=		(=)	12		-
Utilities			1.0		-			-	-			-		-
TOTAL FACILITY OPERATION & MAINTENANCE - 13,290			723		-	27		-	-		120	-2		_
COVID-19 / CONTINGENCY DEFERRED RENT - 9,578 - 9,578 - 9,578 - 9,578 - 9,578 - 9,578 9,578		-	13,290		-	13,290			13,290	-	-	13,290	-	-
COVID-19 / CONTINGENCY DEFERRED RENT - 9,578 - 9,578 - 9,578 - 9,578 - 9,578 - 9,578 9,578	DEDDECIATION & AMORTIZATION		61 600			61.600			61 600			61.600		
DEFERRED RENT TOTAL EXPENSES - 776,119 950,910 896,018 1,192,255					-			92			90			-
TOTAL EXPENSES - 776,119 950,910 896,018 1,192,255			5,376			-		-	5,376			5,376		
100 333 FO 530 F	TOTAL EXPENSES		776,119	E	-	950,910	-	-	896,018	-	-	1,192,255	H	-
	NET INCOME	<u> </u>	100 222			10.030			F0 F30			/224 1171		

					LA	MAD ACAD	EMY CHART	ER SCHOOL						
					Budget / Operating Plan									
							2021-22							
Total Revenue	-	936,440	-	-	970,839	-		955,539		(-	968,139	:=0		
Total Expenses	-	776,119	-	-	950,910	-		896,018	(=)	-	1,192,255	-		
Net Income	-	160,322	-		19,929		-	59,520	-		(224,117)	-		
Actual Student Enrollment	-	150	=	= ,	150	-	-	150	-	-	150	-		
	Prior Year Actual	1st C	Quarter - 7/1 -	9/30	2nd Q	uarter - 10/1 -	12/31	3rd (Quarter - 1/1 -	3/31	4th (Quarter - 4/1 -	6/30	
	2020-21									1801				
	Revenue Per	Original	Revised		Original	Revised		Original	Revised		Original	Revised		
	Pupil	Budget	Budget	Variance	Budget	Budget	Variance	Budget	Budget	Variance	Budget	Budget	Variance	
			-775		V-10	197-4004		V-10-40	7,67		24 TV/4			
ENROLLMENT - *School Districts Are Linked To Above Entries*														
Number of Districts:	_	1	-	-	1	i=		1	-	(- .)	1	-		
NYC CHANCELLOR'S OFFICE	-	150	-	8	150	12	-	150	-	-	150	-		
-	-	:-	-	-	1-	(=	1-	-	-1	(=)	-	-		
-	-		=	-	-			-	-	-	-	-	2	
₩	-	-	-	-	~	-	12	-	=0	-		-	-	
-		-	-	-	-			-	-	-	-		,	
	-		-	-	-	-	1.50	-			-	=		
-		-	-	-	-	-	-	-	-	-		-		
		_	-				<u> </u>	_		-	-	-		
					-		-	-	-	-				
							-		-			-		
	_	-	_		-	-	12	-				_		
<u>-</u>	-	-	-	-	-	-	(-	-	-	-	-	-		
-	-	-	-	-	-	-		_	-	-	-	_		
*.	-	-	-	-	-	-	re-	-	-	-	-	-		
ALL OTHER School Districts: (Weighted Avg)	-	1-	-	-	150	1	-	-	10-1	-	-	(-)		
TOTAL ENROLLMENT		150			150			150			150			
			<u> </u>											
REVENUE PER PUPIL		6,243	<u> </u>		6,472		-	6,370		-	6,454			
EXPENSES PER PUPIL		5,174	<u>-</u>	-	6,339			5,973	15		7,948		-	

		l				DEMY CHARTE	CK SCHOOL
		l	Budget	/ Operatin	g Plan		
						2021-22	
Total Revenue		3,830,956	3,830,956	-	3,830,956	3,830,956	
Total Expenses		3,815,302	3,815,302	-	(3,815,302)	(3,815,302)	
Net Income		15,654	15,654	-	15,654	15,654	
Actual Student Enrollment							
					•		
			Total Year		VARI	ANCE	
					Original	Revised	
		Original	Revised			Budget vs. PY	DESCRIPTION OF ASSUMPTIONS
		Budget	Budget	Variance	Budget	Budget	
	-						
EVENUE							
REVENUES FROM STATE SOURCES	2021-22						
Per Pupil Revenue	Per Pupil Rate						
	phi and the second seco	2 520 000	2 520 000		2 520 000	2 520 000	
NYC CHANCELLOR'S OFFICE	16,844	2,526,600	2,526,600		2,526,600	2,526,600	
-		-	-	-	-		
	-	-	-	-	-		
-	-	-	-	-	-	-	
the state of the s			-	-	-	-	
-1	-	-	-	-	-	-	
-	-		-	-	-	-	
X	IH.	-	-	-	-	-	
-	1-		-	-	-	1-	
- 2	-		- 1	-	-	_	
2	_		-			-	
_	-	-			-		
			-		_		
	15				-	_	
-		-	-		-	-	
- 		-	-	-	-	-	
ALL OTHER School Districts: (Weighted Avg)	<u>-</u>	(3)		-	-	-	
TOTAL Per Pupil Revenue (Weighted Average Per	16,844	2,526,600	2,526,600	_	2,526,600	2,526,600	
Pupil Funding)	10,011	2,525,666	110000000000000000000000000000000000000			NA CHARLES CONTROL	
Special Education Revenue		365,393	365,393	-	365,393	365,393	
Grants							
Stimulus			-	-	-	-	
DYCD (Department of Youth and Community Deve	lopment)		- [-	-	-	
Other		-	-	-	-	-	
NYC DoE Rental Assistance		-	-	_	-	-	
Other		- 1	-	-	-		
TOTAL REVENUE FROM STATE SOURCES		2,891,993	2,891,993	_	2,891,993	2,891,993	
. S // E NEVEROE I NOW STATE SOUNCES		2,031,333	2,001,000		2,031,333	2,031,333	
REVENUE FROM FEDERAL FUNDING							
IDEA Special Needs		15,300	15,300	911	15,300	15,300	
Title I		75,000	75,000		75,000	75,000	
				-			
Title Funding - Other		20,492	20,492	-	20,492	20,492	
School Food Service (Free Lunch)			-	-	•		
Grants	2 (22)	<u> </u>	-				
Charter School Program (CSP) Planning & Impleme	entation	-	-	-	-	-	
Other		798,231	798,231	-	798,231	798,231	
Other				_			
TOTAL REVENUE FROM FEDERAL SOURCES		909,023	909,023	-	909,023	909,023	
LOCAL and OTHER REVENUE							
Contributions and Donations		-	_ [-	_		
Fundraising			-	-	-		
Erate Reimbursement		17,280	17,280	-	17,280	17,280	
Earnings on Investments		17,200	17,200		17,200	17,200	
				-		-	
Interest Income		60	60		60	60	
Food Service (Income from meals)					12.00		
Text Book		12,600	12,600	-	12,600	12,600	
OTHER				-	-	-	
TOTAL REVENUE FROM LOCAL and OTHER SOURCES		29,940	29,940	-	29,940	29,940	
OTAL REVENUE		3,830,956	3,830,956	_	3,830,956	3,830,956	

				Į.	AMAD ACA	DEMY CHAR	TER SCHOOL
			Budget	/ Operatin	g Plan	1	
						2021-22	
Fotal Revenue		3,830,956	3,830,956		3,830,956	3,830,956	
Total Expenses		10240 50		-	n n	24.5	
Net Income		3,815,302 15,654	3,815,302 15,654	-	(3,815,302) 15,654	(3,815,302) 15,654	
Actual Student Enrollment		13,034	15,054		15,054	15,054	
				1		·	
			Total Year		VARI	ANCE	
					Original	Revised	
		Original	Revised		Budget vs. PY	S. S. C. S. C.	DESCRIPTION OF ASSUMPTIONS
		Budget	Budget	Variance	Budget	Budget	
XPENSES							
	Avg. No. of						
ADMINISTRATIVE STAFF PERSONNEL COSTS	Positions						
Executive Management	1.00	185,000	185,000		(185,000)	(185,000)	
Instructional Management	2.00	275,000	275,000	-	(275,000)	(275,000)	
Deans, Directors & Coordinators	2.00	235,000	235,000	-	(235,000)	(235,000)	
CFO / Director of Finance Operation / Business Manager	1.00	100,000	100,000		(100,000)	(100,000)	
Administrative Staff	3.00	100,000 155,000	155,000	-	(100,000) (155,000)	(155,000)	
TOTAL ADMINISTRATIVE STAFF	9.00	950,000	950,000		(950,000)		
	2.00	220,000	,500		(227,000)	(220,000)	
INSTRUCTIONAL PERSONNEL COSTS							
Teachers - Regular	10.00	735,000	735,000		(735,000)	(735,000)	
Teachers - SPED	3.00	225,000	225,000	-	(225,000)	(225,000)	
Substitute Teachers Teaching Assistants	4.00	160,000	160,000	-	(160,000)	(160,000)	
Specialty Teachers	3.00	180,000	180,000		(180,000)	(180,000)	
Aides	1.00	60,000	60,000	-	(60,000)	(60,000)	
Therapists & Counselors	2.00	120,000	120,000	-	(120,000)	(120,000)	
Other		25,000	25,000	=	(25,000)	(25,000)	
TOTAL INSTRUCTIONAL	23.00	1,505,000	1,505,000		(1,505,000)	(1,505,000)	
NON-INSTRUCTIONAL PERSONNEL COSTS							
Nurse	-	-	-	-	-	-	
Librarian	-	_	-		-	-	
Custodian	-	-	-	-	-	-	
Security	-	-	-	-	-	-	
Other	<u> </u>		-	-			
TOTAL NON-INSTRUCTIONAL	-	-	-	-	-	-	
SUBTOTAL PERSONNEL SERVICE COSTS	32.00	2,455,000	2,455,000	-	(2,455,000)	(2,455,000)	
SOUTH LEGOWINE SERVICE COSTS	32.00	2,433,000	2,433,000		(2,433,000)	(2,433,000)	
PAYROLL TAXES AND BENEFITS							
Payroll Taxes		187,808	187,808	-	(187,808)	(187,808)	
Fringe / Employee Benefits		197,477	197,477	-	(197,477)	(197,477)	
Retirement / Pension		34,367	34,367	-	(34,367)	(34,367)	
TOTAL PAYROLL TAXES AND BENEFITS	l	419,652	419,652		(419,652)	(419,652)	
TOTAL PERSONNEL SERVICE COSTS	32.00	2,874,652	2,874,652	-	(2,874,652)	(2,874,652)	
CONTRACTED SERVICES							
Accounting / Audit		110,000	110,000	-	(110,000)	(110,000)	
Legal		-	-	-		12	
Management Company Fee			-	-	-		
Nurse Services		-	=				
Food Service / School Lunch		- 20.000	- 20.000	-	/20.000\	(20,000)	
Payroll Services Special Ed Services		20,800	20,800		(20,800)	(20,800)	
Titlement Services (i.e. Title I)		30,500	30,500		(30,500)	(30,500)	
Other Purchased / Professional / Consulting		10,000	10,000	-	(10,000)	(10,000)	
TOTAL CONTRACTED SERVICES		171,300	171,300		(171,300)	-	

LAMAD ACADEMY CHARTER SCHOOL **Budget / Operating Plan** 2021-22 3,830,956 Total Revenue 3,830,956 3,830,956 3,830,956 Total Expenses 3,815,302 3,815,302 (3,815,302) (3,815,302)Net Income 15,654 15,654 15,654 15,654 **Actual Student Enrollment Total Year** VARIANCE Original Revised Original Revised Budget vs. PY Budget vs. PY **Budget** Budget Variance Budget **Budget** SCHOOL OPERATIONS **Board Expenses** 18,750 (18,750)18,750 (18,750)Classroom / Teaching Supplies & Materials Special Ed Supplies & Materials 5,000 5,000 (5,000)(5,000)Textbooks / Workbooks 40,230 40,230 (40,230)(40,230)Supplies & Materials other Equipment / Furniture 6,000 6,000 (6,000)(6,000)Telephone 10,400 10,400 (10,400)(10,400)Technology 70,170 70,170 (70,170)(70,170)2,400 2,400 (2,400)(2,400)Student Testing & Assessment 5,000 5,000 (5,000)Field Trips (5,000)Transportation (student) 125,000 (125,000)(125,000)Student Services - other 125,000 Office Expense 22,500 22,500 (22,500)(22,500)Staff Development (22,500)22,500 22,500 (22,500)Staff Recruitment 15,000 15,000 (15,000)(15,000)50,000 50,000 Student Recruitment / Marketing (50,000)(50,000)School Meals / Lunch 10,000 10,000 (10,000)(10,000)Travel (Staff) 1,000 1,000 (1,000)(1,000)Fundraising 27,500 27,500 (27,500)(27,500)Other 431,450 431,450 (431,450)(431,450)TOTAL SCHOOL OPERATIONS **FACILITY OPERATION & MAINTENANCE** 43,159 43,159 (43,159)(43, 159)Insurance **Janitorial** Building and Land Rent / Lease / Facility Finance Interest Repairs & Maintenance 10,000 10,000 (10,000)(10,000)**Equipment / Furniture** Security Utilities TOTAL FACILITY OPERATION & MAINTENANCE 53,159 53,159 (53,159)(53,159)**DEPRECIATION & AMORTIZATION** 246,432 246,432 (246,432)(246,432)COVID-19 / CONTINGENCY 38,310 38,310 (38,310)(38,310)**DEFERRED RENT** TOTAL EXPENSES 3,815,302 3,815,302 (3,815,302) (3,815,302)

DESCRIPTION OF ASSUMPTIONS

15,654

15,654

NET INCOME

15,654

15,654

			Į.	LAMAD ACAI	DEMY CHAR	TER SCHOOL
		Budget	/ Operatin	g Plan	1	
					2021-22	
Total Revenue	3,830,956	3,830,956	-	3,830,956	3,830,956	
Total Expenses	3,815,302	3,815,302	-	(3,815,302)	(3,815,302)	
Net Income	15,654	15,654	-	15,654	15,654	
Actual Student Enrollment				1 1		
		Total Year		VARI	ANCE	
		Total Teal		l	Revised	
	Original	Revised		Original Budget vs. PY		DESCRIPTION OF ASSUMPTIONS
	Budget	Budget	Variance	Budget	Budget vs. P1	DESCRIPTIONS
ENROLLMENT - *School Districts Are Linked To Above Entries*						
Number of Districts:						
NYC CHANCELLOR'S OFFICE						
-						
-						
-						
-						
-						
-						
					- 1	
					- 1	
-					- 1	
					- 1	
-					- 1	
ALL OTHER School Districts: (Weighted Avg)					- 1	
TOTAL ENROLLMENT					- 1	
					- 1	
REVENUE PER PUPIL					- 1	
					- 1	
EXPENSES PER PUPIL					- 1	

	I				LA	MAD ACADI	EMY CHART	ER SCHOOL						
					6-6.S		/ Operating							
							2021-22	i idii						
							2021-22							
Total Revenue	-	936,440	-	- 1	970,839		-	955,539		-	968,139			3,830,956
Total Expenses		776,119	_	-	950,910	-	-	896,018	6-1		1,192,255	1-0		3,815,302
Net Income		160,322	_		19,929	0=	-	59,520		1-	(224,117)			15,654
Actual Student Enrollment	-	150	-	-	150	1.5	-	150	100	-	150	-	·	
	Prior Year Actual	1st C	uarter - 7/1 -	9/30	2nd Q	uarter - 10/1 -	12/31	3rd O	uarter - 1/1 - 3	3/31	4th C	Quarter - 4/1 -	6/30	
	2020-21				-	1.5								
	Revenue Per	Original	Revised		Original	Revised		Original	Revised		Original	Revised		Original
	Pupil	Budget	Budget	Variance	Budget	Budget	Variance	Budget	Budget	Variance	Budget	Budget	Variance	Budget
CASH FLOW ADJUSTMENTS	The state of the s	C. 199503	MORE CO.	3.0					edella.			* \$170.5	54	
OPERATING ACTIVITIES {enter descriptions below }														
Example - Add Back Depreciation	-	61,608	-	-	61,608	-	-	61,608	3 -	11-	61,608	(a)	-	246,432
Other	-		-	-	-	0.7	-	: - .(-		-	-	(a)	-
Total Operating Activities	-	61,608	-	-	61,608	-	-	61,608	-	=	61,608	**	-	246,432
INVESTMENT ACTIVITIES {enter descriptions below }				-	-									
Example - Subtract Property and Equipment Expenditures		(38,800)	i e	-	(38,800)	€	-	(38,800)	-	€	(38,800)	<u> </u>	=	(155,200)
Other	-	≈ -	-	-	-	7. =	-	(=)	:=:		-	:	-	-1
Total Investment Activities	-	(38,800)	=		(38,800)		=	(38,800)	-		(38,800)	, ,		(155,200)
FINANCING ACTIVITIES {enter descriptions below }														
Example - Add Expected Proceeds from a Loan or Line of Credit	-	-	-	-	-	1-	-	-	-	-	-	-	-	-
Other		5.		-	(.	0.75	-	27.1	5	1.5		<u></u>	=	-
Total Financing Activities	-	-	-	-	-	-	-	-	-	-	-	-	9=	-
Total Cash Flow Adjustments		22,808	-	-	22,808	1.5	<u>.</u>	22,808	-	-	22,808		15.	91,232
					-							,		
NET INCOME	-	183,130	-		42,737	8.5	-	82,328	-	-	(201,309)	18.	=	106,886
Beginning Cash Balance	-	-	-	-	183,130	-	-	225,866	-	-	308,194	-	-	-
ENDING CASH BALANCE	-1	183,130	2	-	225,866	Tu I		308,194	-	12	106,886			106,886

	LAMAD ACADEMY CHARTER SCHOOL									
	Budget	/ Operatin	g Plan							
				2021-22						
Fotal Revenue	3 930 056		2 020 056	2 920 056						
	3,830,956	-	3,830,956	3,830,956						
Total Expenses	3,815,302	-	(3,815,302)							
Net Income	15,654	-	15,654	15,654						
Actual Student Enrollment			l ,							
	Total Year		VARIA	ANCE						
			Original	Revised						
	Revised		Budget vs. PY	Budget vs. PY	DESCRIPTION OF ASSUMPTIONS					
	Budget	Variance	Budget	Budget						
ASH FLOW ADJUSTMENTS										
OPERATING ACTIVITIES {enter descriptions below }										
Example - Add Back Depreciation	246,432	-	246,432	246,432						
Other	-		-	15						
Total Operating Activities	246,432	-	246,432	246,432						
INVESTMENT ACTIVITIES {enter descriptions below }	(155.200)	87.0	(155 200)	(155, 200)						
Example - Subtract Property and Equipment Expenditures Other	(155,200)		(155,200)	(155,200)						
Total Investment Activities	(155,200)		(155,200)	(155,200)						
FINANCING ACTIVITIES {enter descriptions below }	(133,200)		(133,200)	(133,200)						
Example - Add Expected Proceeds from a Loan or Line of Credit	-	1-0								
Other	-	-	-	1.5						
Total Financing Activities			12	-						
otal Cash Flow Adjustments	91,232	173	91,232	91,232						
	400.000		400000	*******						
NET INCOME	106,886	-	106,886	106,886						
Beginning Cash Balance	-1	-0	1-1	-						
NDING CASH BALANCE	106,886	121	106,886	106,886						

LAMAD ACADEMY CHARTER SCHOOL BALANCE SHEET 2021-22

		Prior Year	Q1	Q2	Q3	Q4
		2020-21	As of 9/30	As of 12/31	As of 3/31	As of 6/30
	<u>ASSETS</u>					
CURRENT ACCETS						
Current Assets Cash and cash equivalents		_	_	_	- 1	-
Grants and contracts receivable		-	-	-	-	-
Accounts receivables		-	-	-	-	-
Prepaid Expenses		-	-	-	-	-
Contributions and other receivables		-	-	-		-
	TOTAL CURRENT ASSETS	-	-	-	-	-
PROPERTY, BUILDING AND EQUIPMENT,	<u>net</u>	-	-	-	-	-
OTHER ASSETS		-				-
	TOTAL ASSETS			-	-	<u>-</u>
LIABILITIES	S AND NET ASSETS					
CURRENT LIABILITIES						
Accounts payable and accrued expens	es	-	-	-	-	-
Accrued payroll and benefits		-	-	-	-	-
Deferred Revenue		-	-	-	-	-
Current maturities of long-term debt		-	-	-	-	-
Short Term Debt - Bonds, Notes Payab	ble	-	-	-	-	-
Other		-		-		-
	TOTAL CURRENT LIABILITIES	-	-	-	-	-
LONG-TERM DEBT and NOTES PAYABLE,	net current maturities	-	-	-	-	-
	TOTAL LIABILITIES					-
NET ASSETS						
Unrestricted		_	-		_	-
Temporarily restricted		-	-	-	-	-
. ,	TOTAL NET ASSETS	-				-
	TOTAL LIABILITIES AND NET ASSETS			-	-	-

							D ACADEMY Budget / Op						
							2021	l-22	5555 4554 545 455 4			A 12 12 12 12 12 12 12 12 12 12 12 12 12	
Total Revenue				-	-0	970,839	-	-		-	-	968,139	1.5
Total Expenses		-	776,119	-	-	950,910	2 -	-		-	-	1,192,255	-
Net Income		-	160,322	(=)	1=1	19,929	-	-	,	0.00	-	(224,117)	Q.E.
Actual Student Enrollment		-	150	-	2	150	-	-	150	-	-	150	
		1st	Quarter - 7/1 - 9	9/30	2nd Q	uarter - 10/1 -	12/31	3rd	Quarter - 1/1 - 3	3/31	4th (Quarter - 4/1 - (5/30
*NOTE: Enrollment, Revenue and Expediture Data IN the 'Total and V Section is Based on LAST ACTUAL Quarter Completed	Control of the Contro												
		Actual	Current Budget	Variance	Actual	Current Budget	Variance	Actual	Current Budget	Variance	Actual	Current Budget	Variance
REVENUE	le s	7.0.00	2822		710100	2			2		710000	2	
REVENUES FROM STATE SOURCES Per Pupil Revenue	2021-22 Per Pupil Rate												
NYC CHANCELLOR'S OFFICE	16,844		631,650	-		631,650	-		631,650	-		631,650	-
-	-		-	-		-	-		-	1=			9-
-	_		-	:-		-	1-		_	-		-	-
-	=					-	-			_		_	-
-	-		-	1=1		-	-		-	-		-	=
-			-	-		-	1-			-		-	8-
= :	-		<u> </u>	15		8	-					8	
a c	-		-	-		-	-		-	re-		-	
-	-		-			-	-		-	-		-	2.
	-		-	12		=	<u>=</u>		-	12		-	n'a
	-		-	:-		-	-		-	>-		-	11-
	<u> </u>		-	-		-	1.5.		-	-		-	8.5
-	-		-	1-		-	-		-	S=		-	8=
æ.	-		-	-		-	:=:		-	1-		-	-
E	-		-	-		Н.	-		-	-		-	-
ALL OTHER School Districts: (Count = 0)	-		-	-		-	-		-	-		-	9=
TOTAL Per Pupil Revenue (Weighted Average Per Pupil Funding)	16,844	-	631,650		-	631,650		-	631,650	2.	-	631,650	8=
Special Education Revenue			91,348	-		91,348	-		91,348			91,348	-
Grants													
Stimulus												5	<u>-</u>
DYCD (Department of Youth and Community Development) Other			-	-		-	-		-	-	<u> </u>	-	8-
NYC DoE Rental Assistance			-	-		-	-		-			-	-
Other			-	-		-	-		-	-		-	
TOTAL REVENUE FROM STATE SOURCES			722,998		_	722,998		_	722,998		_	722,998	-
REVENUE FROM FEDERAL FUNDING			722,330			722,330			722,330			722,330	
						15 200							
IDEA Special Needs Title I			7,500	-		15,300 22,500	-		22,500			22,500	-
Title Funding - Other			2,049			6,148	-		6,148			6,148	
School Food Service (Free Lunch)			2,043			0,140	, <u>.</u>		0,140			0,140	-
Grants			-						-				
Charter School Program (CSP) Planning & Implementation						-	-		- 1	12		-	10
Other			199,558	:=		199,558	-		199,558	-		199,558	-
Other			-	-		-	-		-	-		-	15
TOTAL REVENUE FROM FEDERAL SOURCES		-	209,107	-	-	243,505	-	-	228,205	-	-	228,205	
LOCAL and OTHER REVENUE													
Contributions and Donations													
Fundraising				-		-	-		-			-	
Erate Reimbursement			4,320	3E.		4,320	,5.		4,320			4,320	-
Earnings on Investments			4,320	-		-,520	3-		4,320	-		-,520	-
Interest Income			15			15	-		15	-		15	
Food Service (Income from meals)			- 13	-		- 13	-		- 15	-		-	-
Text Book			_	-		_	-		_	-		12,600	.=
OTHER				1 = 1		-			-	-			900 9 -
TOTAL REVENUE FROM LOCAL and OTHER SOURCES		-	4,335	-	-	4,335		-	4,335		_	16,935	-
									, ,,,,,,,,,,,,,,,,,,,,,,,,,,,,,,,,,,,,,				
TOTAL REVENUE		-	936,440	-	-	970,839	-	-	955,539		-	968,139	e=

							D ACADEMY Budget / Op						
							2021	L-22					
Total Revenue			936,440	-	-	970,839	-	-	955,539	-	-	968,139	15
Total Expenses		-	776,119	i =		950,910		-	896,018	-		1,192,255	a -
Net Income		-	160,322	:=:	-	19,929	:-	-	59,520	-	-	(224,117)	97
Actual Student Enrollment		-	150	-	-	150	~	-	150	-	-0	150	-
		1st (Quarter - 7/1 - 9	9/30	2nd Q	uarter - 10/1 - :	12/31	3rd	Quarter - 1/1 - 3	3/31	4th (Quarter - 4/1 - (6/30
*NOTE: Enrollment, Revenue and Expediture Data IN the 'To Section is Based on LAST ACTUAL Quarter Co			Current			Current			Current			Current	
		Actual	Budget	Variance	Actual	Budget	Variance	Actual	Budget	Variance	Actual	Budget	Variance
EXPENSES	Quarter 0												
ADMINISTRATIVE STAFF PERSONNEL COSTS	No. of Positions												
Executive Management			46,250	15		46,250	-		46,250	-		46,250	-
Instructional Management	-		72,115	-		65,385	-		72,115	-		65,385	-
Deans, Directors & Coordinators	-		58,750	-		58,750	2-		58,750	-		58,750	-
CFO / Director of Finance	-		26.022	-		22.077	-		2022	-		- 22.077	-
Operation / Business Manager Administrative Staff			26,923 38,750	-		23,077 38,750	-		26,923 38,750	-		23,077 38,750	-
TOTAL ADMINISTRATIVE STAFF			242,788			232,212			242,788			232,212	
And provided the Transaction of the Section of the	-		242,700	-	-	232,212	-		242,/00			232,212	
INSTRUCTIONAL PERSONNEL COSTS			04.000			107.005			100.015			202 602	
Teachers - Regular Teachers - SPED	-		84,808 25,962	-		197,885 60,577	-		169,615 51,923	-		282,692 86,538	-
Substitute Teachers	<u> </u>		23,962			60,377	-		31,323	-		86,336	_
Teaching Assistants	_		18,462	-		43,077	-		36,923	-		61,538	-
Specialty Teachers	-		20,769	-		48,461	-		41,538	-		69,231	-
Aides	-		6,923	-		16,154	-		13,846	-		23,077	-
Therapists & Counselors	Ε.		13,846	-		32,308	-		27,692			46,154	
Other	<u> </u>		2,500	14		7,500	-		7,500	-		7,500	9=
TOTAL INSTRUCTIONAL	-	-	173,269	12	-	405,962		-	349,038	T-	-	576,731	-
NON-INSTRUCTIONAL PERSONNEL COSTS													
Nurse	-		i i	19		=	-		=	-		=	-
Librarian	-		-	1=1		-	1=		-	-		-	s-
Custodian	-		-	<u></u>		-	2-		-	-		-	<u> </u>
Security	-		-	-		-	-		-	-		-	-
Other			<u> </u>	-			>-						
TOTAL NON-INSTRUCTIONAL		-	-	-		-	-	-	-	-	-	-	-
SUBTOTAL PERSONNEL SERVICE COSTS	1.70	-	416,058	-	-	638,173		-	591,827	-	-	808,942	
PAYROLL TAXES AND BENEFITS													
Payroll Taxes			31,637			48,247	-		44,701			63,223	i
Fringe / Employee Benefits			49,369	-		49,369	-		49,369	-		49,369	-
Retirement / Pension			8,592			8,592			8,592			8,592	
TOTAL PAYROLL TAXES AND BENEFITS			89,598	-	-	106,207	-	-	102,662	-	-	121,184	-
TOTAL PERSONNEL SERVICE COSTS	-		505,656	1-	-	744,381	-	-	694,489	-	-	930,126	-
CONTRACTED SERVICES			22.500			22.500		4	22.500			42 500	
Accounting / Audit			22,500	1.5		22,500			22,500	-		42,500	-
Legal Management Company Fee			-			-	-		-	-		-	
Nurse Services				-		-	-			-		-	
Food Service / School Lunch			-	-		-			-	-		-	-
Payroll Services			5,200	-		5,200	_		5,200	-1		5,200	-
Special Ed Services				-			-			-		-	-
Titlement Services (i.e. Title I)			22,500	-		5,000	-			1-		3,000	1-
Other Purchased / Professional / Consulting			1,000	1-		3,000	-		3,000	-		3,000	-
TOTAL CONTRACTED SERVICES		-	51,200		-	35,700		-	30,700	-	-	53,700	

LAMAD ACADEMY CHARTER SCHOOL **Budget / Operating Plan** 2021-22 **Total Revenue** 970,839 968,139 936,440 955,539 **Total Expenses** 776,119 950,910 896,018 1,192,255 Net Income 160,322 19,929 59,520 (224,117)**Actual Student Enrollment** 150 150 150 150 1st Quarter - 7/1 - 9/30 2nd Quarter - 10/1 - 12/31 3rd Quarter - 1/1 - 3/31 4th Quarter - 4/1 - 6/30 *NOTE: Enrollment, Revenue and Expediture Data IN the 'Total and Variance Analysis' Section is Based on LAST ACTUAL Quarter Completed Current Current Current Current Actual Budget Variance Actual Budget Variance Actual Budget Variance Actual Budget Variance **SCHOOL OPERATIONS Board Expenses** Classroom / Teaching Supplies & Materials 14,063 1,562 1,562 1,563 Special Ed Supplies & Materials 3,750 417 417 417 Textbooks / Workbooks 22,500 2,500 2,500 12,730 Supplies & Materials other Equipment / Furniture 1,500 1,500 1,500 1,500 2,600 2,600 2,600 Telephone 2,600 Technology 16,950 16,950 16,950 19,320 **Student Testing & Assessment** 1,800 200 200 200 Field Trips 500 1,500 1,500 1,500 Transportation (student) Student Services - other 24,000 28,000 24,000 49,000 Office Expense 13,125 3,125 3,125 3,125 Staff Development 5,625 5,625 5,625 5,625 3,750 3,750 3,750 3,750 Staff Recruitment Student Recruitment / Marketing 12,500 12,500 12,500 12,500 1,000 3,000 3,000 School Meals / Lunch 3,000 Travel (Staff) 250 250 250 250 **Fundraising** 6,875 6,875 6,875 6,875 Other 134,788 86,354 123,954 **TOTAL SCHOOL OPERATIONS** 86,354 **FACILITY OPERATION & MAINTENANCE** 10,790 10,790 10,790 10,790 Insurance Janitorial Building and Land Rent / Lease / Facility Finance Interest Repairs & Maintenance 2,500 2,500 2,500 2,500 Equipment / Furniture Security **Utilities** 13,290 13,290 13,290 13,290 TOTAL FACILITY OPERATION & MAINTENANCE **DEPRECIATION & AMORTIZATION** 61,608 61,608 61,608 61,608 COVID-19 / CONTINGENCY 9,578 9,578 9,578 9,578 **DEFERRED RENT** 776,119 950,910 896,018 1,192,255 TOTAL EXPENSES

19,929

59,520

160,322

NET INCOME

(224,117)

						D ACADEMY						
						Budget / Op						
						202	1-22					
Total Revenue	-	936,440	57	-	970,839	-	-	955,539	-	-	968,139	10.70
Total Expenses		776,119	1-		950,910	-	-	896,018	-	-	1,192,255	p=
Net Income		160,322	: -	-	19,929	; -		59,520	-	-	(224,117)	
Actual Student Enrollment	_	150	2	2/	150	-	20	150	TEV.	21	150	12
	1st Quarter - 7/1 - 9/30		2nd Quarter - 10/1 - 12/31			2-4	O	2/21	446	No	. /20	
*NOTE: Enrollment Devenue and Evnediture Data IN the 'Total and Variance Analysis'	l st u	uarter - //1 - S	9/30	Zna Q	uarter - 10/1 -	12/51	Sra (Quarter - 1/1 - 3	5/31	4th C	Quarter - 4/1 - 6	5/30
*NOTE: Enrollment, Revenue and Expediture Data IN the 'Total and Variance Analysis' Section is Based on LAST ACTUAL Quarter Completed									I			
Section is based on EAST ACTUAL Quarter completed		Current			Current			Current	I		Current	
	Actual	Budget	Variance	Actual	Budget	Variance	Actual	Budget	Variance	Actual	Budget	Variance
ENROLLMENT - *School Districts Are Linked To Above Entries*	3-2-0-C	389)		5.0				V12240	5 <u>5</u> 5 5	,	5/1955-5	
NYC CHANCELLOR'S OFFICE	-	150	i=.	-	150	-	-	150	:-	; - .;	150	-
-	-	-	-	-	-	-	-	-	-	-	-	(
-	-	-	-	-	-	-	-	- 1	-	-	-	9=
	-	-	:=	-	-	-	(= 0	-	-	-	=	-
-	-	-		-	-	-	-	-	-	-	-	12
-	-	-	:-	-	-	1-	-	-	-	-	-	11-
-	-	-	5.5	-	-	-	-	-		-		15
	-	-	-	-	-	-	-	-	-	-	-	-
	-	-	-		-	-	-	-	-	-	-	i-
	-				-	-	-			-		
	-	-		-	-	-	-	-	-	-	-	
-	-	-			-			-	-	-	-	12
	-	-	::-		-	1-	-	-	-	1-1	-	(-
-	-		5.5	-		-	-		1.5	-		15
ALL OTHER School Districts: (Count = 0)	-	=	1-		=	-	:=:	=	-	:=1	8	-
TOTAL ENROLLMENT		150			150			150			150	-
REVENUE PER PUPIL		6,243	1 <u>2</u>		6,472		(2)	6,370			6,454	
EXPENSES PER PUPIL		5,174			6,339			5,973			7,948	

							CADEMY CH		OOL			
		Ī					2021-22	1-1-1-16				
Total Revenue		-	- 1	-	3,830,956	(3,830,956)		_	3,830,956	(3,830,956)	- 1	
Total Expenses					3,815,302	3,815,302	-	_	3,815,302	3,815,302	_	
Net Income			_ [15,654	(15,654)		_	15,654	(15,654)		
Actual Student Enrollment]]	-	13,034	(13,034)		_	13,034	(13,034)		
Actual Student Enrollment			- 1							-		
	1	·				TOTAL	S AND VARIAN	CE ANALYSIS				
*NOTE: Enrollment, Revenue and Expediture Data IN the 'Total and \	Variance Analysis'	l	Current	Actual		Actual	Original	Actual		Actual		
Section is Based on LAST ACTUAL Quarter Complete		l	Budget	vs.		vs.	Budget	vs.		vs.	PY Actual (PY TY /	Actual (
	_	l	(Current	Current	Current	Current	(Current	Original	Original	Original	No. of COMPLETED	VS.
		Actual	Quarter)	Budget	Budget - TY	Budget TY	Quarter)	Budget	Budget - TY	Budget TY	Actual CY Quarters)	Actual F
EVENUE REVENUES FROM STATE SOURCES Per Pupil Peyenue	2021-22 Per Pupil Rate											
Per Pupil Revenue		<u> </u>			2 525 502	(2.526.600)			2 525 500	(2.525.500)		
NYC CHANCELLOR'S OFFICE	16,844		-	-	2,526,600	(2,526,600)	-	-	2,526,600	(2,526,600)	1-	
-	-	-	-	-	-		-	-	-	-	-	
-	-		-	-	-	-	-	-	-	11-	-	
<u>-</u>	= =		-		-	-		-	-	15.		
=	-		-	-	-	-	-	-	-	9-	-	
 .	-	-	-	-	-	-	-	-	-	::		
*	-		=	-	-		-	-	-	-	-	
-	-	-	-	(=	-	-	-	-	-	-	14	
	-	-	5	-	-	5	-	-	-	=	1.0	
=	-	-	-	_	-	-	-	-	-	12	12	
-	-	-	-	-	-	-	-	-	-	i=	-	
	-		-	-	-	-	-	-	-	157-	1.5	
=	-	-	-	-	-	-	-	-	-	-	r _e	
- -	-		-		-	-	-	-	-	=	-	
E	-		<u></u>	-	-	<u> </u>	-	-	-	-	-	
ALL OTHER School Districts: (Count = 0)	-		-	-	-	-	-	-	-	-		
TOTAL Per Pupil Revenue (Weighted Average Per Pupil Funding)	16,844		-	-	2,526,600	(2,526,600)	-	-	2,526,600	(2,526,600)		
Special Education Revenue		-	-	9=	365,393	(365,393)	-	-	365,393	(365,393)	1-	
Grants												
Stimulus		-	-	-	-	-	-	-	-		-	
DYCD (Department of Youth and Community Development)		-	-	1-1	-	-	-	-	-	-	-	
Other			-		-	-		-	-	<u>=</u>	1.	
NYC DoE Rental Assistance			-	-	-	-		-	-	-	-	
Other TOTAL REVENUE FROM STATE SOURCES			-	-	2,891,993	(2,891,993)			2,891,993	(2,891,993)		
	,		- 1		2,631,333	(2,631,333)			2,631,333	(2,631,333)		
REVENUE FROM FEDERAL FUNDING	1				15,300	(15,300)		2000	15,300	(15,300)	-	
IDEA Special Needs Title I		<u> </u>	-	-	75,000	(75,000)		_	75,000	(75,000)		
Title Funding - Other			-	-	20,492	(20,492)			20,492	(20,492)		
School Food Service (Free Lunch)					20,432	(20,432)		-	20,432	(20,432)		
Grants						-						
Charter School Program (CSP) Planning & Implementation		-		-	_		Ţ	_		-	12	
Other		-	_	-	798,231	(798,231)		_	798,231	(798,231)		
Other		-	_	_	, 30,231	(,30,231)	-	-	, 30,231	(,30,231)	-	
TOTAL REVENUE FROM FEDERAL SOURCES		-	-	1-	909,023	(909,023)	-	-	909,023	(909,023)	-	
LOCAL and OTHER REVENUE	'									-		
	1											
Contributions and Donations		-	-	5-E	-	-	-	-	-		-	
Fundraising Erate Reimbursement		-	5	-	17,280	(17,280)	-	-	17,280	(17,280)	-	
Earnings on Investments			-	-	17,280	(17,280)		_	17,280	(17,280)	-	
Interest Income			-		60	(60)		-	60	(60)		
Food Service (Income from meals)			-		60	(60)		_	60	(60)	-	
Text Book			_		12,600	(12,600)	-	_	12,600	(12,600)	-	
OTHER					12,000	(12,000)	-		12,000	(12,000)	1.0	
TOTAL REVENUE FROM LOCAL and OTHER SOURCES		-		-	29,940	(29,940)			29,940	(29,940)	-	
			55	-								
OTAL REVENUE		-	-	-	3,830,956	(3,830,956)	1-	-	3,830,956	(3,830,956)	<u> </u>	

LAMAD ACADEMY CHARTER SCHOOL **Budget / Operating Plan** 2021-22 **Total Revenue** 3,830,956 (3,830,956)3,830,956 (3,830,956)Total Expenses 3,815,302 3,815,302 3,815,302 3,815,302 Net Income 15,654 (15,654)15,654 (15,654)Actual Student Enrollment TOTALS AND VARIANCE ANALYSIS Current Actual Actual Original Actual Actual *NOTE: Enrollment, Revenue and Expediture Data IN the 'Total and Variance Analysis' **Budget Budget** PY Actual (PY TY / **Actual CY** VS. VS. VS. VS. Section is Based on LAST ACTUAL Quarter Completed No. of COMPLETED (Current Current Current Current (Current Original Original Original VS. Actual Budget Budget - TY **Budget TY** Budget Budget - TY Budget TY Actual CY Quarters) Actual PY Quarter) Quarter) **EXPENSES** Quarter 0 No. of Positions ADMINISTRATIVE STAFF PERSONNEL COSTS 185,000 185,000 185,000 185,000 **Executive Management** 275,000 275,000 Instructional Management 275,000 275,000 235,000 235,000 235,000 235,000 Deans, Directors & Coordinators CFO / Director of Finance 100,000 100,000 100,000 100,000 Operation / Business Manager Administrative Staff 155,000 155,000 155,000 155,000 950,000 950,000 950,000 950,000 TOTAL ADMINISTRATIVE STAFF INSTRUCTIONAL PERSONNEL COSTS 735,000 735,000 735,000 735,000 Teachers - Regular Teachers - SPED 225,000 225,000 225,000 225,000 **Substitute Teachers Teaching Assistants** 160,000 160,000 160,000 160,000 180,000 180,000 180,000 180,000 **Specialty Teachers** 60,000 60,000 60,000 **Aides** 60,000 Therapists & Counselors 120,000 120,000 120,000 120,000 25,000 25,000 25,000 25,000 Other 1,505,000 1,505,000 1,505,000 1,505,000 TOTAL INSTRUCTIONAL NON-INSTRUCTIONAL PERSONNEL COSTS Nurse Librarian Custodian Security Other TOTAL NON-INSTRUCTIONAL SUBTOTAL PERSONNEL SERVICE COSTS 2,455,000 2,455,000 2,455,000 2,455,000 **PAYROLL TAXES AND BENEFITS** 187,808 187,808 187,808 187,808 Payroll Taxes 197,477 197,477 197,477 197,477 Fringe / Employee Benefits 34,367 Retirement / Pension 34,367 34,367 34,367 419,652 419,652 419,652 419,652 TOTAL PAYROLL TAXES AND BENEFITS TOTAL PERSONNEL SERVICE COSTS 2,874,652 2,874,652 2,874,652 2,874,652 CONTRACTED SERVICES 110,000 110,000 110,000 110,000 Accounting / Audit Management Company Fee Nurse Services Food Service / School Lunch 20,800 20,800 20,800 20,800 Payroll Services Special Ed Services 30,500 30,500 30,500 30,500 Titlement Services (i.e. Title I) 10,000 10,000 10,000 10,000 Other Purchased / Professional / Consulting

171,300

171,300

TOTAL CONTRACTED SERVICES

171,300

171,300

LAMAD ACADEMY CHARTER SCHOOL **Budget / Operating Plan** 2021-22 (3,830,956) **Total Revenue** 3,830,956 (3,830,956)3,830,956 **Total Expenses** 3,815,302 3,815,302 3,815,302 3,815,302 Net Income 15,654 (15,654)15,654 (15,654) **Actual Student Enrollment** TOTALS AND VARIANCE ANALYSIS *NOTE: Enrollment, Revenue and Expediture Data IN the 'Total and Variance Analysis' Current Actual Actual Original Actual Actual **Budget** Budget VS. PY Actual (PY TY / **Actual CY** VS. VS. VS. Section is Based on LAST ACTUAL Quarter Completed (Current Current Current Current (Current Original Original Original No. of COMPLETED VS. Actual Quarter) Budget Budget - TY Budget TY Quarter) Budget Budget - TY Budget TY Actual CY Quarters) Actual PY **SCHOOL OPERATIONS Board Expenses** 18,750 Classroom / Teaching Supplies & Materials 18,750 18,750 18,750 Special Ed Supplies & Materials 5,000 5,000 5,000 5,000 Textbooks / Workbooks 40,230 40,230 40,230 40,230 Supplies & Materials other Equipment / Furniture 6,000 6,000 6,000 6,000 10,400 10,400 10,400 Telephone 10,400 Technology 70,170 70,170 70,170 70,170 2,400 2,400 2,400 2,400 **Student Testing & Assessment Field Trips** 5,000 5,000 5,000 5,000 Transportation (student) 125,000 125,000 Student Services - other 125,000 125,000 Office Expense 22,500 22,500 22,500 22,500 Staff Development 22,500 22,500 22,500 22,500 15,000 15,000 15,000 15,000 Staff Recruitment Student Recruitment / Marketing 50,000 50,000 50,000 50,000 School Meals / Lunch 10,000 10,000 10,000 10,000 Travel (Staff) 1,000 1,000 1,000 1,000 **Fundraising** 27,500 27,500 27,500 27,500 Other 431,450 431,450 431,450 **TOTAL SCHOOL OPERATIONS** 431,450 **FACILITY OPERATION & MAINTENANCE** 43,159 43,159 43,159 43,159 Insurance Janitorial Building and Land Rent / Lease / Facility Finance Interest 10,000 Repairs & Maintenance 10,000 10,000 10,000 Equipment / Furniture Security **Utilities** 53,159 53,159 53,159 53,159 TOTAL FACILITY OPERATION & MAINTENANCE 246,432 246,432 **DEPRECIATION & AMORTIZATION** 246,432 246,432 38,310 38,310 COVID-19 / CONTINGENCY 38,310 38,310 **DEFERRED RENT** 3,815,302 3,815,302 3,815,302 3,815,302 TOTAL EXPENSES

NET INCOME

15,654

(15,654)

15,654

(15,654)

	Ţ					CADEMY CH		OOL			
					Buc						
T-t-I D	-			2 020 056	(2.020.05.0)	2021-22	2	2 020 056	(2.020.056)		
Total Revenue	-		-	3,830,956	(3,830,956)	-	-	3,830,956	(3,830,956)		
Total Expenses	-		-	3,815,302	3,815,302	-	-0	3,815,302	3,815,302		
Net Income		-	.=	15,654	(15,654)	-	-	15,654	(15,654)	-	
Actual Student Enrollment	-	-	-			-				-	
		C	A			S AND VARIAN			Assessed		
*NOTE: Enrollment, Revenue and Expediture Data IN the 'Total and Variance Analysis'	1	Current	Actual		Actual	Original	Actual		Actual	DV Actual /DV TV /	Actual CY
Section is Based on LAST ACTUAL Quarter Completed	1	Budget (Current	vs. Current	Current	vs. Current	Budget (Current	vs. Original	Original	vs. Original	PY Actual (PY TY / No. of COMPLETED	VS.
	Actual	Quarter)	Budget	Budget - TY	Budget TY	Quarter)	Budget	Budget - TY	Budget TY	Actual CY Quarters)	Actual PY
		200 220	000	2000	020	Quartery	Duuget	Duuget - 11	Duuget 11	Actual CT Quarters	Actualiti
ENROLLMENT - *School Districts Are Linked To Above Entries*	* Enrollment	Data Based on	Last Actual Qu	arter Complete	ed .						
NYC CHANCELLOR'S OFFICE	-	-	-			-	-			-	
		-	<u>. </u>								
	-	-								-	
		-									
_	_	-	-			-	-			-	
-	_	-	_			_	_				
-	-	-	-			-	-			-	
<u>-</u> .	-	-	i=			1-				-	
-	-	-	-			-	-			-	
-	-	-	-			-	-1			-	
<u>-</u>	-	-	-			-				1.0	
-	-	-	-			~	-			-	-
_	<u> </u>	-	-			-	-			-	-
- ALL OTHER School Districts: (Count = 0)		=									
		-	-			-	-			-	
TOTAL ENROLLMENT					- 1					·	
REVENUE PER PUPIL			-								
				7							
EXPENSES PER PUPIL	<u> </u>	<u> </u>									



Annual Report Requirement

for SUNY Authorized Charter Schools

LAMAD ACADEMY CHARTER SCHOOL

2021-22

Administrative

Per NYS Statute

\$0.00

expenditures per pupil:

Administrative expenditures per pupil: the sum of all general administration salaries and other general administration expenditures divided by the total number of enrolled students. Employee benefit costs or expenditures should not be reported here.

*NOTE: THIS TAB ONLY NEEDS TO BE COMPLETED FOR Q4



Transmittal Form Annual Financial Statement Audit Report

for SUNY Authorized Charter Schools

Charter School Name:	Lamad Academy Charter School	,
Audit Period:	Planning Year + 2020-21	•
Prior Period:	N/A	
Report Due Date:	Monday, November 1, 2021	
School Fiscal Contact Name:	Alfred Cockfield	
School Fiscal Contact Email:		
School Fiscal Contact Phone:		
School Audit Firm Name:	NCheng LLP	
School Audit Contact Name:	Miaoling Lin	
School Audit Contact Email:		
School Audit Contact Phone:		

SUNY CHARTER SCHOOLS INSTITUTE - Reporting Requirements:

Online Portal: https://my.epicenternow.org/

Required 8 Items:

- 1) The independent auditor's report on financial statements and notes;
- 2) Excel template file with appropriate sheets completed: Financial Position, Statement of Activities, Cash Flow and Functional Expenses worksheets; and
- 3) Reports on internal controls over financial reporting and on compliance.

And, if applicable:

The additional items listed below should be included if applicable. Please explain the reason(s) if the items are not included. Examples might include: a written management letter was not issued; the school did not expend federal funds in excess of the Single Audit Threshold of \$750,000; the management letter response will be submitted by the following date (should be no later than 30 days from the submission of the report); etc. If not applicable enter "N/A."

20		If not included, state the reason(s) below. Or, if not applicable fill in "N/A"):
4)	Management Letter	
5)	Management Letter Response	N/A
6)	Form 990; or Extension Form 8868	Attached
7)	Federal Single Audit/ Uniform Guidance in 2 CFR Part 200, Subpart F	N/A
8)	Corrective Action Plan	N/A

LAMAD ACADEMY CHARTER SCHOOL Statement of Financial Position as of June 30, 2021

<u>ASSETS</u>		Planning Year + 2020-21	N/A
CURRENT ASSETS Cash and cash equivalents Grants and contracts receivable Accounts receivables		\$ 226,674 79,851	\$ - - -
Prepaid expenses Contributions and other receivables	TOTAL CURRENT ASSETS	32,344 338,869	
PROPERTY, BUILDING AND EQUIPMENT, net		841,861	-
OTHER ASSETS		25,001	-
	TOTAL ASSETS	1,205,731	<u> </u>
LIABILITIES AND NET	ASSETS .		
CURRENT LIABILITIES Accounts payable and accrued expenses Accrued payroll and benefits Deferred Revenue Current maturities of long-term debt Short Term Debt - Bonds, Notes Payable Other		\$ 151,183 56,435 - - -	\$ - - - -
	TOTAL CURRENT LIABILITIES	207,618	-
LONG-TERM LIABILITIES Deferred Rent All other long-term debt and notes payable, net	current maturities TOTAL LONG-TERM LIABILITIES	569,617 569,617	- - -
	TOTAL LIABILITIES	777,235	
NET ASSETS Without Donor Restrictions		365,593	_
With Donor Ristrictions		62,903	-
	TOTAL NET ASSETS	428,496	-
	TOTAL LIABILITIES AND NET		
	ASSETS	1,205,731	<u> </u>

CK - Should be zero

Statement of Activities as of June 30, 2021

	W	Pi ithout Donor		ing Year + 2020-2 With Donor		N/A		
		estrictions		Restrictions		Total		Total
REVENUE, GAINS AND OTHER SUPPORT								
Public School District								
Resident Student Enrollment	\$	1,097,170	\$	-	\$	1,097,170	\$	
Students with disabilities	•	267,724		-		267,724	·	
Grants and Contracts		- ,				,		
State and local		8,990		-		8,990		
Federal - Title and IDEA		963,919		_		963,919		
Federal - Other		-		_		-		
Other		_		_		_		
NYC DoE Rental Assistance		_		_		_		
Food Service/Child Nutrition Program		_		_		_		
TOTAL REVENUE, GAINS AND OTHER SUPPORT		2,337,803		-		2,337,803		
EXPENSES								
Program Services								
Regular Education	\$	1,294,284	\$	-	\$	1,294,284	\$	
Special Education		555,589		-		555,589		
Other Programs		-		-		-		
Total Program Services		1,849,873		-		1,849,873		
Management and general		573,517		-		573,517		
Fundraising		5,656				5,656		
TOTAL OPERATING EXPENSES		2,429,046		-		2,429,046		
SURPLUS / (DEFICIT) FROM SCHOOL OPERATIONS		(91,243)		-		(91,243)		
SUPPORT AND OTHER REVENUE								
Contributions								
Foundations	\$	150,000	\$	345,000	\$	495,000	\$	
Individuals	-	3,355	-	-	-	3,355		
Corporations		21,349		-		21,349		
Fundraising		-		-		-		
Interest income		35		-		35		
Miscellaneous income		-		-		-		
Net assets released from restriction		282,097		(282,097)		-		
TOTAL SUPPORT AND OTHER REVENUE		456,836		62,903		519,739		
CHANGE IN NET ASSETS		365,593		62,903		428,496		
		223,333		,505		2, .23		
NET ASSETS BEGINNING OF YEAR		-		-		-		
PRIOR YEAR/PERIOD ADJUSTMENTS		-						
NET ASSETS END OF YEAR	\$	365,593	¢	62,903	ċ	428,496	\$	

LAMAD ACADEMY CHARTER SCHOOL Statement of Cash Flows as of June 30, 2021

	Plannir	ng Year + 2020-21	N/A
CASH FLOWS - OPERATING ACTIVITIES			
Increase (decrease) in net assets	\$	428,496	\$
Revenues from School Districts	•	-	-
Accounts Receivable		-	-
Due from School Districts		-	-
Depreciation		164,644	-
Grants Receivable		(79,851)	-
Due from NYS		-	-
Grant revenues		-	-
Prepaid Expenses		(32,344)	-
Accounts Payable		151,183	-
Accrued Expenses		-	-
Accrued Liabilities		56,435	-
Contributions and fund-raising activities		-	-
Miscellaneous sources		-	-
Deferred Revenue		-	-
Interest payments		-	-
Other		-	-
Other		-	-
NET CASH PROVIDED FROM OPERATING ACTIVITIES	\$	688,563	\$
CASH FLOWS - INVESTING ACTIVITIES			
Purchase of equipment		(1,006,505)	-
Other		(25,001)	-
NET CASH PROVIDED FROM INVESTING ACTIVITIES	\$	(1,031,506)	\$ -
CASH FLOWS - FINANCING ACTIVITIES			
Principal payments on long-term debt		-	-
Other		569,617	-
NET CASH PROVIDED FROM FINANCING ACTIVITIES	\$	569,617	\$ -
NET (DECREASE) INCREASE IN CASH AND CASH EQUIVALENTS	\$	226,674	\$ -
Cash at beginning of year		-	-
CASH AND CASH EQUIVALENTS AT END OF YEAR	\$	226,674	\$ -

LAMAD ACADEMY CHARTER SCHOOL Statement of Functional Expenses as of June 30, 2021

					Planning Y	ear + 2020-21				N/A
			Program	Services		Sup	porting Services			
	No of Dockland		Management and							
	No. of Positions	Regular Education Special Education		Other Education Total		Fund-raising General		Total	Total	
Personnel Services Costs		\$ \$		\$	\$	\$ \$	\$		\$	\$
Administrative Staff Personnel	6.00	443,746	253,853	-	697,599	3,700	250,942	254,642	952,241	-
Instructional Personnel	7.50	362,639	93,984	-	456,623	-	-	-	456,623	-
Non-Instructional Personnel	-	-	-	-	-	-	-	-	-	-
Total Salaries and Staff	13.50	806,385	347,837	-	1,154,222	3,700	250,942	254,642	1,408,864	-
Fringe Benefits & Payroll Taxes		108,874	47,200	-	156,074	524	35,553	36,077	192,151	-
Retirement		-	-	-	-	-	-	-	-	-
Management Company Fees		-	-	-	-	-	-	-	-	-
Legal Service		-	-	-	-	-	-	-	-	-
Accounting / Audit Services		-	-	-	-	-	-	-	-	-
Other Purchased / Professional / Consul	Iting Services	37,254	16,151	-	53,405	179	197,934	198,113	251,518	-
Building and Land Rent / Lease / Facility	Finance Interest	-	-	-	-	-	-	-	-	-
Repairs & Maintenance		-	-	-	-	-	-	_	-	-
Insurance		13,240	5,740	-	18,980	64	4,324	4,388	23,368	-
Utilities		2,252	976	-	3,228	11	4,375	4,386	7,614	-
Supplies / Materials		22,928	8,881	-	31,809	-	-	-	31,809	-
Equipment / Furnishings		12,349	5,354	-	17,703	59	4,033	4,092	21,795	-
Staff Development		7,196	3,120	-	10,316	35	2,350	2,385	12,701	-
Marketing / Recruitment		90,847	37,540	-	128,387	245	16,620	16,865	145,252	-
Technology		54,139	23,471	-	77,610	261	17,679	17,940	95,550	-
Food Service		- -	- -	-	-	-	- -	- -	- -	-
Student Services		18,714	7,249	-	25,963	-	-	-	25,963	-
Office Expense		26,818	11,628	-	38,446	129	8,757	8,886	47,332	-
Depreciation		93,288	40,443	-	133,731	449	30,464	30,913	164,644	-
OTHER		- -	- -	-	-	-	486	486	486	-
Total Expenses		\$ 1,294,284 \$	555,590	\$ -	\$ 1,849,874	\$ 5,656 \$	573,517 \$	579,173	\$ 2,429,047	\$ -



Lamad Academy Charter School

2020-21 ACCOUNTABILITY PLAN PROGRESS REPORT

Submitted to the SUNY Charter Schools Institute on:

August 16, 2021

By Reverend Alfred Cockfield

1060 Clarkson Avenue, 4th Floor Brooklyn, NY 11212

833-465-2623

Frederick Underwood, Principal, prepared this 2020-21 Accountability Progress Report on behalf of the school's board of trustees:

	Board Position				
Trustee's Name	Office (e.g. chair, treasurer,	committees (e.g. finance,			
	secretary)	executive)			
Rubain Dorancy	Chair	Executive, Finance, Policy			
Nicole Turner	Member	Education			
Kwesi McDavid	Member	Education			
Kenneth Halperin	Secretary	Executive, Finance, Policy			
Ericka Keller	Vice Chair	Executive			
Barbara Cockfield	Member	Executive, Education			
Adrian Brijadder	Treasurer	Finance			
Abenaa Frempong-Boadu	Member	Education			
Gregorio Mayers	Member	Executive, Finance, Policy			
Reverend Alfred Cockfield	Ex Officio Member	N/A			

Reverend Alfred Cockfield has served as the school leader since August 2020.

SCHOOL OVERVIEW

The mission of Lamad Academy Charter School (LACS) is to prepare and inspire students to successfully and enthusiastically pursue advanced mathematics and science education in their secondary and post-secondary career. By providing a rigorous, standards-based curriculum with a focus on mathematics and science, LACS provides our students with a competitive edge in this increasingly global marketplace and instills a true passion for these subjects, therefore increasing the likelihood they will pursue advanced studies in these areas and ultimately contribute as practitioners in these fields. LACS opened in August 2020, serving students in 6th grade in its first year, growing to capacity with students in 6th to 8th grades by our third year.

Equally committed to providing opportunities for low-income and minority students, the school primarily serves students from New York City Community School District 18, many of whom are growing up in neighborhoods that are plagued by unemployment, academic failure, poverty and crime. In CSD 18, only 38% of 6-8th grade students scored proficient on the 2018 New York State ELA exam and only 30% proficient in math. Given these statistics, which demonstrate significant and persistent underperformance, the majority of our incoming students have significant academic deficits and underdeveloped habits that predict academic success (i.e. regular school attendance, a strong work ethic, good study skills, etc.).

The LACS school model has been designed to optimize student potential and engagement and focus on outcomes so that the school will be able to achieve its mission and empower students for success in high school, college, and career. As our mission is to not only prepare but *inspire* students to pursue advanced study in math and science in high school and college, LACS will take the unique approach of integrating math and science in all subjects. The key goal of this integration to reinforce these skills in other subject areas by engaging students in scientific and mathematical communication, problem solving, science investigation activities and other higher-order thinking skills. The key design elements and the curriculum to be implemented support this goal through data-driven instruction combined with extended learning time and a cross-curricular approach. We believe that our ability to create and maintain a school culture driven by shared high expectations will be one of the most critical factors in ensuring the success and achievement of all students. Further, LACS will offer both extended day and extended year programming to provide students with the time on task, which we believe will be necessary to overcome academic deficits and to develop better habits for success.

In the 2020-21 school year, our first year of operation, LACS gave families the option for in-person or remote instruction, with a majority of families choosing the remote instruction option. About 20% of students attended in-person every day. All students, regardless of whether they attended in-person or remotely, were given devices and teachers utilized the platforms Google Classroom and IO Classroom.

To support students' social, mental, and emotional health, LACS offers a pre- and post-advisory program that serves as SEL checks at the beginning and end of day and has its own, internally-developed social-emotional curriculum. In addition, teachers take frequent temperature checks of

students' mood throughout the school day to ensure that students maintain engagement and to provide them with strategies that will help them to be accountable. LACS also has a full-time social worker on staff who provides support to all students experiencing social-emotional/wellness issues and to ensure that all families suffering from food and/or housing insecurities or other challenges receive the supplemental services they need.

FNROLLMENT SUMMARY

In the table below, provide the school's BEDS Day enrollment for each school year.

	School Enrollment by Grade Level and School Year													
School Year	K	1	2	3	4	5	6	7	8	9	10	11	12	Total
2020-21							69							69

GOAL 1: ENGLISH LANGUAGE ARTS

ELEMENTARY AND MIDDLE ENGLISH LANGUAGE ARTS

Goal 1: English Language Arts

Students will be proficient readers and writers of the English Language.

BACKGROUND

LACS utilizes the Engage NY ELA curriculum, which includes six modules that focus on reading, writing, listening, and speaking in response to high-quality texts. Each module is intended to last a quarter of a school year, and the modules will sequence and scaffold content that is aligned to the New York State Next Generation Learning Standards. Each module culminates in an end-of-module performance task that can provide information to educators on whether students in their classrooms are achieving the standards.

LACS pairs the Collections Curriculum with Engage NY ELA Curriculum to give students and teachers the ability to adapt lessons and to differentiate instruction as needed. Collections focuses on the development of students' ability to analyze complex texts, determine evidence, reason critically, and communicate thoughtfully. Collections also provides a multi-faceted digital and print approach that transcends the traditional anthology and resonates with today's students.

In addition, LACS uses the Step Up to Writing program, which teaches students the essential skills to be proficient writers. Students practice explicit, systematic instruction in all aspects of writing.

Students focus on informative/explanatory, opinion and narrative writing in depth. Within this program teachers use strategies to address all levels of student writing ability from basic skills in sentence and paragraph writing to develop research reports, across content areas especially in STEM topics.

LACS did not make any curricular changes during the 2020-2021 school year, but adjusted instructional delivery and implementation of curriculum to accommodate remote instruction.

METHOD

During 2020-21, the school(s) primarily used the following exam to assess student growth and achievement in ELA: i-Ready

RESULTS AND EVALUATION

LACS administered the i-Ready Reading Assessment to determine student academic achievement in ELA. The assessments were administered in January 2021. Since the 2020-2021 school year was LACS's first in operation, we only had one grade level, 6th grade, of students to be tested. Therefore, we did not have any students who would have been enrolled at the school for 2 years or more.

I-READY

2020-21 i-Ready Reading Assessment End of Year Results							
Measure	Subgroup	Target	Tested	Results	Met?		
Measure 1: Each year, the school's median percent progress to Annual Typical Growth of 3 rd through 8 th grade students will be equal to or greater than 100%.	All students	100%	53	43%	No		
Measure 2: Each year, the school's median percent progress to Annual Typical Growth of all 3 rd through 8 th grade students who were two or more grade levels below grade level in the fall will be equal to or greater than 110% by the spring assessment administration.	Low initial achievers	110%	100%	53	43%		
Measure 3: Each year, the median percent progress to Annual Typical Growth of 3 rd through 8 th grade students with disabilities at the school will be equal to or greater than the median percent progress to Annual Typical Growth of 3 rd through 8 th grade general education students at the school.	Students with disabilities	100%	N/A	N/A]	N/A		
Measure 4: Each year, 75% of 3 rd through 8 th grade students enrolled in at least their second year at the school will score at the <i>mid on-grade level</i> or above scale score for the year-end assessment.	2+ students	75%	N/A	N/A	N/A		

End of Year Growth on 2020-21 i-Ready Reading Assessment By All Students

Grades	Median Percent of Annual Typical Growth	Number Tested
6	43%	53
7		
8		i i
All	43%	53

End of Year Performance on 2020-21 i-Ready Reading Assessment By All Students and Students Enrolled in At Least Their Second Year

2020 0.000	All Stud	ents	Enrolled in at least their Second Year		
Grades	Percent Mid- On Grade Level or Above	Number Tested	Percent Mid- On Grade Level or Above	Number Tested	
6	10%	31	N/A	N/A	
7					
8					
All	10%	31	N/A	N/A	

SUMMARY OF THE ELEMENTARY AND MIDDLE ENGLISH LANGUAGE ARTS GOAL

The absolute goal cannot be measured as no students were enrolled for at least two years. Although we did not meet the 100% growth goal, we saw a reduction of students at risk for tier 3 from 70% to 58%.

ACTION PLAN

To address learning loss and to improve student achievement in ELA, LACS intends to move to block programming and implement a co-teaching model with one general education and one special education teacher in ELA. In addition, our Reading Specialist will continue to serve a dual role of providing both direct student intervention and support to the classroom teachers.

In response to the increasing social-emotional needs that impact students' academic achievement, LACS will be adding a guidance counselor and additional staffing on the social-emotional team. Further, we will be adding social-emotional resources in our extended day program, including an SEL community-based program.

GOAL 2: MATHEMATICS

ELEMENTARY AND MIDDLE MATHEMATICS

Goal 2: Mathematics

Students will demonstrate competency in the understanding and application of mathematical computation, modeling, reasoning, and problem solving.

BACKGROUND

LACS utilizes the Engage NY Math/Eureka Math curriculum that is aligned with the New York State Next Generation Learning Standards. The Math curriculum is structured around the essential instructional shifts needed to implement standards. The essential principles are focus, coherence, fluency, deep understanding, application, and dual intensity. These principles require that, at each grade level, students and teachers focus their time and energy on fewer topics, in order to form deeper understandings, gain greater skill and fluency, and more robustly apply what is learned. The math modules include a significant number of practice problems, which gives students lots of opportunities to practice and apply their knowledge. In addition, Engage NY/Eureka Math presents real world, life application relatable themes and problem solving that are integrated into math units, connecting to the school's focus on project-based learning. Rubrics that are included with the curriculum allow teachers to evaluate the quality, rigor, and alignment of their lessons.

LACS did not make any curricular changes during the 2020-2021 school year, but adjusted instructional delivery and implementation of curriculum to accommodate remote instruction.

METHOD

During 2020-21, the school(s) primarily used the following exam to assess student growth and achievement in mathematics: i-Ready

RESULTS AND EVALUATION

LACS administered the i-Ready Mathematics Assessment to determine student academic achievement in math. The assessments were administered in January 2021. Since the 2020-2021 school year was LACS's first in operation, we only had one grade level, 6th grade, of students to be tested. Therefore, we did not have any students who would have been enrolled at the school for 2 years or more.

I-READY

2020-21 i-Ready Mathematics Assessment End of Year Results								
Measure	Subgroup	Target	Tested	Results	Met?			

Measure 1: Each year, the school's median percent progress to Annual Typical Growth of 3 rd through 8 th grade students will be equal to or greater than 100%.	All students	100%	60	17%	No
Measure 2: Each year, the school's median percent progress to Annual Typical Growth of all 3 rd through 8 th grade students who were two or more grade levels below grade level in the fall will be equal to or greater than 110% by the spring assessment administration.	Low initial achievers	110%	60	17%	No
Measure 3: Each year, the median percent progress to Annual Typical Growth of 3 rd through 8 th grade students with disabilities at the school will be equal to or greater than the median percent progress to Annual Typical Growth of 3 rd through 8 th grade general education students at the school.	Students with disabilities	100%	N/A	N/A	N/A
Measure 4: Each year, 75% of 3 rd through 8 th grade students enrolled in at least their second year at the school will score at the <i>mid on-grade level</i> or above scale score for the year-end assessment.	2+ students	75%	N/A	N/A	N/A

End of Year Growth on 2020-21 i-Ready Mathematics Assessment By All Students

Grades	Median Percent of Annual Typical Growth	Number Tested
6	17%	60
7		
8		
All	17%	60

End of Year Performance on 2020-21 i-Ready Mathematics Assessment By All Students and Students Enrolled in At Least Their Second Year

2022 2022	All Stud	dents	Enrolled in at least their Second Year		
Grades	Percent Mid- On Grade Level or Above	Number Tested	Percent Mid- On Grade Level or Above	Number Tested	
6	4%	53	N/A	N/A	
7					
8					
All	4%	53	N/A	N/A	

SUMMARY OF THE ELEMENTARY AND MIDDLE MATHEMATICS GOAL

The absolute goal cannot be measured as no students were enrolled for at least two years. Although we did not meet our 100% growth goal, we had 32% of students with improved placements.

ACTION PLAN

LACS intends to move to block programming and implement a co-teaching model with one general education and one special education teacher in math. In addition, our Math Specialist will continue to serve a dual role of providing both direct student intervention and support to the classroom teachers.

In response to the increasing social-emotional needs that impact students' academic achievement, LACS will be adding a guidance counselor and additional staffing on the social-emotional team. Further, we will be adding social-emotional resources in our extended day program, including an SEL community-based program.

GOAL 3: SCIENCE

ELEMENTARY AND MIDDLE SCIENCE

Goal 3: Science

Students will use technology, mathematics, design principles, and scientific concepts to generate hypotheses, conduct and analyze investigations, and represent conclusions.

BACKGROUND

LACS implements FOSS as a foundational program in the science curriculum. FOSS is a research-based and proven inquiry-based science curriculum that provides meaningful science education for elementary and middle school students and prepares them for life in the 21st century. In addition, the FOSS program provides hands-on activities and readings in science. Students apply the scientific method, conduct experiments of their own design, and present their findings and expand their science knowledge, strengthen their thinking skills through investigations, the use of technology, science centered language development, outdoor studies, and engineering problems.

LACS pairs the FOSS kits with the Science and Technology Concepts™ curriculum to ensure that our students are receiving a rigorous foundational science curriculum and are fully prepared to enter a more advanced course of study of the sciences at the high school level. Science and Technology Concepts™ is an inquiry-centered science curriculum for grades K-10 developed by the Smithsonian Science Education Center. This comprehensive, research-based Next Generation Science Standards and New York Next Generation Learning Standards aligned science curriculum program, helps students build an understanding of important concepts in life science, earth science, and physical science along with technological design; learn critical thinking skills; and develop positive attitudes

toward science and technology. The program provides an instructional framework to help all students develop age-appropriate scientific habits while building on students' prior knowledge and experiences and allowing them to apply knowledge and problem-solving strategies in new contexts.

METHOD

LACS did not administer any formal assessments in science in the 2020-21 school year. LACS used teacher-made tests to gauge student progress.

RESULTS AND EVALUATION

Since LACS did not administer any formal assessments in science in the 2020-21 school year, we have no data from the 2020-21 school year to present.

SUMMARY OF THE ELEMENTARY AND MIDDLE SCIENCE GOAL

LACS is unable to measure achievement of its science goal in the 2020-21 school year.

ACTION PLAN

LACS intends to move to block programming and implement a co-teaching model with one general education and one special education teacher.

In response to the increasing social-emotional needs that impact students' academic achievement, LACS will be adding a guidance counselor and additional staffing on the social-emotional team. Further, we will be adding social-emotional resources in our extended day program, including an SEL community-based program.

GOAL 4: ESSA

Due to COVID-19 and the subsequent changes to the state's testing, accountability, and federal reporting requirements, the 2020-21 school accountability statuses are the same as those assigned for the 2019-20 school year. The 2019-20 accountability statuses were based on 2018-19 exam results. Assigned accountability designations and further context can be found https://english.com/html/english statuses were based on 2018-19 exam results.

Goal 7: Absolute Measure

Under the state's ESSA accountability system, the school is in good standing: the state has not identified the school for comprehensive or targeted improvement.

METHOD

Because *all* students are expected to meet the state's performance standards, the federal statute stipulates that various sub-populations and demographic categories of students among all tested students must meet the state standard in and of themselves aside from the overall school results. As New York State, like all states, is required to establish a specific system for making these

determinations for its public schools, charter schools do not have latitude in establishing their own performance levels or criteria of success for meeting the ESSA accountability requirements. Each year, the state issues School Report Cards that indicate a school's status under the state accountability system.

RESULTS AND EVALUATION

Since the 2020-2021 school year is Lamad's first year of operation, we are in Good Standing.

ADDITIONAL EVIDENCE

The 2020-21 school year was the first year of operation for LACS. Therefore, we did have an Accountability Status in either 2018-19 or 2019-20.

Accountability Status by Year

Year	Status
2018-19	N/A
2019-20	N/A
2020-21	Good Standing



Lamad Academy Charter School

2020-21 ACCOUNTABILITY PLAN PROGRESS REPORT

Submitted to the SUNY Charter Schools Institute on:

August 16, 2021

By Reverend Alfred Cockfield

1060 Clarkson Avenue, 4th Floor Brooklyn, NY 11212

833-465-2623

Frederick Underwood, Principal, prepared this 2020-21 Accountability Progress Report on behalf of the school's board of trustees:

	Board Position				
Trustee's Name	Office (e.g. chair, treasurer,	committees (e.g. finance,			
	secretary)	executive)			
Rubain Dorancy	Chair	Executive, Finance, Policy			
Nicole Turner	Member	Education			
Kwesi McDavid	Member	Education			
Kenneth Halperin	Secretary	Executive, Finance, Policy			
Ericka Keller	Vice Chair	Executive			
Barbara Cockfield	Member	Executive, Education			
Adrian Brijadder	Treasurer	Finance			
Abenaa Frempong-Boadu	Member	Education			
Gregorio Mayers	Member	Executive, Finance, Policy			
Reverend Alfred Cockfield	Ex Officio Member	N/A			

Reverend Alfred Cockfield has served as the school leader since August 2020.

SCHOOL OVERVIEW

The mission of Lamad Academy Charter School (LACS) is to prepare and inspire students to successfully and enthusiastically pursue advanced mathematics and science education in their secondary and post-secondary career. By providing a rigorous, standards-based curriculum with a focus on mathematics and science, LACS provides our students with a competitive edge in this increasingly global marketplace and instills a true passion for these subjects, therefore increasing the likelihood they will pursue advanced studies in these areas and ultimately contribute as practitioners in these fields. LACS opened in August 2020, serving students in 6th grade in its first year, growing to capacity with students in 6th to 8th grades by our third year.

Equally committed to providing opportunities for low-income and minority students, the school primarily serves students from New York City Community School District 18, many of whom are growing up in neighborhoods that are plagued by unemployment, academic failure, poverty and crime. In CSD 18, only 38% of 6-8th grade students scored proficient on the 2018 New York State ELA exam and only 30% proficient in math. Given these statistics, which demonstrate significant and persistent underperformance, the majority of our incoming students have significant academic deficits and underdeveloped habits that predict academic success (i.e. regular school attendance, a strong work ethic, good study skills, etc.).

The LACS school model has been designed to optimize student potential and engagement and focus on outcomes so that the school will be able to achieve its mission and empower students for success in high school, college, and career. As our mission is to not only prepare but *inspire* students to pursue advanced study in math and science in high school and college, LACS will take the unique approach of integrating math and science in all subjects. The key goal of this integration to reinforce these skills in other subject areas by engaging students in scientific and mathematical communication, problem solving, science investigation activities and other higher-order thinking skills. The key design elements and the curriculum to be implemented support this goal through data-driven instruction combined with extended learning time and a cross-curricular approach. We believe that our ability to create and maintain a school culture driven by shared high expectations will be one of the most critical factors in ensuring the success and achievement of all students. Further, LACS will offer both extended day and extended year programming to provide students with the time on task, which we believe will be necessary to overcome academic deficits and to develop better habits for success.

In the 2020-21 school year, our first year of operation, LACS gave families the option for in-person or remote instruction, with a majority of families choosing the remote instruction option. About 20% of students attended in-person every day. All students, regardless of whether they attended in-person or remotely, were given devices and teachers utilized the platforms Google Classroom and IO Classroom.

To support students' social, mental, and emotional health, LACS offers a pre- and post-advisory program that serves as SEL checks at the beginning and end of day and has its own, internally-developed social-emotional curriculum. In addition, teachers take frequent temperature checks of

students' mood throughout the school day to ensure that students maintain engagement and to provide them with strategies that will help them to be accountable. LACS also has a full-time social worker on staff who provides support to all students experiencing social-emotional/wellness issues and to ensure that all families suffering from food and/or housing insecurities or other challenges receive the supplemental services they need.

FNROLLMENT SUMMARY

In the table below, provide the school's BEDS Day enrollment for each school year.

School Enrollment by Grade Level and School Year														
School Year	K	1	2	3	4	5	6	7	8	9	10	11	12	Total
2020-21							69							69

GOAL 1: ENGLISH LANGUAGE ARTS

ELEMENTARY AND MIDDLE ENGLISH LANGUAGE ARTS

Goal 1: English Language Arts

Students will be proficient readers and writers of the English Language.

BACKGROUND

LACS utilizes the Engage NY ELA curriculum, which includes six modules that focus on reading, writing, listening, and speaking in response to high-quality texts. Each module is intended to last a quarter of a school year, and the modules will sequence and scaffold content that is aligned to the New York State Next Generation Learning Standards. Each module culminates in an end-of-module performance task that can provide information to educators on whether students in their classrooms are achieving the standards.

LACS pairs the Collections Curriculum with Engage NY ELA Curriculum to give students and teachers the ability to adapt lessons and to differentiate instruction as needed. Collections focuses on the development of students' ability to analyze complex texts, determine evidence, reason critically, and communicate thoughtfully. Collections also provides a multi-faceted digital and print approach that transcends the traditional anthology and resonates with today's students.

In addition, LACS uses the Step Up to Writing program, which teaches students the essential skills to be proficient writers. Students practice explicit, systematic instruction in all aspects of writing.

Students focus on informative/explanatory, opinion and narrative writing in depth. Within this program teachers use strategies to address all levels of student writing ability from basic skills in sentence and paragraph writing to develop research reports, across content areas especially in STEM topics.

LACS did not make any curricular changes during the 2020-2021 school year, but adjusted instructional delivery and implementation of curriculum to accommodate remote instruction.

METHOD

During 2020-21, the school(s) primarily used the following exam to assess student growth and achievement in ELA: i-Ready

RESULTS AND EVALUATION

LACS administered the i-Ready Reading Assessment to determine student academic achievement in ELA. The assessments were administered in January 2021. Since the 2020-2021 school year was LACS's first in operation, we only had one grade level, 6th grade, of students to be tested. Therefore, we did not have any students who would have been enrolled at the school for 2 years or more.

I-READY

2020-21 i-Ready Reading Assessment End of Year Results							
Measure	Subgroup	Target	Tested	Results	Met?		
Measure 1: Each year, the school's median percent progress to Annual Typical Growth of 3 rd through 8 th grade students will be equal to or greater than 100%.	All students	100%	53	43%	No		
Measure 2: Each year, the school's median percent progress to Annual Typical Growth of all 3 rd through 8 th grade students who were two or more grade levels below grade level in the fall will be equal to or greater than 110% by the spring assessment administration.	Low initial achievers	110%	100%	53	43%		
Measure 3: Each year, the median percent progress to Annual Typical Growth of 3 rd through 8 th grade students with disabilities at the school will be equal to or greater than the median percent progress to Annual Typical Growth of 3 rd through 8 th grade general education students at the school.	Students with disabilities	100%	N/A	N/A]	N/A		
Measure 4: Each year, 75% of 3 rd through 8 th grade students enrolled in at least their second year at the school will score at the <i>mid on-grade level</i> or above scale score for the year-end assessment.	2+ students	75%	N/A	N/A	N/A		

End of Year Growth on 2020-21 i-Ready Reading Assessment By All Students

Grades	Median Percent of Annual Typical Growth	Number Tested
6	43%	53
7		
8		
All	43%	53

End of Year Performance on 2020-21 i-Ready Reading Assessment By All Students and Students Enrolled in At Least Their Second Year

	All Stud	ents	Enrolled in at least their Secon Year		
Grades	Percent Mid- On Grade Level or Above	Number Tested	Percent Mid- On Grade Level or Above	Number Tested	
6	10%	31	N/A	N/A	
7					
8					
All	10%	31	N/A	N/A	

SUMMARY OF THE ELEMENTARY AND MIDDLE ENGLISH LANGUAGE ARTS GOAL

The absolute goal cannot be measured as no students were enrolled for at least two years. Although we did not meet the 100% growth goal, we saw a reduction of students at risk for tier 3 from 70% to 58%.

ACTION PLAN

To address learning loss and to improve student achievement in ELA, LACS intends to move to block programming and implement a co-teaching model with one general education and one special education teacher in ELA. In addition, our Reading Specialist will continue to serve a dual role of providing both direct student intervention and support to the classroom teachers.

In response to the increasing social-emotional needs that impact students' academic achievement, LACS will be adding a guidance counselor and additional staffing on the social-emotional team. Further, we will be adding social-emotional resources in our extended day program, including an SEL community-based program.

GOAL 2: MATHEMATICS

ELEMENTARY AND MIDDLE MATHEMATICS

Goal 2: Mathematics

Students will demonstrate competency in the understanding and application of mathematical computation, modeling, reasoning, and problem solving.

BACKGROUND

LACS utilizes the Engage NY Math/Eureka Math curriculum that is aligned with the New York State Next Generation Learning Standards. The Math curriculum is structured around the essential instructional shifts needed to implement standards. The essential principles are focus, coherence, fluency, deep understanding, application, and dual intensity. These principles require that, at each grade level, students and teachers focus their time and energy on fewer topics, in order to form deeper understandings, gain greater skill and fluency, and more robustly apply what is learned. The math modules include a significant number of practice problems, which gives students lots of opportunities to practice and apply their knowledge. In addition, Engage NY/Eureka Math presents real world, life application relatable themes and problem solving that are integrated into math units, connecting to the school's focus on project-based learning. Rubrics that are included with the curriculum allow teachers to evaluate the quality, rigor, and alignment of their lessons.

LACS did not make any curricular changes during the 2020-2021 school year, but adjusted instructional delivery and implementation of curriculum to accommodate remote instruction.

METHOD

During 2020-21, the school(s) primarily used the following exam to assess student growth and achievement in mathematics: i-Ready

RESULTS AND EVALUATION

LACS administered the i-Ready Mathematics Assessment to determine student academic achievement in math. The assessments were administered in January 2021. Since the 2020-2021 school year was LACS's first in operation, we only had one grade level, 6th grade, of students to be tested. Therefore, we did not have any students who would have been enrolled at the school for 2 years or more.

I-READY

2020-21 i-Ready Mathematics Assessment End of Year Results								
Measure	Subgroup	Target	Tested	Results	Met?			

Measure 1: Each year, the school's median percent progress to Annual Typical Growth of 3 rd through 8 th grade students will be equal to or greater than 100%.	All students	100%	60	17%	No
Measure 2: Each year, the school's median percent progress to Annual Typical Growth of all 3 rd through 8 th grade students who were two or more grade levels below grade level in the fall will be equal to or greater than 110% by the spring assessment administration.	Low initial achievers	110%	60	17%	No
Measure 3: Each year, the median percent progress to Annual Typical Growth of 3 rd through 8 th grade students with disabilities at the school will be equal to or greater than the median percent progress to Annual Typical Growth of 3 rd through 8 th grade general education students at the school.	Students with disabilities	100%	N/A	N/A	N/A
Measure 4: Each year, 75% of 3 rd through 8 th grade students enrolled in at least their second year at the school will score at the <i>mid on-grade level</i> or above scale score for the year-end assessment.	2+ students	75%	N/A	N/A	N/A

End of Year Growth on 2020-21 i-Ready Mathematics Assessment By All Students

Grades	Median Percent of Annual Typical Growth	Number Tested
6	17%	60
7		
8		
All	17%	60

End of Year Performance on 2020-21 i-Ready Mathematics Assessment By All Students and Students Enrolled in At Least Their Second Year

	All Students		Enrolled in at least their Second Year		
Grades	Percent Mid- On Grade Level or Above	Number Tested	Percent Mid- On Grade Level or Above	Number Tested	
6	4%	53	N/A	N/A	
7					
8					
All	4%	53	N/A	N/A	

SUMMARY OF THE ELEMENTARY AND MIDDLE MATHEMATICS GOAL

The absolute goal cannot be measured as no students were enrolled for at least two years. Although we did not meet our 100% growth goal, we had 32% of students with improved placements.

ACTION PLAN

LACS intends to move to block programming and implement a co-teaching model with one general education and one special education teacher in math. In addition, our Math Specialist will continue to serve a dual role of providing both direct student intervention and support to the classroom teachers.

In response to the increasing social-emotional needs that impact students' academic achievement, LACS will be adding a guidance counselor and additional staffing on the social-emotional team. Further, we will be adding social-emotional resources in our extended day program, including an SEL community-based program.

GOAL 3: SCIENCE

ELEMENTARY AND MIDDLE SCIENCE

Goal 3: Science

Students will use technology, mathematics, design principles, and scientific concepts to generate hypotheses, conduct and analyze investigations, and represent conclusions.

BACKGROUND

LACS implements FOSS as a foundational program in the science curriculum. FOSS is a research-based and proven inquiry-based science curriculum that provides meaningful science education for elementary and middle school students and prepares them for life in the 21st century. In addition, the FOSS program provides hands-on activities and readings in science. Students apply the scientific method, conduct experiments of their own design, and present their findings and expand their science knowledge, strengthen their thinking skills through investigations, the use of technology, science centered language development, outdoor studies, and engineering problems.

LACS pairs the FOSS kits with the Science and Technology Concepts™ curriculum to ensure that our students are receiving a rigorous foundational science curriculum and are fully prepared to enter a more advanced course of study of the sciences at the high school level. Science and Technology Concepts™ is an inquiry-centered science curriculum for grades K-10 developed by the Smithsonian Science Education Center. This comprehensive, research-based Next Generation Science Standards and New York Next Generation Learning Standards aligned science curriculum program, helps students build an understanding of important concepts in life science, earth science, and physical science along with technological design; learn critical thinking skills; and develop positive attitudes

toward science and technology. The program provides an instructional framework to help all students develop age-appropriate scientific habits while building on students' prior knowledge and experiences and allowing them to apply knowledge and problem-solving strategies in new contexts.

METHOD

LACS did not administer any formal assessments in science in the 2020-21 school year. LACS used teacher-made tests to gauge student progress.

RESULTS AND EVALUATION

Since LACS did not administer any formal assessments in science in the 2020-21 school year, we have no data from the 2020-21 school year to present.

SUMMARY OF THE ELEMENTARY AND MIDDLE SCIENCE GOAL

LACS is unable to measure achievement of its science goal in the 2020-21 school year.

ACTION PLAN

LACS intends to move to block programming and implement a co-teaching model with one general education and one special education teacher.

In response to the increasing social-emotional needs that impact students' academic achievement, LACS will be adding a guidance counselor and additional staffing on the social-emotional team. Further, we will be adding social-emotional resources in our extended day program, including an SEL community-based program.

GOAL 4: ESSA

Due to COVID-19 and the subsequent changes to the state's testing, accountability, and federal reporting requirements, the 2020-21 school accountability statuses are the same as those assigned for the 2019-20 school year. The 2019-20 accountability statuses were based on 2018-19 exam results. Assigned accountability designations and further context can be found https://english.com/html/english statuses were based on 2018-19 exam results.

Goal 7: Absolute Measure

Under the state's ESSA accountability system, the school is in good standing: the state has not identified the school for comprehensive or targeted improvement.

METHOD

Because *all* students are expected to meet the state's performance standards, the federal statute stipulates that various sub-populations and demographic categories of students among all tested students must meet the state standard in and of themselves aside from the overall school results. As New York State, like all states, is required to establish a specific system for making these

determinations for its public schools, charter schools do not have latitude in establishing their own performance levels or criteria of success for meeting the ESSA accountability requirements. Each year, the state issues School Report Cards that indicate a school's status under the state accountability system.

RESULTS AND EVALUATION

Since the 2020-2021 school year is Lamad's first year of operation, we are in Good Standing.

ADDITIONAL EVIDENCE

The 2020-21 school year was the first year of operation for LACS. Therefore, we did have an Accountability Status in either 2018-19 or 2019-20.

Accountability Status by Year

Year	Status
2018-19	N/A
2019-20	N/A
2020-21	Good Standing

LAMAD ACADEMY CHARTER SCHOOL

Financial Statements

June 30, 2021

LAMAD ACADEMY CHARTER SCHOOL

Financial Statements

June 30, 2021

Contents	Page
Independent Auditors' Report	1-2
Statement of Financial Position	3
Statement of Activities	4
Statement of Functional Expenses	5
Statement of Cash Flows	6
Notes to the Financial Statements	7-11
Schedules of Activities for the year ended June 30, 2021 and the period from October 30, 2018 (date of inception) to June 30, 2020	12
Independent Auditors' Report on Internal Control Over Financial Reporting and on Compliance and Other Matters based on an Audit of Financial Statements Performed in Accordance with	
Government Auditing Standards	13-14



40 Wall Street, 32nd Floor New York, NY 10005 T 212 785 0100 F 212 785 9168 www.ncheng.com

Independent Auditors' Report

To the Board of Trustees of Lamad Academy Charter School

Report on the financial statements

We have audited the accompanying financial statements of Lamad Academy Charter School, which comprise the statement of financial position as of June 30, 2021, and the related statements of activities, functional expenses and cash flows for the period from October 30, 2018 (date of inception) to June 30, 2021, and the related notes to the financial statements.

Management's responsibility for the financial statements

Management is responsible for the preparation and fair presentation of these financial statements in accordance with accounting principles generally accepted in the United States of America, this includes the design, implementation, and maintenance of internal control relevant to the preparation and fair presentation of financial statements that are free from material misstatement, whether due to fraud or error.

Auditors' responsibility

Our responsibility is to express an opinion on these financial statements based on our audit. We conducted our audit in accordance with auditing standards generally accepted in the United States of America and the standards applicable to financial audit contained in Government Auditing Standards, issued by the Comptroller General of the United States. Those standards require that we plan and perform the audit to obtain reasonable assurance about whether the financial statements are free from material misstatement.

An audit involves performing procedures to obtain audit evidence about the amounts and disclosures in the financial statements. The procedures selected depend on the auditor's judgment, including the assessment of the risks of material misstatement of the financial statements, whether due to fraud or error. In making those risk assessments, the auditor considers internal control relevant to the entity's preparation and fair presentation of the financial statements in order to design audit procedures that are appropriate in the circumstances, but not for the purpose of expressing an opinion on the effectiveness of the entity's internal control. Accordingly, we express no such opinion. An audit also includes evaluating the appropriateness of accounting policies used and the reasonableness of significant accounting estimates made by management, as well as evaluating the overall presentation of the financial statements.

We believe that the audit evidence we have obtained is sufficient and appropriate to provide a basis for our audit opinion.

Opinion

In our opinion, the financial statements referred to above present fairly, in all material respects, the financial position of Lamad Academy Charter School as of June 30, 2021, and the changes in its net assets and its cash flows for the period from October 30, 2018 (date of inception) to June 30, 2021 in accordance with accounting principles generally accepted in the United States of America.

Report on supplementary information

Our audit was conducted for the purpose of forming an opinion on the financial statements as a whole. The accompanying supplementary financial information included in the schedules of activities is presented for the purpose of additional analysis and is not a required part of the financial statements. Such information is the responsibility of management and was derived from and relates directly to the underlying accounting and other records used to prepare the financial statements. The information has been subjected to the auditing procedures applied in the audit of the financial statements and certain additional procedures, including comparing and reconciling such information directly to the underlying accounting and other records used to prepare the financial statements or to the financial statements themselves, and other additional procedures in accordance with auditing standards generally accepted in the United States of America. In our opinion, the information is fairly stated in all material respects in relation to the financial statements as a whole.

Other reporting required by government auditing standards

In accordance with Government Auditing Standards, we have also issued our report dated October 22, 2021, on our consideration of Lamad Academy Charter School's internal control over financial reporting and on our tests of its compliance with certain provisions of laws, regulations, contracts and grant agreements and other matters. The purpose of that report is to describe the scope of our testing of internal control over financial reporting and compliance and the results of that testing, and not to provide an opinion on the internal control over financial reporting or on compliance. That report is an integral part of an audit performed in accordance with Government Auditing Standards in considering Lamad Academy Charter School's internal control over financial reporting and compliance.

NChing LLP

New York, New York October 22, 2021



Lamad Academy Charter School Statement of Financial Position

As of June 30, 2021

Assets	
Cash	\$ 226,674
Grants receivable	79,851
Prepaid expenses	32,344
Reserve - contingency	25,001
Property and equipment, net	841,861
Total assets	\$ 1,205,731
Liabilities and Net Assets	
Liabilities	
Accounts payable and accrued expenses	\$ 151,183
Accrued salaries and other payroll-related expenses	56,435
Loans payable	 569,617
Total liabilities	 777,235
Net Assets	
Net assets without donor restrictions	
Undesignated	340,592
Reserve - contingency	25,001
Net assets with donor restriction	62,903
Total net assets	428,496
Total liabilities and net assets	\$ 1,205,731

Lamad Academy Charter School Statement of Activities

Period from October 30, 2018 (Date of Inception) to June 30, 2021

	Without Donor Restrictions	With Donor Restrictions	Total
Revenue, Gains and Other Support		11050110010115	1000
General education	\$ 1,097,170	\$ -	\$ 1,097,170
Special education	267,724	· -	267,724
Federal title and stimulus income	963,919	_	963,919
State income	8,990	-	8,990
Contributions	174,704	345,000	519,704
Other income	35	-	35
Net assets released from restrictions	282,097	(282,097)	
Total revenue, gains and other support	2,794,639	62,903	2,857,542
Expenses Program expenses Regular education Special education	1,294,284 555,589	 	1,294,284 555,589
Total program expenses	1,849,873		1,849,873
Supporting services			
Management and general	573,517	-	573,517
Fund-raising	5,656		5,656
Total supporting services expenses	579,173		579,173
Total program and supporting services expenses	2,429,046		2,429,046
Change in net assets	365,593	62,903	428,496
Net assets - beginning of period			
Net assets - end of period	\$ 365,593	\$ 62,903	\$ 428,496

The accompanying notes are an integral part of this financial statement.

Lamad Academy Charter School

Statement of Functional Expenses
Period from October 30, 2018 (Date of Inception) to June 30, 2021

						Total
	Program Services			Supportin	Program	
	Regular	Special	Total		Fund-	and
	Education	Education	Programs	Management	raising	Supporting
Personnel services costs						
Administrative staff personnel	\$ 443,746	\$ 253,852	\$ 697,598	\$ 250,942	\$ 3,700	\$ 952,240
Instructional personnel	362,639	93,984	456,623			456,623
Total personnel services costs	806,385	347,836	1,154,221	250,942	3,700	1,408,863
Operating expenses						
Fringe benefits and payroll taxes	108,874	47,200	156,074	35,553	524	192,151
Professional fees	37,254	16,151	53,405	197,934	179	251,518
Insurance	13,240	5,740	18,980	4,324	64	23,368
Utilities	2,252	976	3,228	4,375	11	7,614
Supplies and materials	22,928	8,881	31,809	-	-	31,809
Equipment and furnishings	12,349	5,354	17,703	4,033	59	21,795
Staff development	7,196	3,120	10,316	2,350	35	12,701
Marketing and recruiting	90,847	37,540	128,387	16,620	245	145,252
Technology	54,139	23,471	77,610	17,679	261	95,550
Student services	18,714	7,249	25,963	-	-	25,963
Office expense	26,818	11,628	38,446	8,757	129	47,332
Depreciation	93,288	40,443	133,731	30,464	449	164,644
Other				486		486
Total operating expenses	487,899	207,753	695,652	322,575	1,956	1,020,183
Total expenses	\$ 1,294,284	\$ 555,589	\$ 1,849,873	\$ 573,517	\$ 5,656	\$ 2,429,046

The accompanying notes are an integral part of this financial statement.

Lamad Academy Charter School

Statement of Cash Flows

Period from October 30, 2018 (Date of Inception) to June 30, 2021

Cash flows from operating activities Change in net assets Adjustment to reconcile change in net assets to net cash provided by operating activities	\$	428,496
Depreciation Changes in appreting assets and liabilities		164,644
Changes in operating assets and liabilities Grants receivable		(79,851)
Prepaid expenses		(32,344)
Accounts payable and accrued expenses		151,183
Accrued salaries and other payroll-related expenses		56,435
Net cash provided by operating activities		688,563
Cash flows from investing activities		
Reserve - contingency		(25,001)
Purchase of property and equipment	(1	1,006,505)
Net cash used in investing activities	(1	1,031,506)
Cash flows from financing activities		
Proceeds from loans payable		569,617
Net cash provided by financing activities		569,617
Net change in cash		226,674
Cash - beginning of period		,
	Ф.	226.674
Cash - end of period	<u> </u>	226,674

Lamad Academy Charter School Notes to the Financial Statements June 30, 2021

Note 1 Organization

Lamad Academy Charter School ("LACS") is an educational not-for-profit institution formed to operate a charter school in accordance with an agreement with the Board of Regents of the University of the State of New York under a provisional charter valid until January 2, 2024.

LACS is a middle school that opened in September 2020 in Brooklyn, New York. LACS prepares and inspires students to pursue advanced mathematics and science education successfully and enthusiastically in their secondary and post-secondary careers. LACS provides students in an academically rigorous standards-based curriculum with a principal emphasis on mathematics and science.

Note 2 Summary of significant accounting policies

Basis of presentation and use of estimates. The financial statements have been prepared in conformity with accounting principles generally accepted in the United States of America ("U.S. GAAP"), which requires management to make estimates and assumptions that affect the reported amounts of assets and liabilities and disclosure of contingent assets and liabilities at the date of the financial statements and the reported amounts of revenues and expenses during the reporting period. Actual results could differ from those estimates.

Financial statements presentation. The financial statements of LACS have been prepared in accordance with U.S. GAAP, which require LACS to report information regarding its financial position and activities according to the following net asset classifications:

Net assets without donor restrictions. Net assets that are not subject to donor-imposed restrictions and may be expended for any purpose in performing the primary objectives of LACS. These net assets may be used at the discretion of LACS' management and the Board of Trustees.

Net assets with donor restrictions. Net assets subject to stipulations imposed by donors, and grantors. Some donor restrictions are temporary in nature; those restrictions will be met by actions of LACS or by the passage of time. Other donor restrictions are perpetual in nature, whereby the donor has stipulated the funds be maintained in perpetuity.

Cash. LACS maintains its cash in bank deposit accounts which, at times, may exceed federally insured limits. LACS has not experienced any losses in such accounts and believes it is not exposed to any significant credit risk on cash.

Grants receivable. Grants receivable is recorded at net realizable value. The allowance for doubtful accounts is LACS' best estimate of the amount of probable credit losses in existing receivables. Management determines the allowance based on historical write-off experience and reviews its allowance for doubtful accounts periodically. Past due balances are reviewed individually for collectability. There are no allowances recorded at June 30, 2021, as management believes all amounts are collectable.

Lamad Academy Charter School Notes to the Financial Statements June 30, 2021

Note 2 Summary of significant accounting policies - (continued)

Property and equipment. Property and equipment are recorded at cost and are depreciated using the straight-line method over the estimated useful lives of the assets.

Reserve - contingency. Under the provisions of its charter, LACS is required to establish an escrow account to pay for legal and audit expenses that would be associated with a dissolution, should such event occur.

Donated goods and services. LACS is located in a New York City Department of Education facility. LACS utilizes approximately 12,600 square feet of classrooms and approximately 11,200 square feet of common areas at no charge. In addition, LACS received donated maintenance/security, utilities, and food services from the local school district. For the period from October 30, 2018 (date of inception) to June 30, 2021, LACS was unable to determine a value for these services.

Revenue recognition. LACS recognizes revenue from the state and local governments based on LACS' charter status and the number of students enrolled. Such revenue is recorded when services are performed, in accordance with the charter agreement. The New York State Education Department mandates the rate per pupil. Such revenue is recognized ratably over the related school year in which it is earned.

Part of LACS' grants and contracts revenue is recognized when qualifying expenditures are incurred and/or services are provided to the students during the applicable school year. Funds received in advance, or any unspent funds for which qualifying expenditures have not been incurred, are recorded as refundable advances. Any unspent amounts usually are returned to the granting agency. However, the granting agency can approve that those amounts be applied to a future grant period.

Contributions are recognized when the donor makes a promise to give to LACS, that is, in substance, unconditional. Contributions that are restricted by the donor are reported as increases in net assets without donor restrictions if the restrictions expire in the fiscal year in which the contributions are recognized. All other donor- restricted contributions are reported as increases in net assets with donor restrictions. When a restriction expires, net assets with donor restrictions are reclassified to net assets without donor restrictions.

Income taxes. LACS is tax-exempt under Section 501 (c)(3) of the Internal Revenue Code ("IRC") and has been classified as a publicly supported organization as described in IRC sections 509(A)(1) and 170(B)(1)(A)(II).

Lamad Academy Charter School Notes to the Financial Statements

June 30, 2021

Note 2 Summary of significant accounting policies - (continued)

Accounting principles generally accepted in the United States of America require management to evaluate tax positions taken and recognize a tax liability (or asset) if LACS has taken an uncertain position that more likely than not would not be sustained upon examination by taxing authorities. Management has analyzed the tax positions taken and has concluded that, as of June 30, 2021, there are no uncertain positions taken or expected to be taken that would require recognition or disclosure in the financial statement.

LACS is subject to income tax examination by federal, state, or local tax authorities for years after June 30, 2018.

Functional allocation of expenses. The financial statements report certain categories of expenses that are attributable to more than one program or support function. Therefore, these expenses require allocation on a reasonable basis that is consistently applied. These expenses, including personnel services costs, fringe benefits and payroll taxes, professional fees and marketing and recruiting, are allocated on the basis of time and effort.

Note 3 Liquidity and availability

LACS operates with a balanced budget for each fiscal year based on the revenues expected to be available to fund anticipated expenses. LACS considers general expenditures to consist of all expenses related to its ongoing program activities, and the expenses related to general and administrative and fundraising activities undertaken to support those activities.

LACS regularly monitors liquidity to meet its operating needs and other commitments and obligations, while seeking to maximize the investment of its available funds. Management prepares regular cash flow projections to determine liquidity needs and has a policy to maintain liquid financial assets on an ongoing basis sufficient to cover 90 days of general expenditures. Financial assets in excess of daily cash requirements are invested in interest-bearing accounts.

LACS' financial assets as of June 30, 2021 are available within one year to meet cash needs for general expenditures are summarized as follows:

Cash	\$ 226,674
Grants receivable	 79,851
Less: net assets with donor restrictions	306,525 (62,903)
	(02,703)
Financial assets available to meet general expenditures over the next twelve months	\$ 243,622

Note 4 Property and equipment

Property and equipment consist of the following at June 30, 2021:

Equipment	\$ 393,608
Leasehold improvements	612,897
Total property and equipment Less: accumulated depreciation	1,006,505 (164,644)
Property and equipment, net	\$ 841,861

Note 5 Loans payable

In April 2021, LACS received an Economic Injury Disaster Loan ("EIDL") in the amount of \$437,000 from Small Business Administration. The EIDL bears interest at 2.75% per annum and requires monthly principal and interest payment of \$1,876 starting from November 2022. The loan will mature in April 2051. The balance of EIDL at June 30, 2021 was \$437,000.

In April 2021, LACS received a Paycheck Protection Program ("PPP") loan in the amount of \$132,617 under the Coronavirus Aid, Relief, and Economic Security Act. The PPP loan bears interest at .98% per annum and will mature in April 2026. The PPP loan and accrued interest allow for forgiveness based on the bank's evaluation of LACS' use of such proceeds. The balance of the PPP loan at June 30, 2021 was \$132,617.

Future annual principal payments required for each of the next five years and in the aggregate thereafter are as follows:

2022	\$ -
2023	6,975
2024	10,705
2025	11,003
2026	11,310
Thereafter	397,007
	\$ 437,000

Note 6 Net assets

Net assets with donor restrictions are restricted to future programs. Net assets with donor restrictions were \$62,903 as of June 30, 2021.

Lamad Academy Charter School Notes to the Financial Statements June 30, 2021

Note 7 Concentrations of risk

LACS received approximately 48% of its operating revenue, which is subject to specific requirements, from per pupil funding from the New York State Education Department for the period from October 30, 2018 (date of inception) to June 30, 2021. Additionally, LACS' grants receivable consists of approximately 88% from the New York State Education Department as of June 30, 2021.

Note 8 Commitments and contingencies

LACS participates in a number of federal and state programs. These programs require that LACS comply with certain requirements of laws, regulations, contracts, and grant agreements applicable to the programs in which it participates. All funds expended in connection with government grants and contracts are subject to audit by government agencies. While the ultimate liability, if any, from such audits of government and contracts by government agencies is presently not determinable, it should not, in the opinion of the management, have a material effect on LACS' financial position or results of operations. Accordingly, no provision for any such liability that may result has been made in the accompanying financial statements.

Note 9 Potential impact of the pandemic

In December 2019, an outbreak of a novel strain of coronavirus ("COVID-19") originated in Wuhan, China and has since spread to other countries, including the U.S. On March 11, 2020, the World Health Organization characterized COVID-19 as a pandemic. As a result of the pandemic, LACS began the 2021-2022 school year with a combined model that offers parents the option to choose between distance learning or onsite learning. The ultimate effect of COVID-19 on LACS and its future operations cannot presently be determined.

Note 10 Subsequent events

Management has evaluated subsequent events through October 22, 2021, the date that the financial statements were available to be issued. Based on this evaluation, management has determined that no subsequent events have occurred which require disclosure in the financial statements.

Lamad Academy Charter School Schedules of Activities

Year ended June 30, 2021 and period from October 30, 2018 (date of inception) to June 30, 2020

		Period from October 30,	
		2018 (date of	
	Year ended	inception) to	
	June 30, 2021	June 30, 2020	Total
General education	\$ 1,097,170	\$ -	\$ 1,097,170
Special education	267,724	-	267,724
Federal title and stimulus income	165,420	798,499	963,919
State income	8,990	-	8,990
Contributions	80,355	439,349	519,704
Other income	18	17	35
Total revenue, gains and other support	1,619,677	1,237,865	2,857,542
Personnel services costs			
Administrative staff personnel	591,356	360,884	952,240
Instructional personnel	456,623		456,623
Total personnel services costs	1,047,979	360,884	1,408,863
Operating expenses			
Fringe benefits and payroll taxes	160,656	31,495	192,151
Professional fees	174,690	76,828	251,518
Insurance	21,063	2,305	23,368
Utilities	892	6,722	7,614
Supplies and materials	29,205	2,604	31,809
Equipment and furnishings	11,142	10,653	21,795
Staff development	8,360	4,341	12,701
Marketing and recruiting	66,361	78,891	145,252
Technology	84,939	10,611	95,550
Student services	24,319	1,644	25,963
Office expense	29,814	17,518	47,332
Depreciation	164,228	416	164,644
Other	296	190	486
Total operating expenses	775,965	244,218	1,020,183
Total expenses	1,823,944	605,102	2,429,046
Change in net assets	\$ (204,267)	\$ 632,763	\$ 428,496



40 Wall Street, 32nd Floor New York, NY 10005 T 212 785 0100 F 212 785 9168 www.ncheng.com

Independent Auditors' Report on Internal Control over Financial Reporting and on Compliance and Other Matters based on an Audit of Financial Statements Performed in Accordance with Government Auditing Standards

To the Board of Trustees of Lamad Academy Charter School

We have audited, in accordance with the auditing standards generally accepted in the United States of America and the standards applicable to financial audits contained in Government Auditing Standards issued by the Comptroller General of the United States, the financial statements of Lamad Academy Charter School, which comprise the statement of financial position as of June 30, 2021, and the related statements of activities, functional expenses and cash flows for the period from October 30, 2018 (date of inception) to June 30, 2021, and the related notes to the financial statements, and have issued our report thereon dated October 22, 2021.

Internal control over financial reporting

In planning and performing our audit of the financial statements, we considered Lamad Academy Charter School's internal control over financial reporting (internal control) to determine the audit procedures that are appropriate in the circumstances for the purpose of expressing our opinion on the financial statements, but not for the purpose of expressing an opinion on the effectiveness of Lamad Academy Charter School's internal control. Accordingly, we do not express an opinion on the effectiveness of the Lamad Academy Charter School's internal control.

A deficiency in internal control exists when the design or operation of a control does not allow management or employees, in the normal course of performing their assigned functions, to prevent, or detect and correct, misstatements on a timely basis. A material weakness is a deficiency, or a combination of deficiencies, in internal control, such that there is a reasonable possibility that a material misstatement of the entity's financial statements will not be prevented, or detected and corrected on a timely basis. A significant deficiency is a deficiency, or a combination of deficiencies, in internal control that is less severe than a material weakness, yet important enough to merit attention by those charged with governance.

Our consideration of internal control was for the limited purpose described in the first paragraph of this section and was not designed to identify all deficiencies in internal control that might be material weaknesses or significant deficiencies. Given these limitations, during our audit we did not identify any deficiencies in internal control that we consider to be material weaknesses. However, material weaknesses may exist that have not been identified.

Compliance and other matters

As part of obtaining reasonable assurance about whether Lamad Academy Charter School's financial statements are free of material misstatement, we performed tests of its compliance with certain provisions of laws, regulations, contracts and grant agreements, noncompliance with which could have a direct and material effect on the determination of financial statement amounts. However, providing an opinion on compliance with those provisions was not an objective of our audit, and accordingly, we do not express such an opinion. The results of our tests disclosed no instances of noncompliance or other matters that are required to be reported under Government Auditing Standards.


Purpose of this report

The purpose of this report is solely to describe the scope of our testing of internal control and compliance and the results of that testing, and not to provide an opinion on the effectiveness of Lamad Academy Charter School's internal control or on compliance. This report is an integral part of an audit performed in accordance with Government Auditing Standards in considering the Lamad Academy Charter School's internal control and compliance. Accordingly, this communication is not suitable for any other purpose.

NChing LLP

New York, New York October 22, 2021





"A teacher has not taught until the student has learned"

1060 Clarkson Avenue, 4th Fl, Brooklyn NY 11212

Phone: 833 GO-LAMAD 929.777.4230 www.lamadacademy.org

October 22, 2021

NCheng LLP 40 Wall Street, 32nd Floor New York, New York 10005

This representation letter is provided in connection with your audit of the financial statements of Lamad Academy Charter School, which comprise the statement of financial position as of June 30, 2021, and the related statements of activities, functional expenses, and cash flows for the period from October 30, 2018 (date of inception) to June 30, 2021, and the related notes to the financial statements, for the purpose of expressing an opinion as to whether the financial statements are presented fairly, in all material respects, in accordance with accounting principles generally accepted in the United States (U.S. GAAP).

Certain representations in this letter are described as being limited to matters that are material. Items are considered material, regardless of size, if they involve an omission or misstatement of accounting information that, in light of surrounding circumstances, makes it probable that the judgment of a reasonable person relying on the information would be changed or influenced by the omission or misstatement. An omission or misstatement that is monetarily small in amount could be considered material as a result of qualitative factors.

We confirm, to the best of our knowledge and belief, as of October 22, 2021, the following representations made to you during your audit.

Financial Statements

- 1) We have fulfilled our responsibilities, as set out in the terms of the audit engagement letter dated April 30, 2021 including our responsibility for the preparation and fair presentation of the financial statements in accordance with U.S. GAAP.
- 2) The financial statements referred to above are fairly presented in conformity with U.S. GAAP.
- 3) We acknowledge our responsibility for the design, implementation, and maintenance of internal control relevant to the preparation and fair presentation of financial statements that are free from material misstatement, whether due to fraud or error.
- 4) We acknowledge our responsibility for the design, implementation, and maintenance of internal control to prevent and detect fraud.
- 5) Significant assumptions we used in making accounting estimates, including those measured at fair value, are reasonable.
- 6) Related party relationships and transactions have been appropriately accounted for and disclosed in accordance with U.S. GAAP.

- 7) All events subsequent to the date of the financial statements and for which U.S. GAAP requires adjustment or disclosure have been adjusted or disclosed.
- 8) We are in agreement with the adjusting journal entries you have proposed, and they have been posted to the Lamad Academy Charter School' accounts.
- 9) The effects of all known actual or possible litigation, claims, and assessments have been accounted for and disclosed in accordance with U.S. GAAP.
- 10) Material concentrations have been appropriately disclosed in accordance with U.S. GAAP.
- 11) Guarantees, whether written or oral, under which the organization is contingently liable, have been properly recorded or disclosed in accordance with U.S. GAAP.

Information Provided

- 12) We have provided you with:
 - a) Access to all information, of which we are aware, that is relevant to the preparation and fair presentation of the financial statements, such as records, documentation, and other matters.
 - b) Additional information that you have requested from us for the purpose of the audit.
 - c) Unrestricted access to persons within the Lamad Academy Charter School from whom you determined it necessary to obtain audit evidence.
 - d) Minutes of the meetings of the governing board or summaries of actions of recent meetings for which minutes have not yet been prepared.
- 13) All material transactions have been recorded in the accounting records and are reflected in the financial statements.
- 14) We have disclosed to you the results of our assessment of the risk that the financial statements may be materially misstated as a result of fraud.
- 15) We have no knowledge of any fraud or suspected fraud that affects Lamad Academy Charter School and involves:
 - a) Management,
 - b) Employees who have significant roles in internal control, or
 - c) Others where the fraud could have a material effect on the financial statements.
- 16) We have no knowledge of any allegations of fraud or suspected fraud affecting the organization's financial statements communicated by employees, former employees, grantors, regulators, or others.
- 17) We have no knowledge of any instances of noncompliance or suspected noncompliance with laws and regulations whose effects should be considered when preparing financial statements.
- 18) We are not aware of any pending or threatened litigation, claims, or assessments or unasserted claims or assessments that are required to be accrued or disclosed in financial statements in accordance with U.S. GAAP, and we have not consulted a lawyer cornering litigation, claims, or assessments.
- 19) We have disclosed to you the identity of the Lamad Academy Charter School' related parties and all the related party relationships and transactions of which we are aware.

- 20) Lamad Academy Charter School has satisfactory title to all owned assets, and there are no liens or encumbrances on such assets nor has any asset been pledged as collateral.
- 21) We are responsible for compliance with the laws, regulations, and provisions of contracts and grant agreements applicable to us.
- 22) Lamad Academy Charter School is an exempt organization under Section 501(c)(3) of the Internal Revenue Code. Any activities of which we are aware that would jeopardize the Organization's taxexempt status, and all activities subject to tax on unrelated business income or excise or other tax, have been disclosed to you. All required filings with tax authorities are up-to-date.
- 23) We acknowledge our responsibility for presenting the supplementary information in accordance with U.S. GAAP, and we believe the supplementary information, including its form and content, is fairly presented in accordance with U.S. GAAP. The methods of measurement and presentation of the supplementary information have not changed from those used in the prior period, and we have disclosed to you any significant assumptions or interpretations underlying the measurement and presentation of the supplementary information.

Signature:
Reverend Al Cockfield
Executive Director
Signature:
Paschal Ikeji

Director of Operations

LAMAD ACADEMY CHARTER SCHOOL

Financial Statements

June 30, 2021

LAMAD ACADEMY CHARTER SCHOOL

Financial Statements

June 30, 2021

Contents	Page
Independent Auditors' Report	1-2
Statement of Financial Position	3
Statement of Activities	4
Statement of Functional Expenses	5
Statement of Cash Flows	6
Notes to the Financial Statements	7-11
Schedules of Activities for the year ended June 30, 2021 and the period from October 30, 2018 (date of inception) to June 30, 2020	12
Independent Auditors' Report on Internal Control Over Financial Reporting and on Compliance and Other Matters based on an Audit of Financial Statements Performed in Accordance with	
Government Auditing Standards	13-14



40 Wall Street, 32nd Floor New York, NY 10005 T 212 785 0100 F 212 785 9168 www.ncheng.com

Independent Auditors' Report

To the Board of Trustees of Lamad Academy Charter School

Report on the financial statements

We have audited the accompanying financial statements of Lamad Academy Charter School, which comprise the statement of financial position as of June 30, 2021, and the related statements of activities, functional expenses and cash flows for the period from October 30, 2018 (date of inception) to June 30, 2021, and the related notes to the financial statements.

Management's responsibility for the financial statements

Management is responsible for the preparation and fair presentation of these financial statements in accordance with accounting principles generally accepted in the United States of America, this includes the design, implementation, and maintenance of internal control relevant to the preparation and fair presentation of financial statements that are free from material misstatement, whether due to fraud or error.

Auditors' responsibility

Our responsibility is to express an opinion on these financial statements based on our audit. We conducted our audit in accordance with auditing standards generally accepted in the United States of America and the standards applicable to financial audit contained in Government Auditing Standards, issued by the Comptroller General of the United States. Those standards require that we plan and perform the audit to obtain reasonable assurance about whether the financial statements are free from material misstatement.

An audit involves performing procedures to obtain audit evidence about the amounts and disclosures in the financial statements. The procedures selected depend on the auditor's judgment, including the assessment of the risks of material misstatement of the financial statements, whether due to fraud or error. In making those risk assessments, the auditor considers internal control relevant to the entity's preparation and fair presentation of the financial statements in order to design audit procedures that are appropriate in the circumstances, but not for the purpose of expressing an opinion on the effectiveness of the entity's internal control. Accordingly, we express no such opinion. An audit also includes evaluating the appropriateness of accounting policies used and the reasonableness of significant accounting estimates made by management, as well as evaluating the overall presentation of the financial statements.

We believe that the audit evidence we have obtained is sufficient and appropriate to provide a basis for our audit opinion.

Opinion

In our opinion, the financial statements referred to above present fairly, in all material respects, the financial position of Lamad Academy Charter School as of June 30, 2021, and the changes in its net assets and its cash flows for the period from October 30, 2018 (date of inception) to June 30, 2021 in accordance with accounting principles generally accepted in the United States of America.

Report on supplementary information

Our audit was conducted for the purpose of forming an opinion on the financial statements as a whole. The accompanying supplementary financial information included in the schedules of activities is presented for the purpose of additional analysis and is not a required part of the financial statements. Such information is the responsibility of management and was derived from and relates directly to the underlying accounting and other records used to prepare the financial statements. The information has been subjected to the auditing procedures applied in the audit of the financial statements and certain additional procedures, including comparing and reconciling such information directly to the underlying accounting and other records used to prepare the financial statements or to the financial statements themselves, and other additional procedures in accordance with auditing standards generally accepted in the United States of America. In our opinion, the information is fairly stated in all material respects in relation to the financial statements as a whole.

Other reporting required by government auditing standards

In accordance with Government Auditing Standards, we have also issued our report dated October 22, 2021, on our consideration of Lamad Academy Charter School's internal control over financial reporting and on our tests of its compliance with certain provisions of laws, regulations, contracts and grant agreements and other matters. The purpose of that report is to describe the scope of our testing of internal control over financial reporting and compliance and the results of that testing, and not to provide an opinion on the internal control over financial reporting or on compliance. That report is an integral part of an audit performed in accordance with Government Auditing Standards in considering Lamad Academy Charter School's internal control over financial reporting and compliance.

NChing LLP

New York, New York October 22, 2021



Lamad Academy Charter School Statement of Financial Position

As of June 30, 2021

Assets	
Cash	\$ 226,674
Grants receivable	79,851
Prepaid expenses	32,344
Reserve - contingency	25,001
Property and equipment, net	841,861
Total assets	\$ 1,205,731
Liabilities and Net Assets	
Liabilities	
Accounts payable and accrued expenses	\$ 151,183
Accrued salaries and other payroll-related expenses	56,435
Loans payable	 569,617
Total liabilities	 777,235
Net Assets	
Net assets without donor restrictions	
Undesignated	340,592
Reserve - contingency	25,001
Net assets with donor restriction	62,903
Total net assets	428,496
Total liabilities and net assets	\$ 1,205,731

Lamad Academy Charter School Statement of Activities

Period from October 30, 2018 (Date of Inception) to June 30, 2021

	Without Donor Restrictions	With Donor Restrictions	Total
Revenue, Gains and Other Support		11050110010115	1000
General education	\$ 1,097,170	\$ -	\$ 1,097,170
Special education	267,724	· -	267,724
Federal title and stimulus income	963,919	_	963,919
State income	8,990	-	8,990
Contributions	174,704	345,000	519,704
Other income	35	-	35
Net assets released from restrictions	282,097	(282,097)	
Total revenue, gains and other support	2,794,639	62,903	2,857,542
Expenses Program expenses Regular education Special education	1,294,284 555,589	 	1,294,284 555,589
Total program expenses	1,849,873		1,849,873
Supporting services			
Management and general	573,517	-	573,517
Fund-raising	5,656		5,656
Total supporting services expenses	579,173		579,173
Total program and supporting services expenses	2,429,046		2,429,046
Change in net assets	365,593	62,903	428,496
Net assets - beginning of period			
Net assets - end of period	\$ 365,593	\$ 62,903	\$ 428,496

The accompanying notes are an integral part of this financial statement.

Statement of Functional Expenses
Period from October 30, 2018 (Date of Inception) to June 30, 2021

	T	Program Service	·a	Supportin	a Comicos	Total Program
	Regular	Special	Total	Supportin	Fund-	and
	Education	Education	Programs	Management	raising	Supporting
Personnel services costs						
Administrative staff personnel	\$ 443,746	\$ 253,852	\$ 697,598	\$ 250,942	\$ 3,700	\$ 952,240
Instructional personnel	362,639	93,984	456,623			456,623
Total personnel services costs	806,385	347,836	1,154,221	250,942	3,700	1,408,863
Operating expenses						
Fringe benefits and payroll taxes	108,874	47,200	156,074	35,553	524	192,151
Professional fees	37,254	16,151	53,405	197,934	179	251,518
Insurance	13,240	5,740	18,980	4,324	64	23,368
Utilities	2,252	976	3,228	4,375	11	7,614
Supplies and materials	22,928	8,881	31,809	-	-	31,809
Equipment and furnishings	12,349	5,354	17,703	4,033	59	21,795
Staff development	7,196	3,120	10,316	2,350	35	12,701
Marketing and recruiting	90,847	37,540	128,387	16,620	245	145,252
Technology	54,139	23,471	77,610	17,679	261	95,550
Student services	18,714	7,249	25,963	-	-	25,963
Office expense	26,818	11,628	38,446	8,757	129	47,332
Depreciation	93,288	40,443	133,731	30,464	449	164,644
Other				486		486
Total operating expenses	487,899	207,753	695,652	322,575	1,956	1,020,183
Total expenses	\$ 1,294,284	\$ 555,589	\$ 1,849,873	\$ 573,517	\$ 5,656	\$ 2,429,046

The accompanying notes are an integral part of this financial statement.

Statement of Cash Flows

Period from October 30, 2018 (Date of Inception) to June 30, 2021

Cash flows from operating activities Change in net assets Adjustment to reconcile change in net assets to net cash provided by operating activities	\$	428,496
Depreciation Changes in appreting assets and liabilities		164,644
Changes in operating assets and liabilities Grants receivable		(79,851)
Prepaid expenses		(32,344)
Accounts payable and accrued expenses		151,183
Accrued salaries and other payroll-related expenses		56,435
Net cash provided by operating activities		688,563
Cash flows from investing activities		
Reserve - contingency		(25,001)
Purchase of property and equipment	(1	1,006,505)
Net cash used in investing activities	(1	1,031,506)
Cash flows from financing activities		
Proceeds from loans payable		569,617
Net cash provided by financing activities		569,617
Net change in cash		226,674
Cash - beginning of period		,
	Ф.	226.674
Cash - end of period	<u> </u>	226,674

Lamad Academy Charter School Notes to the Financial Statements June 30, 2021

Note 1 Organization

Lamad Academy Charter School ("LACS") is an educational not-for-profit institution formed to operate a charter school in accordance with an agreement with the Board of Regents of the University of the State of New York under a provisional charter valid until January 2, 2024.

LACS is a middle school that opened in September 2020 in Brooklyn, New York. LACS prepares and inspires students to pursue advanced mathematics and science education successfully and enthusiastically in their secondary and post-secondary careers. LACS provides students in an academically rigorous standards-based curriculum with a principal emphasis on mathematics and science.

Note 2 Summary of significant accounting policies

Basis of presentation and use of estimates. The financial statements have been prepared in conformity with accounting principles generally accepted in the United States of America ("U.S. GAAP"), which requires management to make estimates and assumptions that affect the reported amounts of assets and liabilities and disclosure of contingent assets and liabilities at the date of the financial statements and the reported amounts of revenues and expenses during the reporting period. Actual results could differ from those estimates.

Financial statements presentation. The financial statements of LACS have been prepared in accordance with U.S. GAAP, which require LACS to report information regarding its financial position and activities according to the following net asset classifications:

Net assets without donor restrictions. Net assets that are not subject to donor-imposed restrictions and may be expended for any purpose in performing the primary objectives of LACS. These net assets may be used at the discretion of LACS' management and the Board of Trustees.

Net assets with donor restrictions. Net assets subject to stipulations imposed by donors, and grantors. Some donor restrictions are temporary in nature; those restrictions will be met by actions of LACS or by the passage of time. Other donor restrictions are perpetual in nature, whereby the donor has stipulated the funds be maintained in perpetuity.

Cash. LACS maintains its cash in bank deposit accounts which, at times, may exceed federally insured limits. LACS has not experienced any losses in such accounts and believes it is not exposed to any significant credit risk on cash.

Grants receivable. Grants receivable is recorded at net realizable value. The allowance for doubtful accounts is LACS' best estimate of the amount of probable credit losses in existing receivables. Management determines the allowance based on historical write-off experience and reviews its allowance for doubtful accounts periodically. Past due balances are reviewed individually for collectability. There are no allowances recorded at June 30, 2021, as management believes all amounts are collectable.

Lamad Academy Charter School Notes to the Financial Statements June 30, 2021

Note 2 Summary of significant accounting policies - (continued)

Property and equipment. Property and equipment are recorded at cost and are depreciated using the straight-line method over the estimated useful lives of the assets.

Reserve - contingency. Under the provisions of its charter, LACS is required to establish an escrow account to pay for legal and audit expenses that would be associated with a dissolution, should such event occur.

Donated goods and services. LACS is located in a New York City Department of Education facility. LACS utilizes approximately 12,600 square feet of classrooms and approximately 11,200 square feet of common areas at no charge. In addition, LACS received donated maintenance/security, utilities, and food services from the local school district. For the period from October 30, 2018 (date of inception) to June 30, 2021, LACS was unable to determine a value for these services.

Revenue recognition. LACS recognizes revenue from the state and local governments based on LACS' charter status and the number of students enrolled. Such revenue is recorded when services are performed, in accordance with the charter agreement. The New York State Education Department mandates the rate per pupil. Such revenue is recognized ratably over the related school year in which it is earned.

Part of LACS' grants and contracts revenue is recognized when qualifying expenditures are incurred and/or services are provided to the students during the applicable school year. Funds received in advance, or any unspent funds for which qualifying expenditures have not been incurred, are recorded as refundable advances. Any unspent amounts usually are returned to the granting agency. However, the granting agency can approve that those amounts be applied to a future grant period.

Contributions are recognized when the donor makes a promise to give to LACS, that is, in substance, unconditional. Contributions that are restricted by the donor are reported as increases in net assets without donor restrictions if the restrictions expire in the fiscal year in which the contributions are recognized. All other donor- restricted contributions are reported as increases in net assets with donor restrictions. When a restriction expires, net assets with donor restrictions are reclassified to net assets without donor restrictions.

Income taxes. LACS is tax-exempt under Section 501 (c)(3) of the Internal Revenue Code ("IRC") and has been classified as a publicly supported organization as described in IRC sections 509(A)(1) and 170(B)(1)(A)(II).

Lamad Academy Charter School Notes to the Financial Statements

June 30, 2021

Note 2 Summary of significant accounting policies - (continued)

Accounting principles generally accepted in the United States of America require management to evaluate tax positions taken and recognize a tax liability (or asset) if LACS has taken an uncertain position that more likely than not would not be sustained upon examination by taxing authorities. Management has analyzed the tax positions taken and has concluded that, as of June 30, 2021, there are no uncertain positions taken or expected to be taken that would require recognition or disclosure in the financial statement.

LACS is subject to income tax examination by federal, state, or local tax authorities for years after June 30, 2018.

Functional allocation of expenses. The financial statements report certain categories of expenses that are attributable to more than one program or support function. Therefore, these expenses require allocation on a reasonable basis that is consistently applied. These expenses, including personnel services costs, fringe benefits and payroll taxes, professional fees and marketing and recruiting, are allocated on the basis of time and effort.

Note 3 Liquidity and availability

LACS operates with a balanced budget for each fiscal year based on the revenues expected to be available to fund anticipated expenses. LACS considers general expenditures to consist of all expenses related to its ongoing program activities, and the expenses related to general and administrative and fundraising activities undertaken to support those activities.

LACS regularly monitors liquidity to meet its operating needs and other commitments and obligations, while seeking to maximize the investment of its available funds. Management prepares regular cash flow projections to determine liquidity needs and has a policy to maintain liquid financial assets on an ongoing basis sufficient to cover 90 days of general expenditures. Financial assets in excess of daily cash requirements are invested in interest-bearing accounts.

LACS' financial assets as of June 30, 2021 are available within one year to meet cash needs for general expenditures are summarized as follows:

Cash	\$	226,674
Grants receivable		79,851
Less: net assets with donor restrictions		306,525 (62,903)
Financial assets available to meet general expenditures over the next twelve months	ф.	, , , , , , , , , , , , , , , , , , ,
over the next twerve months	<u> </u>	243,622

Note 4 Property and equipment

Property and equipment consist of the following at June 30, 2021:

Equipment	\$ 393,608
Leasehold improvements	612,897
Total property and equipment Less: accumulated depreciation	1,006,505 (164,644)
Property and equipment, net	\$ 841,861

Note 5 Loans payable

In April 2021, LACS received an Economic Injury Disaster Loan ("EIDL") in the amount of \$437,000 from Small Business Administration. The EIDL bears interest at 2.75% per annum and requires monthly principal and interest payment of \$1,876 starting from November 2022. The loan will mature in April 2051. The balance of EIDL at June 30, 2021 was \$437,000.

In April 2021, LACS received a Paycheck Protection Program ("PPP") loan in the amount of \$132,617 under the Coronavirus Aid, Relief, and Economic Security Act. The PPP loan bears interest at .98% per annum and will mature in April 2026. The PPP loan and accrued interest allow for forgiveness based on the bank's evaluation of LACS' use of such proceeds. The balance of the PPP loan at June 30, 2021 was \$132,617.

Future annual principal payments required for each of the next five years and in the aggregate thereafter are as follows:

2022	\$ -
2023	6,975
2024	10,705
2025	11,003
2026	11,310
Thereafter	397,007
	\$ 437,000

Note 6 Net assets

Net assets with donor restrictions are restricted to future programs. Net assets with donor restrictions were \$62,903 as of June 30, 2021.

Lamad Academy Charter School Notes to the Financial Statements June 30, 2021

Note 7 Concentrations of risk

LACS received approximately 48% of its operating revenue, which is subject to specific requirements, from per pupil funding from the New York State Education Department for the period from October 30, 2018 (date of inception) to June 30, 2021. Additionally, LACS' grants receivable consists of approximately 88% from the New York State Education Department as of June 30, 2021.

Note 8 Commitments and contingencies

LACS participates in a number of federal and state programs. These programs require that LACS comply with certain requirements of laws, regulations, contracts, and grant agreements applicable to the programs in which it participates. All funds expended in connection with government grants and contracts are subject to audit by government agencies. While the ultimate liability, if any, from such audits of government and contracts by government agencies is presently not determinable, it should not, in the opinion of the management, have a material effect on LACS' financial position or results of operations. Accordingly, no provision for any such liability that may result has been made in the accompanying financial statements.

Note 9 Potential impact of the pandemic

In December 2019, an outbreak of a novel strain of coronavirus ("COVID-19") originated in Wuhan, China and has since spread to other countries, including the U.S. On March 11, 2020, the World Health Organization characterized COVID-19 as a pandemic. As a result of the pandemic, LACS began the 2021-2022 school year with a combined model that offers parents the option to choose between distance learning or onsite learning. The ultimate effect of COVID-19 on LACS and its future operations cannot presently be determined.

Note 10 Subsequent events

Management has evaluated subsequent events through October 22, 2021, the date that the financial statements were available to be issued. Based on this evaluation, management has determined that no subsequent events have occurred which require disclosure in the financial statements.

Lamad Academy Charter School Schedules of Activities

Year ended June 30, 2021 and period from October 30, 2018 (date of inception) to June 30, 2020

		Period from October 30,	
		2018 (date of	
	Year ended	inception) to	
	June 30, 2021	June 30, 2020	Total
General education	\$ 1,097,170	\$ -	\$ 1,097,170
Special education	267,724	-	267,724
Federal title and stimulus income	165,420	798,499	963,919
State income	8,990	-	8,990
Contributions	80,355	439,349	519,704
Other income	18	17	35
Total revenue, gains and other support	1,619,677	1,237,865	2,857,542
Personnel services costs			
Administrative staff personnel	591,356	360,884	952,240
Instructional personnel	456,623		456,623
Total personnel services costs	1,047,979	360,884	1,408,863
Operating expenses			
Fringe benefits and payroll taxes	160,656	31,495	192,151
Professional fees	174,690	76,828	251,518
Insurance	21,063	2,305	23,368
Utilities	892	6,722	7,614
Supplies and materials	29,205	2,604	31,809
Equipment and furnishings	11,142	10,653	21,795
Staff development	8,360	4,341	12,701
Marketing and recruiting	66,361	78,891	145,252
Technology	84,939	10,611	95,550
Student services	24,319	1,644	25,963
Office expense	29,814	17,518	47,332
Depreciation	164,228	416	164,644
Other	296	190	486
Total operating expenses	775,965	244,218	1,020,183
Total expenses	1,823,944	605,102	2,429,046
Change in net assets	\$ (204,267)	\$ 632,763	\$ 428,496



40 Wall Street, 32nd Floor New York, NY 10005 T 212 785 0100 F 212 785 9168 www.ncheng.com

Independent Auditors' Report on Internal Control over Financial Reporting and on Compliance and Other Matters based on an Audit of Financial Statements Performed in Accordance with Government Auditing Standards

To the Board of Trustees of Lamad Academy Charter School

We have audited, in accordance with the auditing standards generally accepted in the United States of America and the standards applicable to financial audits contained in Government Auditing Standards issued by the Comptroller General of the United States, the financial statements of Lamad Academy Charter School, which comprise the statement of financial position as of June 30, 2021, and the related statements of activities, functional expenses and cash flows for the period from October 30, 2018 (date of inception) to June 30, 2021, and the related notes to the financial statements, and have issued our report thereon dated October 22, 2021.

Internal control over financial reporting

In planning and performing our audit of the financial statements, we considered Lamad Academy Charter School's internal control over financial reporting (internal control) to determine the audit procedures that are appropriate in the circumstances for the purpose of expressing our opinion on the financial statements, but not for the purpose of expressing an opinion on the effectiveness of Lamad Academy Charter School's internal control. Accordingly, we do not express an opinion on the effectiveness of the Lamad Academy Charter School's internal control.

A deficiency in internal control exists when the design or operation of a control does not allow management or employees, in the normal course of performing their assigned functions, to prevent, or detect and correct, misstatements on a timely basis. A material weakness is a deficiency, or a combination of deficiencies, in internal control, such that there is a reasonable possibility that a material misstatement of the entity's financial statements will not be prevented, or detected and corrected on a timely basis. A significant deficiency is a deficiency, or a combination of deficiencies, in internal control that is less severe than a material weakness, yet important enough to merit attention by those charged with governance.

Our consideration of internal control was for the limited purpose described in the first paragraph of this section and was not designed to identify all deficiencies in internal control that might be material weaknesses or significant deficiencies. Given these limitations, during our audit we did not identify any deficiencies in internal control that we consider to be material weaknesses. However, material weaknesses may exist that have not been identified.

Compliance and other matters

As part of obtaining reasonable assurance about whether Lamad Academy Charter School's financial statements are free of material misstatement, we performed tests of its compliance with certain provisions of laws, regulations, contracts and grant agreements, noncompliance with which could have a direct and material effect on the determination of financial statement amounts. However, providing an opinion on compliance with those provisions was not an objective of our audit, and accordingly, we do not express such an opinion. The results of our tests disclosed no instances of noncompliance or other matters that are required to be reported under Government Auditing Standards.

Purpose of this report

The purpose of this report is solely to describe the scope of our testing of internal control and compliance and the results of that testing, and not to provide an opinion on the effectiveness of Lamad Academy Charter School's internal control or on compliance. This report is an integral part of an audit performed in accordance with Government Auditing Standards in considering the Lamad Academy Charter School's internal control and compliance. Accordingly, this communication is not suitable for any other purpose.

NChing LLP

New York, New York October 22, 2021



■ None

Disclosure of financial interest by a not-for-profit charter school education corporation trustee For the school year ended June 30, 2021

	Education	Corporation, Trust	ee Name and Position(s)	THE RESERVE
N	ame of education corporation:	LAMAD A	CADEMY CHART	TER SCHOOL
N	ame of trustee (print):	ADRIAN BRI	JADDER	
	os ition(s) on board, if any (e.g., chair, eas urer, committee chair, etc.):	TREASUF	RER	
Eı	mail Address:			
	Home Address	AMERICANI I	Business /	Address
	Please complete with changes	only:	Please complete wi	th <i>changes</i> only:
Sti	reet:	E	usiness Name:	
Ci	ty, State Zip	S	treet:	
Ph	one:		City, State Zip:	
		P	hone:	
		-		
41	ATTEMPT OF THE PROPERTY OF THE	Questio		
1)	Are you, or have you been during the leducation corporation? [If you checky	ast s chool year (July 1-J ves, answer 1a), 1b), an	une 30), an employee of the $d1c$	O Yes ⊚ No
	1a) Description of the position:			
	1b) Salary:			
	1c) Start date:			
2)	Are you related, by blood, marriage, of the foregoing being an "interested period education corporation, or who could of transaction (and provide the requested with the education corporation during	rson") who is, or, durin otherwise benefit from d information) that you	g the last school year (July 1-Ju your being a trustee? If yes, pl	ne 30), was employed by the ease identify each interest/

Name and Relationship	Nature of Financial Interest/Transaction	Approximate Value of the Business Conducted	Steps Taken to Avoid a Conflict of Interest, (e.g., did not vote, did not participate in discussion)	Date of Transaction(s) or "Ongoing"

3) Identify each individual, business, corporation, union association, firm, partnership, committee, proprietorship, franchise holding company, joint stock company, business or real estate trust, non-profit organization, or other organization or group of people doing business with the education corporation and in which such entity, during the preceding school year (July 1 – June 30), you and/or an interested person had a financial interest or other relationship. If you or an interested person are a member, director, officer, or employee of an organization doing business with the education corporation through a management, shared services, or other services agreement, you need not list every transaction between such entity and the education corporation; rather, please identify only the name of the entity, the applicable position in the entity as well as the relationship between such entity and the education corporation.

■ None

Name and Relationship	Entity Conducting Business with the Education Corporation	Nature of Business Conducted	Approximate Value of the Business Conducted	Steps Taken to Avoid Conflict of Interest	Date of Transaction(s) or "Ongoing"

Tr	usi	ee	Si	gn	at	ure

Signature:

adrian Bryadder



Disclosure of financial interest by a not-for-profit charter school education corporation trustee For the school year ended June 30, 2021

	Education	Corporation, Trustee Name and Position(s)	
N	ame of education corporation:	Lamad Academy Charter Sc	hool
Na	ame of trustee (print):	Barbara Cockfield	
	osition(s) on board, if any (e.g., chair, easurer, committee chair, etc.):	Board Member	
Er	nail Address:		
	Home Address	Business Ac	ldress
	Please complete with <i>changes</i>	only: Please complete with	changes only:
Str	eet:	Business Name:	
Cit	y, State Zi _l	Street:	
Ph	one:	City, State Zip:	
_		Phone:	
		THORE.	
	ALCOHOL SECTION OF THE SECTION OF TH	Questions	THE RESERVE
1)	Are you, or have you been during the la education corporation? [If you checky	ast school year (July 1-June 30), an employee of the $(es, answer 1a), 1b)$, and $(es, answer 1a)$, $(es, answ$	O Yes
	1a) Description of the position:		
	1b) Salary:		
	1c) Start date:		
2)	the foregoing being an "interested pe education corporation, or who could o	or legal adoption/guardianship, to, or do you cohabitate rson") who is, or, during the last school year (July 1-June otherwise benefit from your being a trustee? If yes, plea d information) that you ("self") or any interested persons g the prior school year.	e 30), was employed by the use identify each interest/
	□ None		

Name and Relationship	Nature of Financial Interest/Transaction	Approximate Value of the Business Conducted	Steps Taken to Avoid a Conflict of Interest, (e.g., did not vote, did not participate in discussion)	Date of Transaction(s) or "Ongoing"
Alfred L. Cockfield II	Education Director		Have not voted on any financial compensation	Ongoing

3) Identify each individual, business, corporation, union association, firm, partnership, committee, proprietorship, franchise holding company, joint stock company, business or real estate trust, non-profit organization, or other organization or group of people doing business with the education corporation and in which such entity, during the preceding school year (July 1-June 30), you and/or an interested person had a financial interest or other relationship. If you or an interested person are a member, director, officer, or employee of an organization doing business with the education corporation through a management, shared services, or other services agreement, you need not list every transaction between such entity and the education corporation; rather, please identify only the name of the entity, the applicable position in the entity as well as the relationship between such entity and the education corporation.

□ None

Name and Relationship	Entity Conducting Business with the Education Corporation	Nature of Business Conducted	Approximate Value of the Business Conducted	Steps Taken to Avoid Conflict of Interest	Date of Transaction(s or "Ongoing"

	Trustee Signatur
Signature:	Dary langelill



Disclosure of financial interest by a not-for-profit charter school education corporation trustee For the school year ended June 30, 2021

Education	Corporation, T	rustee Name and Position(s)	
Name of education corporation:	Lamad A	Academy	
Name of trustee (print):	Ericka Ke	ler	
Position(s) on board, if any (e.g., chair, treasurer, committee chair, etc.):	Vice Ch	air	
Email Address:			
Home Address	MANAGE OF	Business Ad	dress
Please complete with <i>changes</i>	only:	Please complete with	changes only:
Street:		Business Name:	
City, State Zip:	state Zip: Street:		
Phone:		City, State Zip:	
		Phone:	
	Que	stions	
 Are you, or have you been during the l education corporation? [If you checky 			O Yes ⊚ No
1a) Description of the position:			
1b) Salary:			
1c) Start date:			
2) Are you related, by blood, marriage, of the foregoing being an "interested per education corporation, or who could be transaction (and provide the requested with the education corporation during	erson") who is, or, o otherwise benefit f ed information) tha	uring the last school year (July 1-June rom your being a trustee? If yes, pleas tyou ("s elf") or any interested persons	30), was employed by the seidentify each interest/
■ None			

Nature of Financial Interest/Transaction	Approximate Value of the Business Conducted	Steps Taken to Avoid a Conflict of Interest, (e.g., did not vote, did not participate in discussion)	Date of Transaction(s) or "Ongoing"
		a a	
		Interest/Transaction of the Business	Interest / Transaction of the Business Interest, (e.g., did not vote, did not

3) Identify each individual, business, corporation, union association, firm, partnership, committee, proprietorship, franchise holding company, joint stock company, business or real estate trust, non-profit organization, or other organization or group of people doing business with the education corporation and in which such entity, during the preceding school year (July 1 – June 30), you and/or an interested person had a financial interest or other relationship. If you or an interested person are a member, director, officer, or employee of an organization doing business with the education corporation through a management, shared services, or other services agreement, you need not list every transaction between such entity and the education corporation; rather, please identify only the name of the entity, the applicable position in the entity as well as the relationship between such entity and the education corporation.

■ None

Name and Relationship	Entity Conducting Business with the Education Corporation	Nature of Business Conducted	Approximate Value of the Business Conducted	Steps Taken to Avoid Conflict of Interest	Date of Transaction(s) or "Ongoing"

Signature: Trustee Signature



Disclosure of financial interest by a not-for-profit charter school education corporation trustee For the school year ended June 30, 2021

Education Co	rporation, Trustee Name and F	Position(s)	
Name of education corporation:	Lamad Academy		
Name of trustee (print):	Gregorio Mayers		
Position(s) on board, if any (e.g., chair, treasurer, committee chair, etc.):	Board Member		
Email Address:			
Home Address		Business Addre	ess
Please complete with <i>changes</i> or	ly: Please	complete with <i>cha</i>	nges only:
Street:	Business Name:		
City, State Zip:	Street:		
Phone:	City, State Zip:		
	Phone:		
	Questions		
 Are you, or have you been during the las education corporation? [If you check yes 		yee of the	O Yes ● No
1a) Description of the position:	• • • • • • • • • • • • • • • • • • • •		
1b) Salary:			
1c) Start date:			
2) Are you related, by blood, marriage, or I the foregoing being an "interested perseducation corporation, or who could other transaction (and provide the requested i with the education corporation during the second	on") who is, or, during the last school y erwise benefit from your being a trust of ormation) that you ("self") or any int	rear (July 1-June 30) tee? If yes, please ic	, was employed by the dentify each interest/
■ None			


Name and Relationship	Nature of Financial Interest/Transaction	Approximate Value of the Business Conducted	Steps Taken to Avoid a Conflict of Interest, (e.g., did not vote, did not participate in discussion)	Date of Transaction(s) or "Ongoing"

3) Identify each individual, business, corporation, union association, firm, partnership, committee, proprietorship, franchise holding company, joint stock company, business or real estate trust, non-profit organization, or other organization or group of people doing business with the education corporation and in which such entity, during the preceding school year (July 1 – June 30), you and/or an interested person had a financial interest or other relationship. If you or an interested person are a member, director, officer, or employee of an organization doing business with the education corporation through a management, shared services, or other services agreement, you need not list every transaction between such entity and the education corporation; rather, please identify only the name of the entity, the applicable position in the entity as well as the relationship between such entity and the education corporation.

■ None

Name and Relationship	Entity Conducting Business with the Education Corporation	Nature of Business Conducted	Approximate Value of the Business Conducted	Steps Taken to Avoid Conflict of Interest	Date of Transaction(s) or "Ongoing"

		Trustee Signature
Signature:	49 uf	



Disclosure of financial interest by a not-for-profit charter school education corporation trustee For the school year ended June 30, 2021

Education Co	rporation, Trustee Name and Position(s)
Name of education corporation:	LAMAD Academy
Name of trustee (print):	Kenneth Helperin
Position(s) on board, if any (e.g., chair, treasurer, committee chair, etc.):	secretary
Email Address:	
Home Address	Business Address
Please complete with <i>changes</i> onl	y: Please complete with <i>changes</i> only:
Street:	Business Name:
City, State Zip:	Street:
Phone:	City, State Zip:
	Phone:
	Questions
 Are you, or have you been during the last seducation corporation? [If you check yes, 	school year (July 1-June 30), an employee of the answer $1a$), $1b$), and $1c$)].
1a) Description of the position:	
1b) Salary:	
1c) Start date:	
the foregoing being an "interested person education corporation, or who could other	gal adoption/guardianship, to, or do you cohabitate with, any person (any of n") who is, or, during the last school year (July 1-June 30), was employed by the erwise benefit from your being a trustee? If yes, please identify each interest/formation) that you ("self") or any interested persons have held or engaged in e prior school year.
™ None	

Nature of Financial Interest/Transaction	Approximate Value of the Business Conducted	Steps Taken to Avoid a Conflict of Interest, (e.g., did not vote, did not participate in discussion)	Date of Transaction(s or "Ongoing"
-			
		Interest/Transaction of the Business	Interest/Transaction of the Business Interest, (e.g., did not vote, did not

All Identify each individual, business, corporation, union association, firm, partnership, committee, proprietorship, franchise holding company, joint stock company, business or real estate trust, non-profit organization, or other organization or group of people doing business with the education corporation and in which such entity, during the preceding school year (July 1 – June 30), you and/or an interested person had a financial interest or other relationship. If you or an interested person are a member, director, officer, or employee of an organization doing business with the education corporation through a management, shared services, or other services agreement, you need not list every transaction between such entity and the education corporation; rather, please identify only the name of the entity, the applicable position in the entity as well as the relationship between such entity and the education corporation.

☐ None

Name and Relationship	Entity Conducting Business with the Education Corporation	Nature of Business Conducted	Approximate Value of the Business Conducted	Steps Taken to Avoid Conflict of Interest	Date of Transaction(s or "Ongoing"

And the state of the state of	1	Truste	e Signature
Signature:	et	A	the information contained in this disclosure is true and accurate to the best



Disclosure of financial interest by a not-for-profit charter school education corporation trustee For the school year ended June 30, 2021

	Education Corp	ooration, Trustee Name and Position(s)
Na	ame of education corporation:	Lanal Academy Kwesi McDaird
Na	ame of trustee (print):	Kwesi McDavid
	os ition(s) on board, if any (e.g., chair, eas urer, committee chair, etc.):	Bowd Member
En	nail Address:	ter and the second seco
	Home Address	Business Address
Constant of the Constant of th	Please complete with changes only:	Please complete with <i>changes</i> only:
Str	eet:	Business Name:
Cit	y, State Zip:	Street:
Ph	one:	City, State Zip:
		Phone:
	voyana - today Condition Patareotti	
		Questions
1)	Are you, or have you been during the last so education corporation? [If you check yes, a	chool year (July 1-June 30), an employee of the nswer $1a$), $1b$), and $1c$)].
	1a) Description of the position:	
	1b) Salary:	
	1c) Start date:	
2)	the foregoing being an "interested person" education corporation, or who could other	al adoption/guardianship, to, or do you cohabitate with, any person (any of ') who is, or, during the last school year (July 1-June 30), was employed by the wise benefit from your being a trustee? If yes, please identify each interest/ormation) that you ("self") or any interested persons have held or engaged in prior school year.
	None	

Name and Relationship	Nature of Financial Interest/Transaction	Approximate Value of the Business Conducted	Steps Taken to Avoid a Conflict of Interest, (e.g., did not vote, did not participate in discussion)	Date of Transaction(s) or "Ongoing"
	SURE OF FINANCIA	INTEREST FOR	4	
	nancial interest by a no	-for-profit charter	school education corporation trust	40
For the school	year ended June 30, 20	11		
	WAR STATE OF THE	raer estadas		1515000
	son coverations	Lama	L Academy	*
	(primit	Kwesi	Mc David 2	

holding con group of pe (July 1 – Jur		ompany, business with the educat n interested person	ee of an organizat reeme only th			
Name and Relationship	Entity Conducting Business with the Education Corporation	Nature of the Person's Interest in the Entity	Nature of Business Conducted	Approxi Value of the Business Conducted	Avoid Conflict of Interest	Transaction(s) or "Ongoing"
10) Design 10) Selection 10) Selection	isapora nue 2 (il yu isabelof um nos kior	CONTRACTOR	(10), 16, 9001()			
25 Alayara Selfine relyada transport and take	Private transcent more than the second arrandor than the second arrando	could otherwise	prior/gueraliste ris, or, during the beneather on your tool contyou ("ar selections	rheling a trustae?	Diley 2 John pul, sept of york, plenta halends	abrada Labyak dagik piki bishibi bis a mini yazariy kar angay adar

	irus	tee.	signa	ture
1			_	
1	/			

Signature:



Disclosure of financial interest by a not-for-profit charter school education corporation trustee For the school year ended June 30, 2021

Education	Corporation, Trustee Name and Position(s)
Name of education corporation:	Lamad Academy Charter School
Name of trustee (print):	Nicole Turner
Position(s) on board, if any (e.g., chair, treasurer, committee chair, etc.):	Member
Email Address:	
Home Address	Business Address
Please complete with change	Please complete with <i>changes</i> only:
Street:	Business Name:
City, State Zip:	Street:
Phone:	City, State Zip:
Phone:	Phone:
	Questions
Are you, or have you been during the education corporation? [If you checome]	e last school year (July 1-June 30), an employee of the \bigcirc Yes \bigcirc No kyes, answer $1a$, $1b$, and $1c$].
1a) Description of the position:	
1b) Salary:	
1c) Start date:	
the foregoing being an "interested	e, or legal adoption/guardianship, to, or do you cohabitate with, any person (any of person") who is, or, during the last school year (July 1-June 30), was employed by the ld otherwise benefit from your being a trustee? If yes, please identify each interest/sted information) that you ("self") or any interested persons have held or engaged in ring the prior school year.
■ None	

Name and Relationship	Nature of Financial Interest/Transaction	Approximate Value of the Business Conducted	Steps Taken to Avoid a Conflict of Interest, (e.g., did not vote, did not participate in discussion)	Date of Transaction(s) or "Ongoing"

3) Identify each individual, business, corporation, union association, firm, partnership, committee, proprietorship, franchise holding company, joint stock company, business or real estate trust, non-profit organization, or other organization or group of people doing business with the education corporation and in which such entity, during the preceding school year (July 1 – June 30), you and/or an interested person had a financial interest or other relationship. If you or an interested person are a member, director, officer, or employee of an organization doing business with the education corporation through a management, shared services, or other services agreement, you need not list every transaction between such entity and the education corporation; rather, please identify only the name of the entity, the applicable position in the entity as well as the relationship between such entity and the education corporation.

None

Name and Relationship	Entity Conducting Business with the Education Corporation	Nature of Business Conducted	Approximate Value of the Business Conducted	Steps Taken to Avoid Conflict of Interest	Date of Transaction(s) or "Ongoing"

10 St 70 K	R-20-3	00	SILO		
		9		ша	ture

Signature:



Disclosure of financial interest by a not-for-profit charter school education corporation trustee For the school year ended June 30, 2021

	Education	Corporation, Trustee Name and Pos	sition(s)				
Name	of education corporation:	Lamad Academy C	Charter School				
Name	of trustee (print):	Rubain J. Dorancy					
	on(s) on board, if any (e.g., chair, urer, committee chair, etc.):	Chair					
Email	Address:						
	Home Address	Ві	usiness Address				
	Please complete with changes	only: Please co	mplete with <i>changes</i> only:				
Street:		Business Name:					
City, St	tate Zip:	Street:					
Phone		City, State Zip:					
		Phone:					
4) 4		Questions					
	e you, or nave you been during the I ucation corporation? [If you checky	astschool year (July 1-June 30), an employee yes, answer 1 <i>a</i>), 1 <i>b</i>), and 1 <i>c</i>)].	O Yes No				
10	a) Description of the position:						
14	o) Salary:						
10	c) Start date:						
th ed tra	e foregoing being an "interested pe lucation corporation, or who could d	or legal adoption/guardianship, to, or do you erson") who is, or, during the last school year otherwise benefit from your being a trustee ed information) that you ("self") or a ny intere g the prior school year.	r (July 1-June 30), was employed by the ? If yes, please identify each interest/				

Name and Relationship	Nature of Financial Interest/Transaction	Approximate Value of the Business Conducted	Steps Taken to Avoid a Conflict of Interest, (e.g., did not vote, did not participate in discussion)	Date of Transaction(s) or "Ongoing"
,				

3) Identify each individual, business, corporation, union association, firm, partnership, committee, proprietorship, franchise holding company, joint stock company, business or real estate trust, non-profit organization, or other organization or group of people doing business with the education corporation and in which such entity, during the preceding school year (July 1 – June 30), you and/or an interested person had a financial interest or other relationship. If you or an interested person are a member, director, officer, or employee of an organization doing business with the education corporation through a management, shared services, or other services agreement, you need not list every transaction between such entity and the education corporation; rather, please identify only the name of the entity, the applicable position in the entity as well as the relationship between such entity and the education corporation.

■ None

Name and Relationship	Entity Conducting Business with the Education Corporation	Nature of Business Conducted	Approximate Value of the Business Conducted	Steps Taken to Avoid Conflict of Interest	Date of Transaction(s or "Ongoing"

			Trustee Signature
tion to the	01	1 1	
Signature:		11 Ala	2



June 2021

- Saturday Academy in Session 6/5
- 4th Marking Period ends 6/24/21
- Final Exams
- Spirit Week
- Report Cards/Last Day of School 6/25/21

Mon	Tue	Wed	Thu	Fri	Sat	Sun
	1	2 ELA Exams	3 ELA Exams	4 ELA Exams	5 Saturday Academy Ends	6
7	8	9 Math Exams	10 Math Exams	11 Math Exams	12	13
14	15	16	17	18 Last day of AOS	19	20 Father's Day
21 Spirit Week Jersey Day	22 Spirit Week Twin Day	23 Spirit Week Wacky Tacky Day	24 Spirit Week/PJ Day 4 th Marking Period ends	25 Spirit Week Report Cards/Half Day Last day of school	26	27
28	29	30				



July 2021

• Summer Bridge Program Begins

Mon	Tue	Wed	Thu	Fri	Sat	Sun
			1	2	3	4 Independence Day
5	6	7 Summer Bridge Program begins	8	9	10	11
12	13	14	15	16	17	18
19	20	21	22	23	24	25
26	27	28	29	30	31	



August 2021

The first day of the traditional school year for students will be Monday, August 30th, 2021, with the last day of school for students on or around Friday, June 24th, 2022.

Mon	Tue	Wed	Thu	Fri	Sat	Sun
						1
2	3	4	5	6 Summer Bridge Program Ends	7	8
9	10	11	12	13	14	15
16	17	18	19	20	21	22
23 All Staff Reports PD Week Begins	24	25	26	27 PD Week Ends	28	29
30 School year begins	31					



September 2021

No School - 9/6/21 & 9/28/21 Curriculum Fair - 9/23/21

Mon	Tue	Wed	Thu	Fri	Sat	Sun
		1	2	3	4	5
6 Labor Day No School for Students	7	8	9	10	11	12
13	14	15	16 Yom Kippur No School for Students	17	18	19
20	21	22	23	24	25	26
27	28	29	30 Curriculum Fair			



October 2021

Mon	Tue	Wed	Thu	Fri	Sat	Sun
				1	2	3
4	5	6	7	8 Progress Reports	9	10
11 Columbus Day No School	12	13	14	15	16	17
18	19	20	21	22	23	24
25	26	27	28	29	30	31 Halloween

Logo

School Name

November 2021

Mon	Tue	Wed	Thu	Fri	Sat	Sun
1	2 Staff Development Day - No School	3	4	5 1st Marking Period ends	6 *Saturday Academy	7
8	9	10	11 Veterans Day	12 Report Cards	13 *Saturday Academy	14
15	16	17	18 PT Conferences	19 PT Conferences	20 *Saturday Academy	21
22	23	24	25 Thanksgiving Day - No School	26 No School	27	28
29	30					



December 2021

Mon	Tue	Wed	Thu	Fri	Sat	Sun
		1	2	3	4	5
6	7	8	9	10 Progress Reports	11	12
13	14	15	16	17	18	19
20	21	22	23	24 No School	25 Christmas - No School	26
27 No School	28 No School	29 No School	30 No School	31 No School		



January 2022

Mon	Tue	Wed	Thu	Fri	Sat	Sun
					1 New Year's Day	2
3 Staff Development Day – No School	4 School resumes for students	5	6	7	8 Saturday Academy- AIS Students	9
10	11	12	13	14	15	16
17 ML King's Day No School	18	19	20	21 2nd Marking Period ends	22 Saturday Academy- AIS Students	23
24	25 Regents Administration	26 Regents Administration	27 Regents Administration	28 Report cards Regents Administration	29 Saturday Academy- AIS Students	30
31						

Logo

School Name

February 2022

Mon	Tue	Wed	Thu	Fri	Sat	Sun
	Lunar New Year No School	2	3	4	5 Saturday Academy	6
7	8	9	10	11	12 Saturday Academy	13
14	15	16	17	18 Staff Development Day - No School	19	20
21 President's Day No School	22 No School	23 No School	24 No School	25 No School	26	27
28						



March 2022

Mon	Tue	Wed	Thu	Fri	Sat	Sun
	1	2	3	4	5 Saturday Academy	6
7	8	9	10	11 Progress Report	12 Saturday Academy	13
14	15	16	17	18	19 Saturday Academy	20
21	22	23	24	25	26	27
28	29 State ELA Exam	30 State ELA Exam	31 State ELA Exam			



April 2022

Mon	Tue	Wed	Thu	Fri	Sat	Sun
				1	2 Saturday Academy	3
4	5	6	7	8 3rd Marking Period ends	9 Saturday Academy	10
11	12	13 Report Cards	14 No School	15 Good Friday No School	16	17 Easter Sunday
18 No School	19 No School	20 No School	21 No School	22 No School	23	24
25	26 State Math Exam	27 State Math Exam	28 State Math Exam	29	30	



May 2022

Mon	Tue	Wed	Thu	Fri	Sat	Sun
						1
2 Eid al-Fitr – No School	3	4	5	6	7	8 Mother's Day
9	10	11	12	13	14	15
16	17	18	19	20	21	22
23	24	25	26	27	28	29
30 Memorial's Day - No School	31					



June 2022

Mon	Tue	Wed	Thu	Fri	Sat	Sun
		1	2	3	4	5
6	7	8	9 Staff Development Day - No School	10	11	12
13	14	15 Regents Administration	16 Regents Administration	17 Regents Administration	18	19 Father's Day
20 Juneteenth – No School	21 Regents Administration	22 Regents Administration	23 4th Marking Period ends	24 Regents Administration	25	26
27 Report Cards Last Day of School	28	29	30			



July 2022

Mon	Tue	Wed	Thu	Fri	Sat	Sun
				1	2	3
4 Independence Day	5	6	7	8	9	10
11	12	13	14	15	16	17
18	19	20	21	22	23	24
25	26	27	28	29	30	31



August 2022

Mon	Tue	Wed	Thu	Fri	Sat	Sun
1	2	3	4	5	6	7
8	9	10	11	12	13	14
15	16	17	18	19	20	21
22	23	24	25	26	27	28
29	30	31				



September 2021

Mon	Tue	Wed	Thu	Fri	Sat	Sun
			1	2	3	4
5 Labor Day	6	7	8	9	10	11
12	13	14	15	16	17	18
19	20	21	22	23	24	25
26	27	28	29	30		